1 Moving together – Benefits of a 12-week online dance training intervention on static and 2 dynamic postural stability and gait speed in older adults – a pre-post study 3 Rasmus Kopp Hansen<sup>1</sup>, Elizabeth Jochum<sup>2</sup>, Ditte Egholm<sup>2</sup>, Morten Villumsen<sup>3,4,5</sup>, Rogerio Pessoto 4 Hirata<sup>1</sup> 5 6 <sup>1</sup>ExerciseTech, Department of Health Science and Technology, Aalborg University, Aalborg, 7 Denmark. <sup>2</sup>Department of Communication and Psychology, Aalborg University, Aalborg, Denmark. 8 <sup>3</sup>Center for Orthopaedic Rehabilitation, Marselisborg Rehabilitation Center, Aarhus Municipality, 9 Aarhus, Denmark. <sup>4</sup>Center for Fall Prevention, Marselisborg Rehabilitation Center, Aarhus 10 Municipality, Aarhus, Denmark. <sup>5</sup>Pain and Motor System Plasticity, Department of Health Science 11 and Technology, Aalborg University, Aalborg, Denmark. 12 Running title: Online dance training and postural and gait stability in older adults Total number of words in the paper (excl. tables and figures): 3595 13 14 **Total number of references: 42** 

15 **Corresponding Author:** 

- 16 Rasmus Kopp Hansen, Ph.D.
- 17 Department of Health Science and Technology,
- 18 Aalborg University
- 19 Selma Lagerløfs Vej 249, DK-9260 Gistrup, Denmark
- 20 Telephone: +45 20892317
- 21 E-mail: rkopp@hst.aau.dk

22

NOTE: This preprint reports new research that has not been certified by peer review and should not be used to guide clinical practice.

# **Abstract (297/300)**

23

- 24 **Background** Physical inactivity negatively affects gait performance and postural stability in older
- 25 adults, which results in a higher risk of fall accidents. Previous research has shown that in-person
- dance training improves various aspects of balance and lower extremity function, however, the
- 27 potential benefits of dance training delivered online on variables used for fall risk stratification in
- older adults have yet to be studied. We aimed to explore the benefits of a 12-week online dance
- training intervention on static and dynamic postural stability and gait speed in older adults.
- 30 Methods Forty-five older adults were included. The 12-week dance training intervention consisted
- of two weekly 60-min classes in improvisation and salsa delivered online through Zoom video calls.
- 32 Static and dynamic postural stability was assessed using the center of pressure (CoP) area and
- velocity (force platform), and the Mini Balance Evaluation Systems Test (Mini-BESTest),
- 34 respectively. 10-m gait speed was measured using photo gates. Before and after comparisons were
- 35 performed using paired sample t-tests.
- 36 **Results** Thirty-two older adults completed the study. There were no significant changes for static
- postural stability assessed by CoP area or velocity ( $P \ge 0.218$ ). The Mini-BESTest total score was
- significantly improved at post-intervention (23.88  $\pm$  3.01) compared to baseline (22.56  $\pm$  1.41, P =
- 39 0.007). 10-m gait speed was significantly faster at post-intervention (1.68  $\pm$  0.25 m/s) compared to
- 40 baseline  $(1.57 \pm 0.22 \text{ m/s}, P < 0.001)$ .
- 41 **Discussion** These results indicate that online dance training has limited effect on static postural
- 42 stability but may be beneficial for gait speed and in particular dynamic postural control among older
- adults. While the absolute increase in gait speed observed in the present study suggests limited
- 44 clinical relevance, the improvement in Mini-BESTest score was above the minimal clinically
- 45 important difference, which suggests a clinically relevant enhancement of dynamic postural control.
- 46 Keywords

48

47 Online dance training; physical activity; postural stability; gait speed; older adults.

# Introduction

49

50

51 52

53

54

55

56

57

58

59

60

61 62

63

64

65 66

67

68

69

70

71

72

73

74

75

76

77

78

79

80

81

82

83 84

85

86

87

88

89

90

91

92

93

94

Physical inactivity negatively affects gait performance and postural stability in older adults, which results in a higher risk of fall accidents. Medical costs related to falls in older adults were estimated to be approximately \$50 billion per year in the USA alone (1). This is a concerning public health problem, as around 30% of the older adult population is expected to experience an accidental fall within a one-year time period (2). Common outcomes from fall accidents in older adults are: head injuries (3), fear of falling (4), loss of physical independence (5), increased healthcare utilization (6), and mortality (7), among others.

Physical training has been shown to improve risk factors and prevent fall accidents among older adults by focusing on improving gait and balance stability deficits (8). In the current world guidelines for fall prevention, dynamic gait evaluations are used for stratification of older adults in relation to fall risk (9). The Mini Balance Evaluation Systems Test (Mini-BESTest) has been extensively used in clinical settings to evaluate anticipatory and reactive postural responses and gait dynamics (10) due to its high construct validity and ability to discriminate between groups with respect to fall risk in older adults (11). Furthermore, low gait speed has previously been correlated with increased risk for accidental fall in community-dwelling older adults (12), a risk that is specifically amplified when gait speed is lower than 1 m/s (13). Jointly, these studies indicate the importance of physically active aging in preventing fall accidents.

According to systematic reviews, dance training is a valuable health promotion intervention for supporting healthy aging and addressing risk factors with declining health (14), and for mitigating fall risk (15). Specifically, dancing is an enjoyable physical activity that can be tailored to different cultural and aging backgrounds, and the physical needs of older adults; can improve physical health outcomes; and has the potential to enhance emotional, psychological, and social well-being. While Meron et al. (16) reported that folk or ballroom dancing did not prevent falls or associated physical and cognitive fall-related risk factors, other studies using in-person dance training have reported improved medial-lateral balance (17), reduced dependency of visual input for balance maintenance (18), reduced attention demands during postural tasks (17), and improved lower extremity function in older adults after as little as one weekly dance class for 12 weeks (19). In addition, a feasibility study (20) recently demonstrated beneficial impact of an 8week contemporary dance training program on the modification of both physical and psychological risk factors for falling in community-dwelling older adults. Taken together, although accumulating evidence supports the benefits of in-person dance training on healthy aging, including the risk of falls, virtually no studies have explored the potential benefits of dance training delivered digitally (online) (21). Such online-based dance training may be particularly relevant in times of restricted access to physical activity, such as during the recent COVID-19 pandemic. Moreover, while homebased and digital training have previously proven to be effective for combating physical inactivity among this population (22), less is known about whether this type of training may improve variables used for fall risk stratification in older adults, such as gait speed and postural stability.

Therefore, the aim of the study was to explore the benefits of a 12-week online dance training intervention the *Moving Together* (MT) program, on static and dynamic postural stability and gait speed. Static postural stability is here defined as the ability to hold an upright position as still as possible over a stable base of support, while dynamic postural stability is the ability to maintain balance, i.e., keeping the body's center of mass vertical projection within the base of support, when changes in the base of support occur (23). Throughout the evaluation of the intervention's impact on these specific physical aspects, the study also seeks to contribute valuable insights into the literature on the potential benefits of online dance training in the functional

- 95 performance of older adults. The hypothesis was that static postural stability, dynamic postural
- 96 stability, and gait speed would improve after 12 weeks of the online MT intervention.

#### **Materials and Methods** 97

#### 98 **Participants**

100

101

104

105

106

107

108

99 Forty-five older adults were included in this uncontrolled pre-post study (44 females;  $74 \pm 5.3$  years;

 $69.7 \pm 13.0$  kg;  $1.62 \pm 0.58$  m). The participants were recruited through advertisements posted at

activity centers for older adults in Municipality, through information meetings, by

advertisement in the press, and through flyers handled out in public spaces. To ensure inclusivity, 102

only two inclusion criteria were used: I) being 65 yrs or older, and II) being able to speak and 103

. Due to the wide inclusion criteria, there was a broad age range for participants

(65 to 87 yrs) as well as physical capacity of the participants. However, all were able to stand and

walk independently. The study was approved by the Committee on Health

Research Ethics (N-20220045) and conducted in accordance with the Declaration of Helsinki.

# **Dance training intervention**

- The study builds upon a previous randomized controlled trial from our group (24) demonstrating that 109
- 110 regular fitness circuit training and a combination of in-person and online dance training significantly
- 111 reduced the number of fall accidents in older adults (25). In this separate study, we sought to extend
- this work by focusing on implementation of online dance training in practice (in the municipality). 112
- 113 Specifically, the MT consisted of two weekly dance classes lasting 60 min each, consisting of
- 114 improvisation (contemporary dance) (Day 1) and salsa (Day 2) performed for 12 weeks. The 115 movement language of Laban's choreological practice (26) was used to inspire and create variations
- 116 of movement during the contemporary dance classes, and the classes progressed in intensity. Each
- 117 class started and concluded with a focus on breathing exercises. The salsa classes were built upon
- 118 techniques from Cuban salsa; participants had a progressive introduction to the technique and the
- 119 expressive aesthetics of the dance style. Over time, the class included dancing with faster pace. The
- 120 classes were delivered by experienced professional dance instructors online through video calls using
- 121 the Zoom meeting application (Zoom Video Communications, Inc., San Jose, CA, USA). For
- 122 flexibility purposes, subjects could choose to attend the online classes either from home, or at one of
- four activity centers in the municipality. Each online class was recorded and uploaded to a designated 123
- YouTube channel connected to the project after each class. The YouTube channel resource was made 124
- 125 available for all participants and the public, where participants could review and replay the classes if
- 126 they were unable to attend on the day. Participants were instructed to dance at least once per week
- 127 but were encouraged to attend twice weekly. To promote engagement and social connection between
- the participants, a 60-min in-person salsa dance class was conducted once every month with physical 128
- 129 presence by both the instructor and the participants (up to three sessions in total per subject).

#### 130 Measurements

- All measurements were performed immediately prior to (baseline) and following 12 weeks of dance 131
- training and were carried out at local activity centers in Municipality. The same experienced 132
- investigator was present at all tests and either performed the testing or provided supervised assistance 133
- 134 to two student helpers.
- 135 Static Postural Stability

- 136 Static postural stability during a quiet standing task was assessed for 30 seconds both with and without
- a dual-task. A high-resolution three dimensional, four-channel, force platform (PLUX Wireless
- Biosignals S.A., Lisboa, Portugal) sampled at 1000Hz was placed 1.5 m from a wall. A circle (d = 5
- cm) was placed on the wall at approximately eye height straight out of the participants. At baseline,
- participants were instructed to stand on the force platform in a self-determined, comfortable position
- with the distance between the feet measured with a non-elastic measuring tape. The distance between
- the feet was then replicated at the post-test. Three single- and three dual-task recordings were
- performed, and participants were instructed not to move during the 30-s recording period.
- Measurements were calibrated prior to each participant, by recording a 10-s period with zero load on
- the force platform. The center of pressure (CoP) data from the force platform was extracted from the
- horizontal forces and filtered digitally with a low-pass filter and a 20Hz cut-off frequency. The static
- postural stability was then quantified from the CoP data via the 95% prediction ellipse CoP area and
- resultant mean CoP velocity (27). A mathematic task was used as supra-postural task during the dualtask conditions, when participants were instructed to count backwards of 'minus 7', starting from a
- random number between 0 and 500 (e.g., 40, 33, 26 etc.). The starting number for the three dual-tasks
- remained constant between visits. The mean of the three single-tasks and the three dual-tasks for both
- variables were used for analyses.
- 153 10-m gait speed
- Gait speed was determined using photo gates (Brower Timing Systems, Draper, UT, USA) placed in
- a corridor 10 meters apart. Participants were instructed to walk as fast as possible without running
- 156 ("Please walk as quickly as you can without running to the end of the corridor"). Participants started
- walking two meters before the start line so that gait speed did not include the acceleration time, with
- an additional 2-m walk-out after the participants crossed the finish line. A total of six walks were
- performed (6 x 10 meters), with a self-determined break in between walks. For the last three 10-m
- walks, participants were instructed to perform the same mathematical dual-task as for the assessment
- of postural control, yet with other starting numbers. For these dual-tasks, participants were instructed
- to walk as fast as possible without running, while counting as correctly as possible. The mean of the
- three single-tasks and the three dual-tasks, respectively, were used for analyses. For comparison with
- previous studies, the time to complete the 10-m walk was converted to speed (m/s).
- 165 Dynamic postural stability (Mini-BESTest)
- Dynamic postural stability was determined using The Mini-BESTest (10). The Mini-BESTest
- 167 consists of 14 items related to domains of anticipatory transitions; reactive postural control; sensory
- orientation; and dynamic balance during gait. The procedures for administration and scoring of the
- Mini-BESTest were standardized as described in (28). For each item, a score from 0 (severe) to 2
- 170 (normal) was provided. Individual item scores were then summated and reported as the Mini-
- 171 BESTest total score (out of the maximum attainable 28 points) (28).

#### 172 Statistics

- 173 Statistical analyses were performed using SPSS software (version 27; IBM, Armonk, New York)
- with data reported as mean  $\pm$  SD. Statistical significance was set *a priori* at P < 0.05. Before and
- after comparisons on outcomes were performed using student paired t tests (two-tailed), with
- Bonferonni adjustment for multiple comparisons (n = 2; gait speed with and without dual-task) by
- dividing 0.05 with the number of comparisons such that significance was accepted at P < 0.025 for
- these two outcomes. Pearson product-moment correlations (or Spearman's rank-order correlation
- for non-normally distributed change scores) were calculated between age and change scores ( $\Delta =$
- post-intervention baseline) for outcomes to explore potential associations between age and

- responses to the intervention. We also calculated standardized effect sizes (Cohen d) to determine
- the magnitude of change from baseline to post-intervention, with the following thresholds used for
- interpretation: small (>0.2), moderate (>0.5), and large (>0.8).

#### Results

184

- Of the 45 participants included at baseline, 13 dropped out, so that n = 32 in total were included for
- analyses. All 32 participants were included in analyses irrespective of where and how they attended.
- Reasons for dropout included non-study related health issues (n = 5), lack of motivation (n = 4),
- 188 COVID-19 infection (n = 1), finding it too physically demanding to complete the dance sessions (n = 1)
- 189 = 2), and finding it uncomfortable being the only male (n = 1).
- 190 Static Postural Stability
- 191 Results for static postural stability are shown in Table 1. Due to corrupted data for three
- participants, analyses are based on n = 29. There were no significant changes from baseline to post-
- intervention for either single- or dual-task CoP area or velocity ( $P \ge 0.218$ ). Due to non-normality
- of change scores, Spearman's rank order correlations were run to assess relationships between age
- and  $\Delta$  in single and dual-task CoP area and velocity. There were statistically significant correlations
- between age and  $\Delta$  in CoP area during single ( $r_s = 0.386$ , P = 0.038) and dual-task ( $r_s = 0.425$ , P = 0.038)
- 197 0.022), suggesting that older age was associated with a greater increase in CoP area over the 12
- weeks. Similarly, there was a statistically significant correlation between age and  $\Delta$  in dual-task
- CoP velocity ( $r_s = 0.425$ , P = 0.021), with no correlation between age and  $\Delta$  in single-task CoP
- velocity ( $r_s = 0.191$ , P = 0.321). The mathematical performance during the dual-task is presented in
- Table 2. There were no significant changes in the mathematical performance during the dual-task,
- 202 either when expressed as the total number of counts, or as the relative or absolute number of correct
- counting's ( $P \ge 0.28$ ).
- 204 *10-m gait speed*
- One participant was unable to complete the walking test at post-intervention, so for 10-m gait speed
- analyses is based on n = 31. 10-m gait speed was significantly faster after the 12 weeks of dance
- training  $(1.68 \pm 0.25 \text{ m/s})$  compared to baseline  $(1.57 \pm 0.22 \text{ m/s}, P < 0.001, d = 0.737, Figure 1A).$
- 208 After Bonferroni adjustment, there was no significant change in 10-m gait speed with dual-task
- from baseline (1.41  $\pm$  0.21 m/s) to post-intervention (1.48  $\pm$  0.25 m/s, P = 0.045, d = 0.376, Figure
- 210 1B). There were no significant correlations between age and  $\Delta$  in 10-m gait speed (r = -0.072, P =
- 211 0.699) or age and  $\Delta$  in 10-m gait speed with dual-task (r = -0.99, P = 0.595). The mathematical
- 212 performance during the dual-task is presented in Table 3.
- 213 Dynamic Postural Stability
- 214 Dynamic postural stability evaluated by the Mini-BESTest total score was significantly improved at
- 215 post-intervention (23.88  $\pm$  3.01) compared to baseline (22.56  $\pm$  1.41, P = 0.007, d = 0.52, Figure
- 216 1C). There was no significant correlation between age and  $\Delta$  in Mini-BESTest total score (r =
- 217 0.085, P = 0.642).

### Discussion

- When comparing the results after 12 weeks of the MT with baseline values, our initial hypotheses
- were only partially confirmed: I) it is not clear that static postural stability improved after the online
- dancing intervention, as both the CoP area and velocity variables were not significantly different
- between before and after intervention, II) gait speed was only faster during the conditions without

- 223 dual-task, however III) dynamic postural control, determined via the Mini-BESTest, was enhanced
- 224 following the intervention.
- 225 Static Postural Stability
- 226 Assuming that static postural stability during a quiet standing task is achieved via controlling the
- 227 body posture as if it behaves as an inverted pendulum swinging around the ankle joints (29), the
- 228 optimal neuromuscular strategy to mitigate the effect of possible external perturbation is to increase
- 229 the stiffness around the ankles by co-contracting the antagonistic and agonistic muscles around this
- 230 joint (30). This strategy usually results in smaller and quicker displacements of the body after a
- 231 perturbation, which, in laboratory settings, are usually represented by smaller areas and increased
- 232 velocities of the CoP (31). Adding a supra-postural task, older adults would exhibit a decreased (I)
- 233 static postural stability (32), or (II) performance of the supra-postural task when the postural task is
- 234 highly demanding (33). In older adults, the capacity to carry out concurrent postural tasks is
- 235 paramount for maintaining balance in daily life activities, since its deficit may increase the risk for
- 236 accidental falls in this population (34). This capacity may also involve the prioritization of one of
- 237 the tasks over the other, which in postural control studies is often referred to as the "postural first"
- 238 principle, when the focus on maintaining the static posture stability overcomes the performance of
- 239 the supra-postural task (33). Regardless of the addition or not of a supra-postural task, the present
- 240 results did not show any clear change in CoP area or velocity nor in the performance of the dual-
- 241 task intervention before/after. This could indicate: (I) a plateau effect, where the older adults that
- 242 participated in this study already presented good static postural stability prior to the intervention,
- 243 (II) a sensitivity problem, where the force platform measurement used here where not able to detect
- 244 the possible variations due to training, or (iii) ineffective intervention for static postural stability
- 245 since the dance training focused primarily on dynamic movements which relate to dynamic postural
- 246 stability. As exploratory analyses, we also computed correlations between age and changes in
- 247 postural control and gait speed to explore whether changes in these outcomes would be dependent
- 248 on age. For these analyses, we found significant correlations between age and  $\Delta$  in CoP velocity
- 249 (single-task only) and for age and  $\Delta$  in CoP area and velocity (both single and dual-task), thus
- 250 largely confirming previous research demonstrating greater CoP parameters at older age during
- 251 single- (35) and dual-task (36) platform assessments.
- 252 Dynamic Postural Stability
- The ability to control the body position in space so its center of mass is within the base of support 253
- 254 when the body suffers perturbation (dynamic balance) relies upon the available sensory information
- 255 (usually vision, proprioceptive, and vestibular) to generate accurate motor responses to counter-
- 256 react such perturbation and realign the vertical projection of the bodies' center of mass within the
- 257 new base of support. Such a scenario is often encountered when performing daily life activities such
- as walking, running, dancing, carrying objects, using transportation, doing house chores, etc. The 258
- 259 level of performance of such activities is usually associated with accidental falls in older adults,
- 260 where lower independence in performing these activities is associated with a higher risk of fall
- 261 accidents in older adults (37). After 12 weeks of the online dance training intervention, the Mini-
- 262 BESTest score was significantly greater compared to baseline values, with a moderate effect size.
- 263 These results indicate that the MT intervention was beneficial for improving the older adults'
- 264 dynamic postural stability. It is noteworthy that the baseline values for Mini-BESTest (average of
- 265 22.5) were below the cutoff value of 23 points for the average age (74 years) reported in the
- 266 literature (38), which indicates that on average, participants were in a higher risk for fall accidents
- 267 when enrolled in the study compared to their peers. After the intervention, the average score for this
- 268 test increased to approximately 24 (with an average increase of 1.5 points), which is not only above

- the cutoff values for fall risk in that age group, but also similar in size to the minimal clinically
- 270 important difference (1-2 points on the Mini-BESTest scale) when evaluating special groups such
- as individuals after total knee replacement (39). However, it is important to highlight that the
- 272 number of fall accidents where not monitored in this study, so the real effect on fall accidents from
- this intervention is yet to be investigated.
- 274 Gait Speed
- Gait is also an effective way to quantify dynamic postural stability in older adults (40). In fact,
- increasing gait speed after training has been correlated with lower fall risks in older adults. In
- average, the gait speed increased 0.1 m/s after the present intervention, which even though
- representing a moderate change (d = 0.737) might not be clinically relevant. The lack of relevance
- of this result might be related to a ceiling effect. The maximum gait speed in older populations is
- expected to range from 1.7 m/s (females) to 2.1 m/s (males) (41), while the average gait speed
- during the baseline test was 1.5 m/s (all females). It is noteworthy that according to the latest
- recommendations (9), gait speed should be used for fall risk stratification among older adults.
- Indeed, gait speeds below 1 m/s are related to a higher risk of accidental falls in older adults (12),
- indicating that for our participants, gait speed would not be an efficient measure for fall risk
- stratification. Nevertheless, after the online dance intervention, our participants reached values close
- to the maximum (1.6 m/s), indicating that the intervention may have provided enough stimuli for
- 287 motor improvement even though the participants already exhibited high performance values at
- baseline. Further studies should investigate whether an online training approach is also effective for
- less capable participants.
- 290 Methodological considerations
- Despite the high degree of external validity in this study as the intervention was implemented in
- 292 practice, in a municipal setting, the study is limited, however, by not including a control group for
- 293 comparison. Thus, the results from the current study should be interpreted with some caution.
- Another consideration is that our results might not be generalizable to older males, as only one man
- was included in the study, and he dropped out due to not feeling comfortable with being
- outnumbered. Such overwhelming female bias is consistent with the existing literature (14,42) and
- should be addressed in future studies. Finally, this study is limited by the lack of control of
- 298 participant attendance. Due to our focus on inclusivity and implementation, participants were
- allowed to play and replay the recorded dance classes from YouTube on their own, and hence we
- were unable to accurately record attendance. This may have resulted in some participants attending
- only once weekly, while others may have attended more than twice weekly. While we acknowledge
- this limitation, it may approximate the more real-life context of our study.

### Conclusion

303

309 310

- In summary, while the MT online dance training intervention had a limited impact on static postural
- stability and gait speed, our data indicate important benefits of the intervention for dynamic postural
- 306 control among older adults. Further research, including studies with stricter control of study
- variables, is needed to investigate the efficacy of online dance training on the number of fall
- accidents and to explore its effectiveness with different participant groups.

### Acknowledgments

- 311 The authors would like to thank and and
- help with data collection; for maintenance of the YouTube channel; The

313

314

315

316

317

318

319

320 321

322

323

324

325

326

327

328


329

Association of Integrated Dance in for their input to the dance classes; and all the participants for their involvement in the study. **Declarations of interest** None **Funding** This work was supported by PrygFonden (grant number: ID: 153597). The funding sources had no role in study design, collection, analysis, and interpretation of data, writing the report, or in the decision to submit the article for publication. Figure legends Figure 1. Mean gait speed and dynamic postural stability at baseline (Pre, black bars) and following 12 weeks of dance training (Post, grey bars). (A) 10-m gait speed. (B) 10-m gait speed with a mathematical dual-task. (C) Mini-BESTest Total Score, Mini-BESTest Total Score was calculated as the sum of the 14 test items. Note that for gait speed, n = 31. Error bars represent SD. Significant difference between baseline and post-intervention at \*\*P <0.01 and \*\*\*P <0.001.

# References

- 1. Florence CS, Bergen G, Atherly A, Burns E, Stevens J, Drake C. The Medical Costs of Fatal
- Falls and Fall Injuries among Older Adults. J Am Geriatr Soc Am Geriatr Soc (2018)
- 333 66:693–698. doi: 10.1111/jgs.15304.The
- 334 2. Bergen G, Stevens MR, Burns ER. Falls and Fall Injuries Among Adults Ages over 65
- Years. Morbidity and Mortality Weekly Report (2016) 65:993–998.
- 336 3. Beedham W, Peck G, Richardson SE, Tsang K, Fertleman M, Shipway DJH. Head injury in
- the elderly an overview for the physician. Clinical Medicine, Journal of the Royal College
- 338 of Physicians of London (2019) 19:177–184. doi: 10.7861/CLINMEDICINE.19-2-177
- 339 4. Minhui Liu, Tianxue Hou, Yuxiao Li, Xiaocao Sun, Sarah L. Szanton LC and PMD. Fear of
- Falling is More Important Than Previous Falls in Terms of Limiting Activities : A
- Longitudinal Study. *BMC Geriatr* (2021)1–17.
- 342 5. Magaziner J, Fredman L, Hawkes W, Hebel JR, Zimmerman S, Orwig DL, Wehren L.
- Changes in functional status attributable to hip fracture: A comparison of hip fracture
- patients to community-dwelling aged. Am J Epidemiol (2003) 157:1023–1031. doi:
- 345 10.1093/aje/kwg081
- 346 6. Choi NG, Choi BY, Dinitto DM, Marti CN, Kunik ME. Fall-related emergency department
- visits and hospitalizations among community-dwelling older adults: Examination of health
- problems and injury characteristics. *BMC Geriatr* (2019) 19:1–10. doi: 10.1186/s12877-019-
- 349 1329-2
- 350 7. Hartholt K, Lee R, Burns E, EF van B. Mortality From Falls AmongUSAdults Aged 75
- 351 Years or Older, 2000-2016. *JAMA* (2019) 321:2131–2133. doi: 10.1016/j.jsr.2015.11.002
- 352 8. Thomas E, Battaglia G, Patti A, Brusa J, Leonardi V, Palma A, Bellafiore M. Physical
- activity programs for balance and fall prevention in elderly. *Medicine (United States)* (2019)
- 354 98:1–9. doi: 10.1097/MD.000000000016218
- 9. Montero-odasso M, Velde N Van Der, Martin FC, Petrovic M, Tan MP, Ryg J, Aguilar-
- navarro S, Alexander NB, Becker C, Lamb SE, et al. World guidelines for falls prevention
- and management for older adults: a global initiative. *Age Ageing* (2022) 51:1–36.
- 358 10. Franchignoni F, Horak F, Godi M, Nardone A, Giordano A. Using psychometric techniques
- to improve the balance evaluation systems test: The mini-bestest. J Rehabil Med (2010)
- 360 42:323–331. doi: 10.2340/16501977-0537
- 361 11. O'Hoski S, Sibley KM, Brooks D, Beauchamp MK. Construct validity of the BESTest, mini-
- BESTest and briefBESTest in adults aged 50 years and older. Gait Posture (2015) 42:301–
- 363 305. doi: 10.1016/j.gaitpost.2015.06.006
- 364 12. Kyrdalen IL, Thingstad P, Sandvik L, Ormstad H. Associations between gait speed and well-
- known fall risk factors among community-dwelling older adults. *Physiotherapy Research*
- 366 International (2019) 24:e1743. doi: 10.1002/pri.1743

- Middleton A, Fritz SL, Lusardi M. Walking speed: The functional vital sign. J Aging Phys 367 13. 368 Act (2015) 23:314–322. doi: 10.1123/japa.2013-0236
- Hwang PW-N, Braun KL. The Effectiveness of Dance Interventions to Improve Older 369 14. 370 Adults' Health: A Systematic Literature Review. Altern Ther Health Med (2015) 21:64–70.
- 371 Fernández-Argüelles EL, Rodríguez-Mansilla J, Antunez LE, Garrido-Ardila EM, Muñoz 15. 372 RP. Effects of dancing on the risk of falling related factors of healthy older adults: A 373 systematic review. Arch Gerontol Geriatr (2015) 60:1–8. doi: 10.1016/j.archger.2014.10.003
- 374 Merom D, Mathieu E, Cerin E, Morton RL, Simpson JM, Rissel C, Anstey KJ, Sherrington 16. 375 C, Lord SR, Cumming RG. Social Dancing and Incidence of Falls in Older Adults: A Cluster 376 Randomised Controlled Trial. PLoS Med (2016) 13:1–19. doi: 377 10.1371/journal.pmed.1002112
- 378 17. Sirois-Leclerc G, Remaud A, Bilodeau M. Dynamic postural control and associated 379 attentional demands in contemporary dancers versus non-dancers. PLoS One (2017) 380 12:e0173795. doi: 10.1371/journal.pone.0173795
- Golomer E, Dupui P, Monod H. The effects of maturation on self-induced dynamic body 381 18. sway frequencies of girls performing acrobatics or classical dance. Eur J Appl Physiol (1997) 382 76:140-144. doi: 10.1007/s004210050226 383
- 384 19. Keogh JWL, Kilding A, Pidgeon P, Ashley L, Gillis D. Effects of different weekly frequencies of dance on older adults 'functional performance and physical activity patterns. 385 Eur J Sports Exerc Sci (2012) 1:14-23. 386
- 387 20. Britten L, Addington C, Astill S. Dancing in time: Feasibility and acceptability of a 388 contemporary dance programme to modify risk factors for falling in community dwelling 389 older adults. BMC Geriatr (2017) 17: doi: 10.1186/s12877-017-0476-6
- 390 21. Coelho C, Menon S. Online Dance Training in a Social Distancing Environment: Examining 391 Preferences of Latin and Ballroom Dancers. Dance Education in Practice (2020) 6:23-29. 392 doi: 10.1080/23734833.2020.1831856
- 393 22. Chaabene H, Prieske O, Herz M, Moran J, Höhne J, Kliegl R, Ramirez-Campillo R, Behm 394 DG, Hortobágyi T, Granacher U. Home-based exercise programmes improve physical fitness 395 of healthy older adults: A PRISMA-compliant systematic review and meta-analysis with relevance for COVID-19. Ageing Res Rev (2021) 67:101265. doi: 10.1016/j.arr.2021.101265 396
- 397 23. Winter DA, Patla AE, Frank JS. Assessment of balance control in humans. Med Prog 398 Technol (1990) 16:31-51.



- 405 26. Newlove J, Dalby J. Laban for All. New York: Routledge (2004). 256 p.
- 406 27. Duarte M. Comments on "ellipse area calculations and their applicability in posturography"
- 407 (schubert and kirchner, vol.39, pages 518-522, 2014). *Gait Posture* (2015) 41:44–45. doi:
- 408 10.1016/j.gaitpost.2014.08.008
- 409 28. King L, Horak F. On the Mini-BESTest: Scoring and the Reporting of Total Scores. *Phys*
- 410 Ther (2013) 93:571–575. doi: 10.2959/logo.2002.13.2.109
- 411 29. Caron O, Faure B, Brenière Y. Estimating the centre of gravity of the body on the basis of
- 412 the centre of pressure in standing posture. J Biomech (1997) 30:1169–1171. doi:
- 413 10.1016/S0021-9290(97)00094-8
- 414 30. Fitzpatrick RC, Gorman RB, Burke D, Gandevia SC. Postural proprioceptive reflexes in
- standing human subjects: bandwidth of response and transmission characteristics. *J Physiol*
- 416 (1992) 458:69–83. doi: 10.1113/jphysiol.1992.sp019406
- 417 31. Winter DA, Patla AE, Prince F, Ishac M, Gielo-perczak K. Stiffness control of balance in
- 418 quiet standing. J Neurophysiol (1998) 80:1211–1221. doi: 10.1152/jn.1998.80.3.1211
- 419 32. Petrigna L, Gentile A, Mani D, Pajaujiene S, Zanotto T, Thomas E, Paoli A, Palma A,
- 420 Bianco A. Dual-Task Conditions on Static Postural Control in Older Adults: A Systematic
- 421 Review and Meta-Analysis. J Aging Phys Act (2020) 29:162–177.
- 422 33. Lion A, Spada RS, Bosser G, Gauchard GC, Anello G, Bosco P, Calabrese S, Iero A, Stella
- G, Elia M, et al. "Postural First" Principle When Balance Is Challenged in Elderly People.
- 424 International Journal of Neuroscience (2014) 124:558–566. doi:
- 425 10.3109/00207454.2013.864288
- 426 34. Nachreiner NM, Findorff MJ, Wyman JF, McCarthy TC. Circumstances and consequences
- of falls in community-dwelling older women. J Womens Health (2007) 16:1437–1446. doi:
- 428 10.1089/jwh.2006.0245
- 429 35. Liang HW, Chi SY, Tai TL, Li YH, Hwang YH. Impact of age on the postural stability
- measured by a virtual reality tracker-based posturography and a pressure platform system.
- 431 *BMC Geriatr* (2022) 22: doi: 10.1186/s12877-022-03195-0
- 432 36. Condron JE, Hill KD. Reliability and validity of a dual-task force platform assessment of
- balance performance: Effect of age, balance impairment, and cognitive task. J Am Geriatr
- 434 *Soc* (2002) 50:157–162. doi: 10.1046/j.1532-5415.2002.50022.x
- 435 37. Çinarli T, Koç Z. Fear and Risk of Falling, Activities of Daily Living, and Quality of Life:
- 436 Assessment When Older Adults Receive Emergency Department Care. *Nurs Res* (2017)
- 437 66:330–335. doi: 10.1097/NNR.0000000000000227
- 438 38. Magnani PE, Genovez MB, Porto JM, Zanellato NFG, Alvarenga IC, Freire RC, De Abreu
- DCC. Use of the BESTest and the Mini-BESTest for fall risk prediction in community-
- dwelling older adults between 60 and 102 years of age. Journal of Geriatric Physical
- 441 Therapy (2020) 43:179–184. doi: 10.1519/JPT.00000000000000236

442 39. Chan ACM, Pang MYC, Ouyang H, Jehu DAM. Minimal Clinically Important Difference of 443 Four Commonly Used Balance Assessment Tools in Individuals after Total Knee 444 Arthroplasty: A Prospective Cohort Study. PM and R (2020) 12:238–245. doi: 10.1002/pmrj.12226 445 446 40. Winter DA. Human balance and posture control during standing and walking. *Gait* (1995) 447 3:193-214. Bohannon RW. Comfortable and maximum walking speed of adults aged 20-79 years: 448 41. 449 Reference values and determinants. Age Ageing (1997) 26:15–19. doi: 10.1093/ageing/26.1.15 450 Mattle M, Chocano-Bedoya PO, Fischbacher M, Meyer U, Abderhalden LA, Lang W, 451 42. 452 Mansky R, Kressig RW, Steurer J, Orav EJ, et al. Association of Dance-Based Mind-Motor Activities with Falls and Physical Function among Healthy Older Adults: A Systematic 453 Review and Meta-analysis. JAMA Netw Open (2020) 3:1–19. doi: 454 10.1001/jamanetworkopen.2020.17688 455 456

Table 1. Static postural stability assessed via area and velocity of center of pressure (CoP) during 30s of quiet standing with and without a dual mathematical load at baseline and after 12 weeks of online dance training (n = 29\*)

	Baseline	Post-intervention	P-value	Effect size (d)
CoP Area (cm²)				
Single task	$2.50 \pm 2.43$	$2.08 \pm 1.33$	0.351	0.176
Dual task	$3.83 \pm 3.26$	$3.47 \pm 3.43$	0.430	0.149
CoP Velocity (cm/s)				
Single task	$1.29 \pm 0.42$	$1.28\pm0.50$	0.889	0.026
Dual task	$1.70 \pm 0.69$	$1.90 \pm 1.06$	0.218	0.234

<sup>\*</sup> Due to corrupted data for three participants, n = 29.

458 459

460

461

462

463

464

465

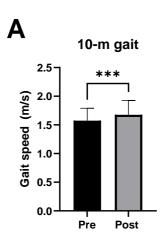
466

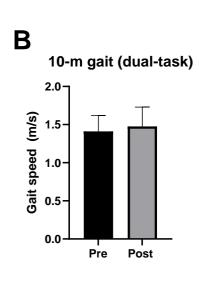
Table 2. Performance during the dual-tasks consisting of respectively 30s of quiet standing and 10-m gait with a dual mathematical load (counting backwards of minus 7) at baseline and after 12 weeks of online dance training

	Baseline	Post-intervention	P-value	Effect size (d)
Mathematical				
performance, quiet				
standing (n=29a)				
Total # counted (n)	$8.63 \pm 3.76$	$9.05 \pm 3.10$	0.28	0.20
Correctly # counted (n)	$7.63 \pm 3.40$	$8.05 \pm 3.00$	0.307	0.22
Correctly # counted (%)	88 ± 10	89 ± 11	0.796	0.05
Mathematical				
performance, 10-m gait				
$(n=30^b)$				
Total # counted (n)	$2.46 \pm 0.92$	$2.72 \pm 0.94$	0.062	0.36
Correctly # counted (n)	$2.14 \pm 0.87$	$2.36 \pm 0.99$	0.146	0.27
Correctly # counted (%)	$85 \pm 20$	$85 \pm 18$	0.978	0.01

<sup>&</sup>lt;sup>a</sup> Due to corrupted data for three participants, n = 29.

<sup>&</sup>lt;sup>b</sup> Due to knee injury at post-test (n=1) and missing registration of counts (n=1), n = 30.







# Dynamic postural stability

