Supplementary Figures



Figure S1: Examples of actual messages used in the survey experiment.

Reasons cited by respondents who remained hesitant to vaccinate according to proportion, % (n = 2,085)

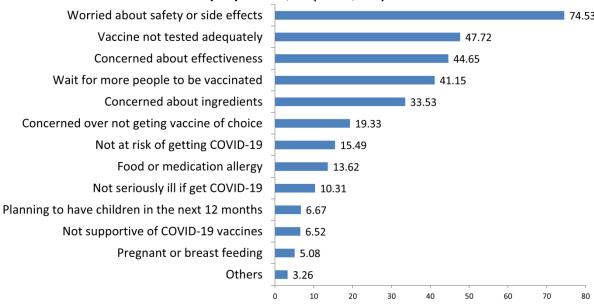


Figure S2: Tabulation of reasons for remaining hesitant to vaccinate according to proportion of participants who remained hesitant after message exposure.

Reasons cited by respondents who remained hesitant to recommend healthy adults according to proportion, % (n = 801)

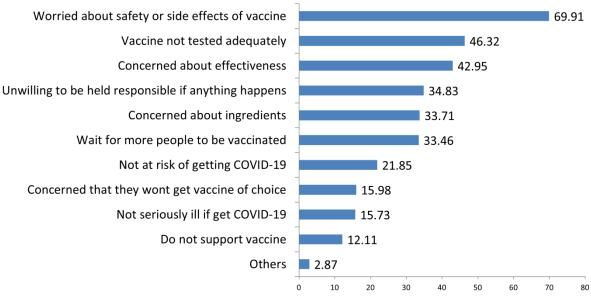


Figure S3: Tabulation of reasons for remaining hesitant to recommend the COVID-19 vaccine to healthy adults according to proportion of participants who remained hesitant after message exposure.

Reasons cited by respondents who remained hesitant to recommend elderly according to proportion, % (n = 1,447)

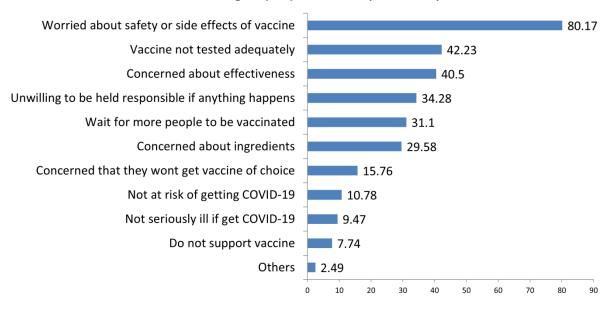


Figure S4: Tabulation of reasons for remaining hesitant to recommend the COVID-19 vaccine to the elderly according to proportion of participants who remained hesitant after message exposure.

Proportion of respondents citing reason for vaccine recommendation hesitancy to family members with medical condition, % (n = 2,487)

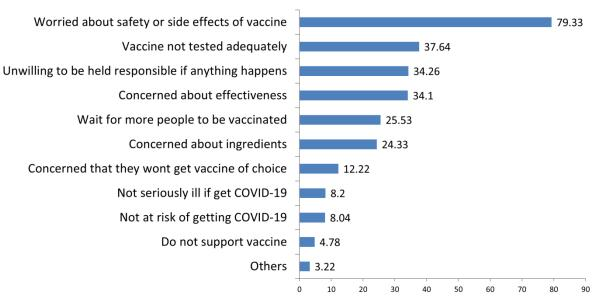


Figure S5: Tabulation of reasons for remaining hesitant to recommend the COVID-19 vaccine to people with any pre-existing health conditions according to proportion of participants who remained hesitant after message exposure.



CONSORT 2010 checklist of information to include when reporting a randomised trial*

Section/Topic	Item No	Checklist item	Reported on page No
Title and abstract			
	1a	Identification as a randomised trial in the title	1
	1b	Structured summary of trial design, methods, results, and conclusions (for specific guidance see CONSORT for abstracts)	5-6
Introduction	0-		7.0
Background and objectives	2a	Scientific background and explanation of rationale	7-9
	2b	Specific objectives or hypotheses	9
Methods	0		40
Trial design	3a	Description of trial design (such as parallel, factorial) including allocation ratio	10
	3b	Important changes to methods after trial commencement (such as eligibility criteria), with reasons	n/a
Participants	4a	Eligibility criteria for participants	10
	4b	Settings and locations where the data were collected	10-11
Interventions	5	The interventions for each group with sufficient details to allow replication, including how and when they were	
		actually administered	12-15
Outcomes	6a	Completely defined pre-specified primary and secondary outcome measures, including how and when they	
		were assessed	16-17

	6b	Any changes to trial outcomes after the trial commenced, with reasons	n/a
Sample size	7a	How sample size was determined	11
	7b	When applicable, explanation of any interim analyses and stopping guidelines	n/a
Randomisation:			
Sequence generation	8a	Method used to generate the random allocation sequence	11
	8b	Type of randomisation; details of any restriction (such as blocking and block size)	11
Allocation concealment mechanism	9	Mechanism used to implement the random allocation sequence (such as sequentially numbered containers), describing any steps taken to conceal the sequence until interventions were assigned	11
Implementation	10	Who generated the random allocation sequence, who enrolled participants, and who assigned participants to interventions	11
Blinding	11a	If done, who was blinded after assignment to interventions (for example, participants, care providers, those assessing outcomes) and how	12
	11b	If relevant, description of the similarity of interventions	n/a
Statistical methods	12a	Statistical methods used to compare groups for primary and secondary outcomes	17
	12b	Methods for additional analyses, such as subgroup analyses and adjusted analyses	17
Results Participant flow (a diagram is strongly recommended)	13a	For each group, the numbers of participants who were randomly assigned, received intended treatment, and were analysed for the primary outcome	19
	13b	For each group, losses and exclusions after randomisation, together with reasons	19
Recruitment	14a	Dates defining the periods of recruitment and follow-up	10

	14b	Why the trial ended or was stopped	n/a
Baseline data	15	A table showing baseline demographic and clinical characteristics for each group	18
Numbers analysed	16	For each group, number of participants (denominator) included in each analysis and whether the analysis was by original assigned groups	18
Outcomes and estimation	17a	For each primary and secondary outcome, results for each group, and the estimated effect size and its precision (such as 95% confidence interval)	21
	17b	For binary outcomes, presentation of both absolute and relative effect sizes is recommended	n/a
Ancillary analyses	18	Results of any other analyses performed, including subgroup analyses and adjusted analyses, distinguishing pre-specified from exploratory	25
Harms	19	All important harms or unintended effects in each group (for specific guidance see CONSORT for harms)	n/a
Discussion Limitations	20	Trial limitations, addressing sources of potential bias, imprecision, and, if relevant, multiplicity of analyses	33-34
Generalisability	21	Generalisability (external validity, applicability) of the trial findings	34
Interpretation	22	Interpretation consistent with results, balancing benefits and harms, and considering other relevant evidence	26-32
Other information			
Registration	23	Registration number and name of trial registry	18
Protocol	24	Where the full trial protocol can be accessed, if available	n/a
Funding	25	Sources of funding and other support (such as supply of drugs), role of funders	38

*We strongly recommend reading this statement in conjunction with the CONSORT 2010 Explanation and Elaboration for important clarifications on all the items. If relevant, we also recommend reading CONSORT extensions for cluster randomised trials, non-inferiority and equivalence trials, non-pharmacological treatments, herbal interventions, and pragmatic trials. Additional extensions are forthcoming: for those and for up to date references relevant to this checklist, see www.consort-statement.org.