1 RESEARCH ARTICLE

2 Evidence of Resiliency in Maternal Health Services and Outcomes in Kono District, Sierra Leone during the COVID-

3 19 Pandemic: An Observational Study

- 4 Foday Boima¹, BSc; Zeleke Abebaw Mekonnen^{1*}, PhD; Manso M Koroma², MSc; Marta Lado¹, MD; Adrienne K.
- 5 Chan³, MD, MPH; Sharmistha Mishra^{3,4}, MD, PhD; Alhaji U. N'jai^{5,6}, PhD; Bailah Molleh⁷, MSc; Stephen Sevalie^{7,8},
- 6 MD; MSc; Sulaiman Lakoh^{7,9}, MD, FWACP
- 7 Affiliations:
- 8 ¹ Partners in Health, Sierra Leone
- 9 ² Ernest Bai Koroma University of Science and Technology, Makeni, Sierra Leone
- 10 ³ Division of Infectious Diseases, Department of Medicine, Facullty of Medicine, University of Toronto, Toronto,
- 11 Canada
- 12 ⁴ MAP Centre for Urban Health Solutions, Unity Health Toronto, Toronto, Canada
- 13 ⁵ College of Medicine and Allied Health Sciences, University of Sierra Leone, Freetown, Sierra Leone
- 14 ⁶ Koinadugu College, Koinadugu, Sierra Leone
- 15 ⁷Research and Scientific Division, Sustainable Health Systems, Freetown, Sierra Leone
- 16 ⁸ 34 Military Hospital, Republic of Sierra Leone Armed Forces, Wilberforce, Sierra Leone
- 17 ⁹ Ministry of Health, Government of Sierra Leone, Freetown, Sierra Leone
- 18 *Corresponding Author:
- 19 Zeleke Abebaw Mekonnen
- 20 Research Specialist, Partners In Health, Sierra Leone
- 21 Email: <u>zmekonnen@pih.org</u>
- 22 Phone: +23233615423

23 Abstract

Background: This study evaluated the resilience and outcomes of maternal health services
during the COVID-19 pandemic in two health facilities in eastern Sierra Leone. Its aims to describe
the use of maternal healthcare services and maternal and neonatal outcomes in these two
facilities before, during, and after the COVID-19 pandemic.

28 Methods: The study involved analysis of routine programme data (March 2019 to February 2022) 29 from two public-funded health facilities supported by a non-governmental organization (Partners 30 In Health in Sierra Leone): Koidu Government Hospital and Wellbody Clinic. Aggregated and de-31 identified secondary data from the Partner In Health Maternal Health Database was abstracted 32 using a standardized tool. Descriptive statistics and bivariable negative binomial regression were 33 used to assess the association between time periods (before COVID-19 [March 2019 to February 34 2020], during COVID-19 emergency [March 2020 to February 2021], after COVID-19 emergency [March 2021 to February 2022] and outcomes each month (fourth antenatal care visit and facility 35 36 deliveries).

Results: The study analyzed 3,204 fourth antenatal care visits and 7,369 deliveries over 36 months at both health facilities. Fourth antenatal care visits (from 947 to 920) and facility deliveries (from 2309 to 2221) decreased during COVID-19 compared to pre-COVID-19. However, maternal (from 32 to 23) and neonatal (36 to 26) deaths declined during COVID-19 compared to the pre-COVID-19 period at Koidu Government Hospital.

42 **Conclusion**: In Sierra Leone, the resources and efforts directed to the post-Ebola recovery 43 strategy were tested during and after the COVID-19 pandemic. Our study demonstrates the

- 44 resilience of maternal and neonatal services in two healthcare facilities in a less-affected region
- 45 of Sierra Leone, to the anticipated disruptions due to the COVID-19 pandemic.
- 46 Keywords: Health System, COVID-19, Antenatal Care, Maternal Mortality, Neonatal Mortality,
- 47 Outcomes, Kono, Sierra Leone

49 Introduction

Sierra Leone has one of the highest maternal mortality rates in the world (1). For every 100,000 50 51 live births, an estimated 717 women die from causes related to pregnancy and childbirth in the 52 country (1). The neonatal mortality rate in Sierra Leone is 31 deaths per 1000 live births and 53 remains far from the Sustainable Development Goal target of less than 12 per 1000 live births by 54 2030 (2). Key to reducing maternal and neonatal mortality is an effective health system platform 55 to provide maternal health services, including deliveries and operative care (such as caesarean 56 sections) (2). Services provided within health facilities are vulnerable to structural shocks from 57 infectious disease epidemics. Epidemics can lead to a shortage in the health workforce caused by healthcare-associated infections and fear among patients of acquiring infection in health facilities 58 59 (3). Public health emergencies also lead to the redirection of clinical care from routine to 60 epidemic-related services (4).

61 The 2014-2016 Ebola epidemic in Sierra Leone, with an estimated 14,000 confirmed cases and 3,965 deaths (5), led to large disruptions across the health system. The Ebola epidemic resulted 62 63 in a 22% decline in antenatal care and delivery services at primary health units in Siera Leone (6), 64 and a 20% decline in the number of hospital deliveries and caesarean sections (7), a pattern that was similar across all three West African countries severely affected by the Ebola outbreak (8-65 10). However, there was heterogeneity in the magnitude of disruptions to antenatal and obstetric 66 67 care across districts in Sierra Leone (7). Districts with low numbers of confirmed Ebola cases 68 experienced smaller reductions in antenatal care and facility deliveries (7).

69 Following the Ebola outbreak, the reproductive, maternal, neonatal, and child health programs 70 remained a major priority for the Ministry of Health in Sierra Leone. The country's health-system 71 recovery agenda included training of healthcare workers, robust data management systems in 72 facilities, and drug supply (11). These health-system recovery efforts were underway when the 73 COVID-19 pandemic hit in early 2020. An example of the post-Ebola and pre-COVID efforts to 74 improve maternal and neonatal services in health facilities was the partnership between the 75 Ministry of Health and Partners In Health to support a primary and a secondary health facility in 76 Kono district, in Eastern Sierra Leone. In the primary health facility (Wellbody Clinic), investments 77 included mentorship for maternity staff and the establishment of maternal waiting homes where 78 women with high-risk pregnancies receive 24-hour monitoring before their due dates. In the only 79 secondary health facility in Kono District (Koidu Government Hospital), post-Ebola health-system 80 strengthening included resourcing critical infrastructure resources: installing 24-hour electricity 81 and running water, local production of oxygen supplementation, a fully operational blood bank, 82 and a special care baby unit. Koidu Government Hospital is the only facility providing specialist 83 care for pregnancy complications, including caesarean sections in Kono District(12).

There is some evidence at the national level, (8,13) but this study will narrow the focus to one district with 2 hospitals national data suggest disruptions in maternal health services, with a decline in first antenatal care visits and facility-based deliveries in Sierra Leone (8). However, Kono experienced a smaller, cumulative confirmed cases of 112 than the more urban regions in the country with national cumulative confirmed cases of 7681 COVID-19 outbreak (14). The post-Ebola recovery investments in Wellbody Clinic and Koidu Government Hospital provide an opportunity to conduct a more focused examination of facility-level maternal health services and

91 maternal and neonatal outcomes in the context of the COVID-19 pandemic. We therefore sought

- 92 to describe the use of maternal healthcare services and maternal and neonatal outcomes in these
- 93 two facilities over time, before, during, and after the post-COVID-19 emergency in Sierra Leone.
- 94 Methods
- 95 Study Design

96 We applied a retrospective cross-sectional study design using facility-level programme data, to 97 compare service use and health outcomes across three time periods; pre-, during, and post-98 COVID-19 pandemic. We utilized the STROBE (Strengthening the Reporting of Observational 99 Studies in Epidemiology) guidelines in our study to ensure comprehensive and transparent 100 reporting.

101

102 Study Settings

103 Sierra Leone has a population of 7.5 million people (12) with three levels of service delivery 104 provided across 1,468 healthcare facilities as of December 2023: peripheral health units (primary 105 care), district hospitals (secondary care), and tertiary hospitals (tertiary care). This study was 106 conducted in two Partners In Health-supported facilities, a non-governmental organization that 107 works in partnership with the Sierra Leone Ministry of Health, in Kono district located in the 108 eastern region with an estimated population of 600,000, of which 75% reside in rural areas (12): 109 Wellbody Clinic (a primary health care facility, serving a population of 21,000) and Koidu 110 Government Hospital (a secondary health care facility, serving a population of approximately 111 506,000 people) (Figure 1). Wellbody Clinic (with an average of 36 deliveries per month) provides 112 basic emergency obstetric and newborn care. Koidu Government Hospital (with an average of

113 190 deliveries per month) provides comprehensive emergency obstetric care, including caesarian

- 114 sections and onsite blood transfusion services.
- 115 Study Population
- 116 *We reviewed the records* of pregnant and peripartum women and neonates who sought care at
- 117 Wellbody Clinic and Koidu Government Hospital between March 2019 and February 2022.
- 118 Data Sources
- 119 Data for this study was extracted from the Partners In Health Maternal Health Database on
- 120 June 10, 2024. The database consists of secondary, de-identified, aggregate-level programme
- 121 data reported monthly from the two health facilities which are aligned with nationally
- 122 developed reportable data elements and indicators by the Ministry of Health.
- 123 Variables

124 Our outcomes of interest were the monthly number of fourth ANC visits (ANC4), number of 125 institutional deliveries, maternal mortality ratio (maternal deaths per 100,000 live births), and 126 neonatal mortality ratio (neonatal deaths per 1,000 live births). These outcomes were selected 127 because they represent key performance indicators for the healthcare system in Sierra Leone. 128 We defined the following 12-month time periods of interest as follows: pre-COVID-19: (March 129 2019 to February 2020), during the COVID-19 emergency: (March 2020 to February 2021), and 130 post-COVID-19 emergency: (March 2021 to February 2022). The dates were chosen because the 131 first diagnosed case of SARS-CoV-2 in Sierra Leone was on March 31, 2020 (15).

132 Data preparation and analyses

133 Monthly data on numerators for the outcomes listed above and relevant denominators (number

134 of live births) were manually extracted from the Partners in Health Maternal Health Database

and entered into an Excel database. The data in Excel was transposed into a long format from a
wide format. Analyses were conducted in STATA15 (StataCorp LLC, College Station, TX), and
included checks for missing data, data cleaning, and variable creation for analyses.

138 We used descriptive statistics to summarize outcomes by period. To address objective 1, we first 139 visualized data on outcomes to describe trends in ANC4 visits and deliveries over the full study 140 period, with demarcations to depict each period of interest. Next, to quantify the association 141 between the period (exposure variable) and each count outcome (ANC4 visit; institutional 142 delivery), we conducted bivariable negative binomial regression analysis (due to the observed 143 over-dispersion for both count outcome variables)(16). We reported the incidence rate ratio (IRR) 144 for each outcome with the corresponding 95% confidence interval (CI) using the during-COVID 145 emergency period as the reference group. We interpreted observed differences between 146 periods, based on the CI of the IRR. For objectives 2 and 3, we computed and described the 147 maternal and neonatal mortality ratios for the three time periods, respectively. We did not 148 conduct analyses of association due to the small number of outcomes.

149 Ethics

Ethical approval was obtained from the Sierra Leone Ethics and Scientific Review Committee with approval number 018/05/2023. Routine secondary data was abstracted under a waiver of informed consent from the ethics committee and approval from the health facility management.

153

154

155 Results

156	The study analyzed 3,204 fourth antenatal care visits and 7,369 deliveries over 36 months at both
157	health facilities. There was a similar number of ANC4 visits pre-COVID-19 (947) and during the
158	COVID-19 emergency (920), with a large increase post-emergency (1337), (Table 1, Figure 2) – a
159	pattern that was observed in both study sites. A similar overall pattern was observed with
160	institutional deliveries: from 2309 pre-COVID-19, 2221 during the emergency, and 2839 post-
161	emergency (Table 1, Figure 3). There were no maternal deaths or neonatal deaths at Wellbody
162	Clinic.

- 163 Table 1: Maternal health service use and outcomes in a primary and secondary health facility in Kono District,
- 164 Sierra Leone before during, and after the COVID-19 emergency

Outcome	Number			
	Pre-COVID-19, March	During-COVID-19 emergency,	Post-COVID-19 emergency,	
	2019 to February 2020	March 2020 to February 2021	March 2021 to February 2022	
ANC4 Visit				
Total	947	920	1337	
Wellbody	164	99	274	
KGH	783	821	1063	
Institutional deliveries			I	
Total	2309	2221	2839	
Wellbody	482	413	411	
KGH	1827	1808	2428	
Live births			<u>.</u>	
Total	2246	2186	2785	
Wellbody	488	415	414	
KGH	1758	1771	2371	
Maternal death		·	·	
Total	32	23	25	
Wellbody	0	0	0	

KGH	32	23	25	
Neonatal death				
Total	36	26	17	
Wellbody	0	0	0	
KGH	36	26	17	

165 * KGH refers to Koidu Government Hospital, ANC4 refers to the fourth antenatal care visit

166 * Pre-covid-19 (March 2019-Feb 2020), During covid-19 Emergency (March 2020-Feb 2021), Post covid-19

167 Emergency (March 2021-Feb 2022)

168 The monthly number of ANC4 visits fluctuated during each period, but the observed pattern

suggests a steady increase over time and into the post-emergency period (Figure 2). Of note,

170 there was a sharp decline in January 2020, two months before the first case of SARS-CoV-2 was

171 detected in Sierra Leone, followed by rapid recovery in February 2020; and a similar pattern

172 was noted in December 2020.

173 The monthly number of institutional deliveries demonstrated a similar pattern of a steady

174 increase over the three time periods (Figure 3), albeit with fewer fluctuations than ANC4 visits.

175 Temporary declines in deliveries occurred in January 2020, August 2020, and February 2021 –

each followed by recovery to higher levels than just before each decline (**Figure 3**). With respect

177 to the mode of delivery, the monthly number of vaginal deliveries appeared to temporarily

178 decline during the COVID-19 emergency, whereas caesarian sections steadily increased over the

179 three time periods (Figure 3).

180 Impact of COVID-19 on maternal service utilization

181 Relative to the period of COVID-19 emergency, there were no observable differences in the rate 182 of ANC4 visits during the pre-COVID-19 period [IRR=1.02, 95%CI: 0.61, 1.72] and during the post-183 COVID-19 emergency [IRR=1.45, 95%CI: 0.87, 2.42] (**Table 2**). Relative to the COVID-19 184 emergency period, there was also no difference observed in maternal deliveries: pre-COVID-19

185 [IRR=1.03, 95%CI: 0.69, 1.56] and post- COVID-19 emergency [IRR=1.28, 95%CI: 0.85, 1.92] (Table

186 **2**).

- 187 Table 2. Comparison in monthly ANC4 visits and institutional deliveries across three time-
- 188 periods, in two facilities in Kono District, Sierra Leone, March 2019-Feb 2022

Time period	ANC4 visit		Total deliveries	
	IRR	95% CI	IRR	95% CI
Pre Covid-19	1.02	0.61, 1.72	1.03	0.69, 1.56
During Covid-19 Emergency	Reference		Reference (1)	
Post Covid-19 Emergency	1.45	0.87, 2.42	1.28	0.85, 1.92

189 * IRR- Incidence rate ratio, CI- Confidence Interval, ANC- Antenatal care

* Pre-covid-19 (March 2019-Feb 2020), During covid-19 Emergency (March 2020-Feb 2021), Post covid-19
 Emergency (March 2021-Feb 2022)

192

193 Impact of COVID-19 on maternal and neonatal outcomes

194 The maternal mortality ratio (per 100,000 live births) decreased over three time periods; 1,424

195 pre-COVID-19, 1,052 during the COVID-19 emergency, and 897 post-COVID-19 emergency.

196 Similarly, the neonatal death ratio per 1,000 live births reduced from 16.0 pre-COVID-19, 11.9

197 during the COVID-19 emergency, and 6.1 post-COVID-19 emergency (**Table 3**).

198

- 200
- 201
- 202
- 203

Table 3. Maternal and neonatal outcomes across three time periods, in two facilities in Kono District,

205 Sierra Leone, March 2019-Feb 2022

Outcomes	Pre-COVID-19	During COVID-19 Emergency	Post COVID-19 Emergency
	(March 2019-Feb	(March 2020-Feb 2021)	(March 2021-Feb 2022)
	2020)		
Maternal Mortality Ratio per 100,000 live births	1,424	1,052	897
Infant Death Rate per 1,000 live births	16.0	11.9	6.1

206

207 Discussion

208 Using routine program data, we found maternal services and outcomes remained relatively 209 stable in two health facilities in Sierra Leone, a primary and a secondary care center. These 210 findings differ from what the national-level trends had suggested (8). Except for the short-term 211 reduction in ANC4 visits in early 2020 shortly before the first reported cases of COVID-19 in Sierra 212 Leone, there was a stable I pattern in the uptake of maternal services and outcomes. Caesarian 213 sections performed in the two facilities gradually increased into the post-emergency period. 214 Although we were not able to conduct an analytic comparison due to small numbers, the overall 215 maternal mortality ratio and neonatal mortality ratio declined over time – with the neonatal 216 mortality ratio falling to well below national levels and the sustainable development goals target 217 of less than 12 neonatal deaths per 1000 live births (17).

A distinct trend in the decline of ANC4 visits was observed before the first cases of the COVID-19
pandemic with no sufficient evidence to justify the decline. However, the decline of ANC4 visits

220 was noted at both KGH and WBC during the COVID-19 pandemic, although it did not reach 221 statistical significance when compared to the periods before and after the pandemic. This finding 222 aligns with a study in Ethiopia, which similarly found no statistical difference in the frequency of 223 ANC4 visits during the COVID-19 pandemic compared to the pre-pandemic era(18). Despite 224 community awareness campaigns that emphasize the importance of ANC attendance by the 225 Ministry of Health and Partners In Health, there is still a modest impact of the COVID-19 226 pandemic on ANC4 visits. This impact manifested in two sharp declines following the initial 227 reports of COVID-19 in March 2020 and a subsequent wave in December 2020. Nevertheless, 228 ANC4 visits recovered swiftly thereafter, underscoring the resilience of the health system 229 following public health emergencies.

Overall, there were disruptions in deliveries and ANC first visits at the national level during the 230 231 COVID-19 pandemic (8). Unlike a previous study conducted in Sierra Leone (7), our study indicates 232 that facility deliveries were relatively lower during the COVID-19 pandemic, although there was 233 no statistically significant difference across the three periods. These low rates of deliveries during 234 the pandemic likely reflect the mitigation strategies employed by both Partners In Health and the 235 Ministry of Health during the pandemic to strengthen maternal health services utilization in Kono 236 District. Robust structural and functional maternal referral systems were in place to halt a 237 potentially major impact of the COVID-19 pandemic in this setting. Additionally, communication 238 plans were developed to tackle misinformation campaigns, including efforts to address 239 community members' fear of becoming infected at health facilities.

240 We found that the rate of maternal mortality and neonatal mortality declined over time even 241 during the COVID-19 pandemic. This finding is contrary to the national reports of maternal and

242 neonatal mortality (1). The possible justification for this could be attributed to the 243 comprehensive maternal and child health service provided by Partners In Health Sierra Leone 244 and the heterogeneous distribution of COVID-19 cases across the country, with fewer cases in 245 Kono district (14). Furthermore, these findings suggest resilience in maternal healthcare service 246 due to lessons learned from the Ebola outbreak response strategies implemented in these two 247 facilities. Our findings have important clinical and policy implications in strengthening maternal 248 and neonatal health services in Partners In Health-supported health facilities and designing 249 tailored strategies to improve maternal and neonatal care in the local context. These efforts are 250 crucial for mitigating the impact of future health emergencies and ensuring continuous access to 251 essential maternal and neonatal healthcare services.

252 The findings of this study should be interpreted in light of the following limitations. First, our 253 rationale for focusing on two specific facilities was because of efforts made to support the post-254 Ebola recovery of these two facilities. However, this focus is affected by the small sample size of 255 pregnant women and neonates recruited in this study. As a result, we have not been able to 256 observe significant changes in maternal service delivery over time. Data on maternal and 257 neonatal services from a larger number of facilities should be included in future studies. Second, 258 the data used in our study is also limited to that available for programmatic monitoring, which 259 does not allow us to explore variables that could provide a deeper understanding of access and 260 uptake of maternal services. For example, we were not able to conduct longitudinal analyses at 261 the individual level nor did we have estimates of the number of pregnancies. Therefore, we are 262 unable to generalize the findings on ANC visits, deliveries, and maternal and neonatal outcomes 263 to other areas of Sierra Leone.

264

265 Conclusion

- 266 In Sierra Leone, the efforts put into place and resourced as part of the post-Ebola recovery efforts
- 267 were tested during and after the COVID-19 emergency. Our study demonstrates the resilience of
- 268 two healthcare facilities in a less-affected region of Sierra Leone, to the anticipated disruptions
- 269 due to the COVID-19 pandemic. Further evaluation and research are recommended to sustain
- 270 these achievements in future public health emergencies.

272 Declaration

273 Acknowledgments

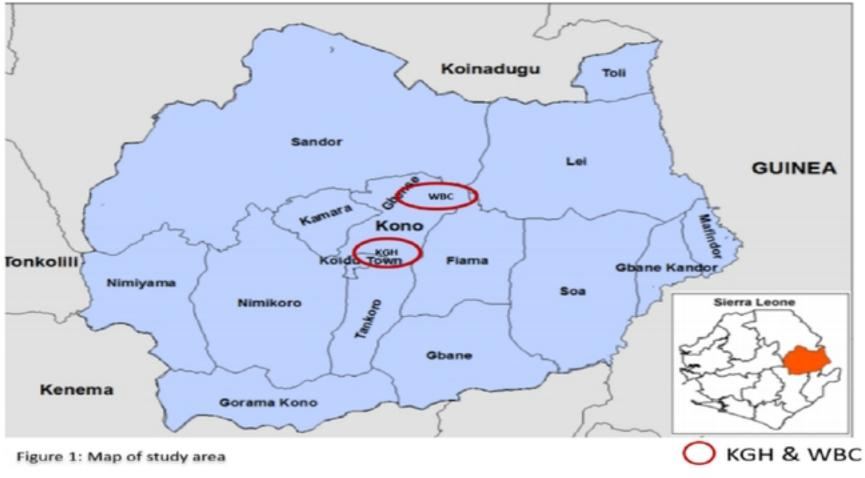
- 274 We acknowledge the Sierra Leone Ministry of Health and Partners In Health Sierra Leone for
- providing the enabling environment to conduct this study. We also want to thank Sustainable
- 276 Health Systems for their partnership and collaboration in leading this effort. We thank Kristy Yiu
- 277 (Unity Health Toronto) for her early support in coordinating the project. Finally, we want to
- 278 express our profound gratitude to Mohamed Bailor Barrie, Jean Gregory Jerome, Kilongo Papy
- 279 Mulailwa, and Pierre Ricard Pognon for their unwavering support.
- 280 Funding: This study was supported by the Canadian Institute of Health Research (Funding
- 281 Reference Number WI1-179883). SM's research program is supported by a Tier 2 Canada
- 282 Research Chair in Mathematical Modeling and Program Science (CRC# 950-232643).
- 283 **Conflict of interest:** None to declare
- 284 Author's contribution: FB, ML, MMK, SL, SS, and AUN conceptualized and designed the study,
- with input from AKC and SM. FB and BM collated the aggregated data. ZAM and FB managed and
- analyzed data, with input from SM. FB and ZAM drafted the manuscript, with edits from AKC, SM,
- and SL. All co-authors reviewed and approved the final manuscript.
- 288 Data availability: The datasets (<u>https://doi.org/10.5061/dryad.rxwdbrvkx</u>) used and/or analyzed
- for this study are available from:
- 290 http://datadryad.org/stash/share/TLn8N9UKXR9IF29JaOmw-PxDCoSjWIeAS2IQlcqkGI4.
- 291
- 292
- 293

294 References

- 295 1. Ministry of Health and Sanitation SL. Demographic and Health Survey report. 2019;
- 296 2. United Nations Global Compact. The Sustainable Development Goals Report 2018. United Nations
- 297 Publ issued by Dep Econ Soc Aff. 2018;64.
- 3. Nuzzo JB, Meyer D, Snyder M, Ravi SJ, Lapascu A, Souleles J, et al. What makes health systems resilient
- against infectious disease outbreaks and natural hazards? Results from a scoping review. BMC Public
- 300 Health. 2019;
- 301 4. Yerger P, Jalloh M, Coltart CEM, King C. Barriers to maternal health services during the Ebola outbreak
 302 in three West African countries: A literature review. BMJ Glob Heal. 2020;
- 303 5. Ngo TMP, Rogers B, Patnaik R, Jambai A, Sharkey AB. The Effect of Ebola Virus Disease on Maternal and
- Child Health Services and Child Mortality in Sierra Leone, 2014–2015: Implications for COVID-19. Am J
 Trop Med Hyg. 2021;104(3):1085–92.
- 306 6. Ribacke KJB, Saulnier DD, Eriksson A, Schreeb J von. Effects of the West Africa Ebola virus disease on
 307 health-care utilization A systematic review. Front Public Heal. 2016;4(OCT):1–12.
- 308 7. Brolin Ribacke KJ, Van Duinen AJ, Nordenstedt H, Höijer J, Molnes R, Froseth TW, et al. The impact of
 309 the West Africa Ebola outbreak on obstetric health care in Sierra Leone. PLoS One. 2016;
- 8. Aranda Z, Binde T, Tashman K, Tadikonda A, Mawindo B, Maweu D, et al. Disruptions in maternal health
- 311 service use during the COVID-19 pandemic in 2020: Experiences from 37 health facilities in low-income
 312 and middle-income countries. BMJ Glob Heal. 2022;7(1):1–10.
- 313 9. Ahmed T, Roberton T, Vergeer P, Hansen PM, Peters MA, Ofosu AA, et al. Healthcare utilization and
 314 maternal and child mortality during the COVID-19 pandemic in 18 low- and middle-income countries:
- An interrupted time-series analysis with mathematical modeling of administrative data. PLoS Med.
 2022;19(8):1–20.
- 317 10. Kassa ZY, Scarf V, Fox D. The effect of Ebola virus disease on maternal health service utilisation and
 318 perinatal outcomes in West Africa: a systematic review. Reprod Health. 2022;
- 319 11. Decroo T, Delamou A, Reeder JC. Operational research: Did health systems in Sierra Leone recover

after the 2014-15 ebola outbreak? . F1000Research. 2019;8:8–11.

- 321 12. Partners in Health. Transforming Health in Kono District. 2024.
- 322 13. Sevalie S, Youkee D, Van Duinen AJ, Bailey E, Bangura T, Mangipudi S, et al. The impact of the COVID-
- 323 19 pandemic on hospital utilisation in Sierra Leone. BMJ Glob Heal. 2021;
- 324 14. Sierra Leone Ministry of Health and Sanitation. Corona Virus Disease (COVID-19) Situational Report
- Report no 761 Date of Issue 30th April, 2022. 2022.
- 15. Liu Z, Gao L, Xue C, Zhao C, Liu T, Tia A, et al. Epidemiological Trends of Coronavirus Disease 2019 in
- 327 Sierra Leone From March 2020 to October 2021. Front Public Heal. 2022;
- 328 16. Payne EH, Gebregziabher M, Hardin JW, Ramakrishnan V, Egede LE. An empirical approach to
- determine a threshold for assessing overdispersion in Poisson and negative binomial models for count
- data. Commun Stat Simul Comput. 2018;
- 331 17. United Nations. The Sustainable Development Goals in Sierra Leone. 2025.
- 332 18. Tilahun B, Nigusie A, Zelalem M MZ. Effect of COVID-19 Pandemic on Maternal and Child Health
- 333 Services and Strategies for Effective Service Implementation in Ethiopia. J Multidiscip Heal. 2022;



Figure

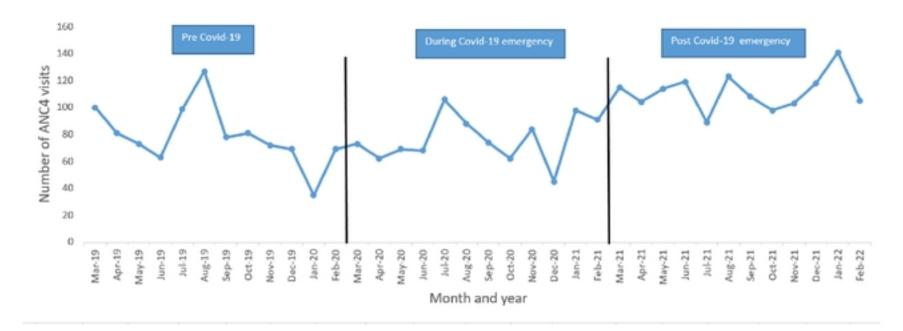


Figure 2. Monthly number of ANC4 visits at two health facilities in Kono District, Sierra Leone, March 2019-Feb 2022.

*ANC4 refers to the fourth antenatal clinic visit.

*Pre-COVID-19 (March 2019-Feb 2020), during COVID-19 Emergency (March 2020-Feb 2021), Post COVID-19 Emergency (March 2021-Feb 2022).

medRxiv preprint doi: https://doi.org/10.1101/2025.01.22.25320951; this version posted January 24, 2025. The copyright holder for this preprint (which was not certified by peer review) is the author/funder, who has granted medRxiv a license to display the preprint in perpetuity. It is made available under a CC-BY 4.0 International license.

Figure

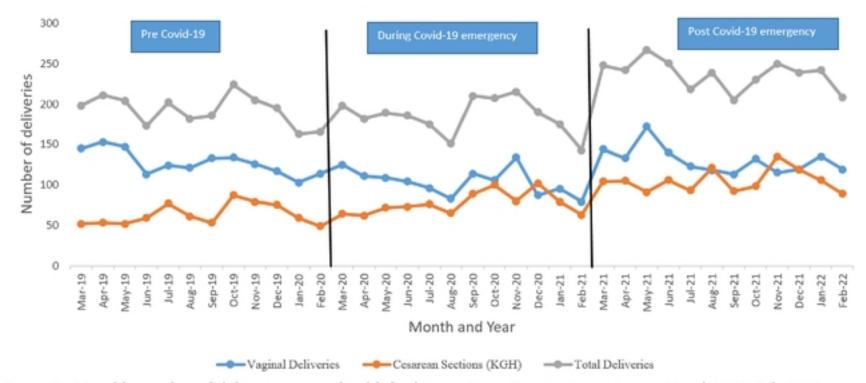


Figure 3. Monthly number of deliveries at two health facilities in Kono District, Sierra Leone, March 2019-Feb 2022. *Pre-COVID-19 (March 2019-Feb 2020), during COVID-19 Emergency (March 2020-Feb 2021), Post COVID-19 Emergency (March 2021-Feb 2022).

*KGH refers to Koidu Government Hospital.

medRxiv preprint doi: https://doi.org/10.1101/2025.01.22.25320951; this version posted January 24, 2025. The copyright holder for this preprint (which was not certified by peer review) is the author/funder, who has granted medRxiv a license to display the preprint in perpetuity. It is made available under a CC-BY 4.0 International license.

Figure