1	Title: What does it cost to expand two-way texting for
2	post-operative follow-up? A cost analysis in routine
3	voluntary medical male circumcision settings in South
4	Africa
5	Short title: Cost analysis of two-way texting implementation
6	and scale-up in South Africa
7	
8	
9	Molly Unsworth ^{1,2} , Isabella Fabens ^{1,2} , Geoffrey Setswe ^{3,7} , Khumbulani Moyo ⁴ , Jacqueline
10	Pienaar ³ , Calsile Makhele ³ , Motshana Phohole ⁴ , Nelson Igaba ⁴ , Sizwe Hlongwane ⁴ ,
11	Maria Sardini ³ , Tracy Dong ⁸ , Monisha Sharma ² , Hannock Tweya ^{1,2} , Felex Ndebele ³ ,
12	Marrianne Holec ^{1,2} and Caryl Feldacker ^{1,2}
13	
14	1. International Training and Education Center for Health (I-TECH), Seattle, WA,
15	United States of America
16	2. Department of Global Health, University of Washington, Seattle, WA, United States
17	of America
18	3. The Aurum Institute, Johannesburg, South Africa
19	4. Right to Care, Pretoria, South Africa
20	5. Medic, Nairobi, Kenya

It is made available under a CC-BY 4.0 International license .

- 21 6. Department of Global Health, University of Washington, Seattle, WA USA
- 22 7. Department of Health Studies, University of South Africa, Pretoria, South Africa
- 23 8. Fred Hutchinson Cancer Center, Seattle, Washington, United States of America

- 25 Corresponding Author:
- 26 Caryl Feldacker, MPH, PhD
- 27 Email: cfeld@uw.edu

It is made available under a CC-BY 4.0 International license .

28 Abstract

29 Up to 98% of adult voluntary medical male circumcision (VMMC) clients heal without 30 adverse events (AEs) in South Africa and in the sub-Saharan Africa (SSA) region, yet all 31 clients in South Africa (SA) are still required to attend in-person reviews, creating added 32 work for providers and barriers for clients. A randomized controlled trial (RCT) using our 33 fee-free, open-source, two-way texting (2wT) approach showed that males could 34 independently monitor their healing with support from VMMC nurse-led telehealth and 35 that 2wT was more cost-effective than routine visits for quality post-operative monitoring. 36 The objectives of this costing activity were to assess the additive cost of 2wT vs. SoC 37 during a stepped wedge design (SWD) expansion trial; costing an augmentation of 2wT 38 with dedicated personnel during peak VMMC periods; and estimate the cost savings of 39 2wT from the payer perspective if scaled in routine VMMC settings. Data was collected 40 from routine financial reports and complemented by previous RCT time-motion estimates. 41 We conducted activity-based costing of SWD and peak season periods; sensitivity 42 analysis estimated 2wT costs at scale. We included data from 6,842 males, with 2,586 43 (38%) opting for 2wT. 2wT participants attended an average of zero visits; SoC males 44 had an average of 2 visits. Under 2wT, quality care markers improved and AE 45 ascertainment increased while loss to follow-up (LTFU) decreased. Given a VMMC 46 population of 10,000 adults, scenario analysis suggests that: 1) 2wT becomes cost 47 neutral with 45% 2wT enrollment; 2) 2wT saves \$0.29/client with 60% 2wT enrollment; 48 and 3) 2wT saves \$0.46/client with 80% 2wT enrollment. When implemented at scale, 49 2wT appears to significantly reduce costs to the healthcare system while improving the 50 quality of post-operative care and requiring no additional client costs. 2wT should be

It is made available under a CC-BY 4.0 International license .

51 expanded for eligible males across VMMC and other post-operative contexts in South52 Africa.

53

54 Introduction

55 For more than two decades, studies on adult voluntary medical male circumcision 56 (VMMC) have demonstrated that VMMC is an efficient, safe, and cost-effective method 57 to reduce the continued burden of HIV(1-3). Rates of moderate and severe adverse 58 events (AEs) are less than 2% in VMMC programs at scale but multiple in-person post-59 operative visits within 14 days of the procedure continue to be recommended for all 60 clients. In South Africa, despite few AEs, national guidelines require two in-person follow-61 up visits after VMMC, a largely unnecessary burden for most patients and their providers 62 that may deter VMMC uptake(4,5).

63 Mobile health (mHealth) interventions in this context therefore offer an innovative way of utilizing digital technologies to reduce the burden of in-person visits for clients and 64 65 healthcare workers. mHealth interventions can help the digitalization of overburdened 66 healthcare systems, as well as assist with reaching remote or underserved areas by 67 providing remote access to health services(6). Two prior randomized clinical trials (RCT) 68 were conducted in routine VMMC clinics in Zimbabwe and South Africa, piloting a novel 69 two-way texting (2wT) approach between eligible males ages 15-years and older and 70 VMMC nurses(5,7). Both studies demonstrated that 2wT is safe, reduced follow-up 71 workload, and is cost-effective compared to routine VMMC post-operative visits. However 72 as both studies were done within the context of an RCT, the results did not explore the 73 true costs of 2wT when implemented as part of routine VMMC care.

It is made available under a CC-BY 4.0 International license .

74 To further evaluate the effects of a 2wT in routine VMMC programs operating in 75 South Africa, the International Training and Education Center for Health (ITECH) at the 76 University of Washington, The Aurum Institute, Right to Care, and Medic built upon their 77 RCT evidence by conducting a quasi-experimental, stepped wedge design (SWD) 78 expansion study across three districts: an urban district in Gauteng province and both a 79 peri-urban and a rural district in the North West province. The expansion study was 80 conducted in two phases, intensive and maintenance, and 2wT was implemented as part 81 of routine VMMC service delivery. Eligible males could opt-into 2wT follow-up as an 82 alternative to scheduled, post-operative visits. During the intensive phase (January -83 October 2023 with follow-up through December 2023), sites continued to receive support 84 from the research team, and the 2wT system continued to undergo revisions to increase 85 usability in the routine setting. During the maintenance phase (January 2024, onward), 86 sites received quality assurance support from the study team, preparing them to fully 87 maintain the 2wT approach independently by the end of 2024. Results on clinical 88 outcomes from the SWD that demonstrated 2wT safety and effectiveness were published 89 separately(8).

Despite cost often being identified as a key outcome, there remains a lack of transparency and comprehensive cost evaluation of mHealth interventions(9,10). Scaleup of previous mHealth interventions in low- and middle-income countries (LMIC) has failed due to a lack of data on the cost of programs at scale(11). While the evidence base has grown in recent years, there remains a need for high-quality economic evaluation to better understand the complexities and implications of scaling up digital health

It is made available under a CC-BY 4.0 International license .

96 strategies(12). Further evidence of economic evaluation using an implementation science
97 lens is needed to support the scale-up of mHealth interventions in routine practice.

98 Therefore, to complement the safety and effectiveness evidence from the SWD. 99 we embedded a costing study with three objectives: (1) assess the additive cost of 100 implementing 2wT for follow-up during the intensive phase of the stepped wedge design 101 SWD, (2) measure the costs of augmenting 2wT personnel to reach high 2wT demand 102 during peak VMMC season, and (3) estimate the cost savings of 2wT compared to routine 103 VMMC follow-up at scale from the payer perspective. By looking at costs of 2wT when 104 implemented in routine VMMC clinics without RCT conditions, we aim to provide updated 105 estimates on the costs associated with the use of 2wT in routine practice, during common 106 VMMC campaign approaches, and inform the feasibility of 2wT expansion in routine 107 practice.

108

109 Methods

110 Background

111 **2wT intervention**

The open-source 2wT technology and implementation approach for VMMC followup has been previously described in detail(7,13,14). Briefly, the 2wT approach provides an option for clients to choose interactive, text-based telehealth with a dedicated 2wT VMMC nurse in lieu of in-person visits the standard of care (SoC), for post-VMMC followup. The hybrid 2wT system combines automated education messages along with messages requesting a client response to confirm appropriate healing. 2wT allows for

It is made available under a CC-BY 4.0 International license .

clients to interact with a clinician who can provide reassurance, wound care instructions,
and refer them to in-person review for potential complications during the critical 14-days
post VMMC procedure. 2wT participants can always seek in-person care when desired.
2wT does not require clients to have a smartphone; clients can use any basic mobile
phone with SMS capability and communicate in various local languages.

123 For clinics, 2wT participants are managed via the open-source app that is 124 downloaded onto smartphones, tablets, or desktop computers. Enrollment of clients in 125 2wT, education on using the 2wT system, and 2wT-specific post-operative counseling, as 126 well as any needed or requested in-person follow-up visits for 2wT participants all take 127 place at routine VMMC clinics ("spokes"), with care provided by existing VMMC teams. 128 The 2wT dedicated nurse ("hub"), is the first line of communication with 2wT participants 129 from all sites, providing clinical care via messaging, conducting initial phone tracing for 130 clients who failed to respond to texts, and referring clients back to their 2wT enrollment 131 VMMC clinic "spoke" for follow-up care if needed. The 2wT system includes quality 132 assurance prompts. For the hub, if a client does not respond by day 3 after VMMC, the 133 hub nurse receives a "Task" to follow up that client by phone, clearing the Task by 134 documenting whether the client was reached and ok; reached and referred to care; or not 135 reached so referred to the site for tracing (unknown client status). For the sites (spokes), 136 clients referred to care from the hub generate a "Task" for them to complete after client 137 review, noting whether the client was okay (no AE); was confirmed with an AE; or did not 138 return (with options that client was reached and was ok or client not reached).

139

140 Stepped wedge design (SWD): implementation and results

It is made available under a CC-BY 4.0 International license .

141 The expansion study was implemented across study sites in two phases using a 142 hub-to-spoke model. During the intensive SWD phase, routine VMMC clinics acted as the 143 spokes and received support from the 2wT research team who provided training, guality 144 assurance, and clinical oversight while also maintaining the centralized 2wT hub. 145 Between January and December 2023, in the SWD, 2,856 of 6,842 clients opted into 2wT 146 (37.8%) across three intervention waves and two platforms (SMS or WhatsApp). Among 147 those with post-operative follow-up, the AE ascertainment rate was higher among 2wT 148 participants (0.60%) than SoC clients (0.13%) (p = 0.0018). On average, 2wT participants 149 had 2.1 fewer visits compared to SoC clients (p<0.001). Among 2wT participants, 150 1832/2586 (71%) responded via 2wT by Day3 and 2,069/2,586 (80%) responded via 2wT 151 over 14 days. Lost to follow-up (LTFU), or no response or visit, was documented for 93 152 2wT participants (3.6%) and 342 (8.0%) SoC clients(8).

Following the completion of the intensive phase, the study transitioned to a maintenance phase, starting January 2024, during which the study-supported 2wT team was gradually withdrawn, with the aim of fully transitioning the 2wT system and management to local teams over an additional year of implementation.

157

158 **2wT enrollment threshold: Identifying a 2wT quality gap during VMMC**

159 campaigns

In South Africa, similar to other high priority VMMC countries in SSA, VMMC clinics
 experience seasonal fluctuation: the months of June and July are often high-volume
 VMMC campaign periods, with smaller campaigns in March and September. A large
 proportion of annual circumcision productivity takes place in these higher demand

164 periods, often with focus on reaching adolescent boys ages 15 and older who are on 165 school holidays(15,16). During the intensive SWD phase, the 2023 VMMC campaign 166 period saw 2wT enrollments spike from a weekly high of approximately 200 to over 450. 167 resulting in approximately 900 clients simultaneously in the 2wT system in the first 14-168 days. This high-volume VMMC period and surge in 2wT enrollment created an 169 extraordinary workload for the 2wT hub, resulting in delays in completing the tracing Task 170 for 2wT participants who had not responded to 2wT texts by day 3. Figure 1 illustrates 171 that during the 4-week campaign period, including only clients in June and July 2023, the 172 total number of 2wT participants who did not respond by day 3 after VMMC was 499 of 173 1,464 (34%) of which 274/1,464 (19%) were not successfully traced by the hub. During 174 the non-campaign months, 294/1,122 (26%) of 2wT participants did not respond by day 175 3, but only 7% of the Tasks did not result in successfully tracing by the hub. This 176 comparison suggests that there is a 2wT participant to hub threshold at which the quality 177 of 2wT-based care may diminish. A forthcoming paper will examine the 2wT tracing and 178 referral cascade, including this gap in 2wT quality when the threshold is reached.

179

Fig 1. Resolution of tracing tasks by the hub for 2wT participants during campaign
 periods vs. routine VMMC levels, South Africa, 2023.

182

183 **Costing methodology**

We performed a micro-costing analysis of 2wT in routine settings from the perspective of the program implementer. Costs to VMMC clients were excluded. Primary data collected during the intensive and maintenance phases of the SWD was used to

187 estimate the additive cost of 2wT and the costs of increasing staff support during 188 campaign periods. To estimate the cost savings compared to in-person VMMC follow-up, 189 we used data on routine care that was collected during the earlier RCT as data on routine 190 clinic-based follow-up was not collected during the SWD study period. All costs are 191 financial costs reported in 2023 U.S. dollar values (USD).

192

Objective 1: Additive costs of implementing 2wT in routine VMMC care

194 Cost data was taken from program financial records, RCT study logs, SWD study 195 logs, and inputs from study staff. Cost parameters from the study period are presented in 196 **Table 1**. Costs collected in South African rand (ZAR) were converted to United States 197 dollar (USD) using the average exchange rate over the study period of ZAR 18.577 = 198 \$1.00 USD. Costs were grouped into four distinct categories (**Table 1**): personnel costs, 199 recurrent costs, variable costs, and capital costs. Personnel costs included the salaries 200 of the hub nurse, project administrator, and IT professional for 2wT system up-keep. 201 Recurrent costs included monthly fees associated with the maintenance and usage of the 202 2wT system, including reverse billing to cover all client messaging costs, as well as the 203 cost of airtime for the hub nurse. Variable costs included the cost of client SMS messages, 204 which was calculated by multiplying the unit cost of a single text message by the number 205 of texts sent per client during the study period. Capital costs were the equipment needed 206 for 2wT client management by the hub nurse, including a laptop and mobile phone. 207 Capital costs were annualized assuming a 5-year useful life and discounted annually at 208 3%, the standard recommended for economic evaluation in LMICs(17). The total cost of

- the intervention over the study period was divided by the number of 2wT participants to
- 210 determine the cost per client.
- 211
- Table 1. Cost categories and descriptions of costs from the intensive phase of SWD
- 213 that were included in the cost analysis.

Cost Category	Description			
	Monthly costs of fees associated with hosting and			
Recurrent costs	maintaining the 2wT system (server hosting 2wT system,			
	SMS gateway integration, API fee) and airtime for hub nurse.			
Variable costs	The cost of all SMS messages sent by 2wT participants and			
	the hub nurse.			
Capital costs	One-time cost of laptop and mobile phone for hub nurse.			
Personnel costs	The staff salary of a project administrator, 2wT-specific hub			
	nurse, and IT professional for 2wT system maintenance.			

Abbreviations: SMS, short-messaging system; API, application programming interface; 2wT, two-way
 texting; IT, information technology

216

217 **Objective 2: Costs of augmenting 2wT during campaign periods**

To evaluate the additive personnel cost needed to ensure quality 2wT implementation during the busy season campaign, we used cost data from the 2024 pilot program. We calculated the total cost and cost per client of meeting campaign period demand for 2wT. Personnel costs included the monthly stipend of the intern and the increase in full-time equivalent (FTE) for the hub nurse. Additional costs were the tablets and airtime used by each intern. Tablet costs were annualized assuming a 5-year useful

224 life and discounted annually at 3%. Based on data collected during the 2023 and 2024 225 campaign periods, we assumed a total rate of 500 new clients per week during the busy 226 season across all sites. We calculated the monthly cost per site of the pilot program by 227 summing the additional personnel costs and annualized cost of one tablet for 4-weeks. 228 The total cost of implementing the pilot program for a 5-week program was calculated by 229 adding the additional cost of increasing the hub nurse FTE along with the costs associated 230 with hiring one intern per site. The total cost per client was calculated by dividing the total 231 cost per category by the total number of expected clients for the 5-week period.

- 232
- 233

234 **Objective 3: Estimating cost savings of 2wT implementation in routine** 235 **clinical practice**

236 Costing estimates from the intensive phase and subsequent pilot program for the 237 2024 busy season were used along with prior data collected during the RCT to estimate 238 the per client cost savings of implementing 2wT in routine VMMC clinics. Data collected 239 during the intensive phase was used for parameter estimates on the average number of 240 follow-up visits, reported rate of moderate/severe AEs, LTFU rate of clients, and salaries 241 of 2wT personnel. Parameter estimates collected during the RCT were used to determine 242 the cost of follow-up visits and tracing. As data was not available during the SWD on the 243 number of routine and 2wT participants for which tracing was initiated, the cost of client 244 tracing assumed that all clients who were LTFU had three phone calls and three home 245 tracing attempts, as is standard.

It is made available under a CC-BY 4.0 International license .

247 Sensitivity analysis

248 Univariate sensitivity analyses were used to assess the most influential parameters 249 for cost savings of 2wT compared to routine VMMC follow-up. The base-case scenario 250 was based on the enrollment-level and proportion of clients enrolled in 2wT from the 251 intensive phase of the SWD. All parameters were varied using a range of +/- 20%.

252

253 Ethics

The protocol for the scale-up of 2wT as part of the SWD was approved by the review boards of the University of Washington (Study 00009703; PI Feldacker) and the University of Witwatersrand, Human Research Ethics Committee (No. 200204; PI Setswe). No informed consent was undertaken for this follow-up approach as 2wT was implemented as part of routine VMMC procedures for males ages 15 and older.

259

260 **Results**

During the intensive intervention phase of the SWD, 6,842 males aged 15 years or older underwent VMMC: 2586 (38%) opted to participate in 2wT for follow-up. From the SWD clinical outcomes, we found that on average, 2wT participants had 0.07 visits (SD 0.30) compared to 2.04 visits among routine clients (SD 0.75)(8). Routine clients had a higher rate of loss to follow-up (LTFU) at 8% compared to 2wT participants at 4%.(8)

267 **Objective 1: Additive costs of implementing 2wT in routine VMMC care**

It is made available under a CC-BY 4.0 International license .

During the intensive phase of SWD, 2wT-specific activities provided an additional cost per client of \$9.53: \$5.39 was due to research-specific costs and \$4.14 was attributable to routine 2wT administration (**Table 2**). Of the \$4.14 increased cost of routine administration: \$0.50 were recurrent costs related to the 2wT technology, \$0.26 were variable costs of SMS messaging, and \$3.38 were personnel costs.

- 273
- 274
- Table 2. (A) Cost parameters and (B) cost per client of 2wT for VMMC follow-up during the
- 276 intensive stepped wedge implementation, January 30 November 2, 2023.

Routine-administration for 2wT			
Cost Category	Input	Range (if applicable)	Source
Recurrent Costs			
Africa Is Talking (API)	\$107.66		Study budget report
SMS bundles (TextIT)	\$25.00		Study budget report
Hub nurse airtime/data	\$10.77		Study budget report
Variable Costs			
Cost per SMS	\$0.01		Study budget report
Number of outgoing texts	13		Study log
Number of incoming texts	7		Study log
Personnel Costs			
Project administrator wage (per month)	\$520.37		Aurum
FTE for 2wT	20%		Study log
Hub nurse wage (per month)	\$1,426.47	\$1,345.73 - \$1,507.22	Aurum
FTE for 2wT	40%		Study log
IT professional wage (per month)	\$4,312.50	\$4125 - \$4500	I-TECH

It is made available under a CC-BY 4.0 International license .

FTE for 2wT	6.7%		Study log
Research-specific			
Cost Category	Input	Range (if applicable)	Source
Recurrent Costs			
Server hosting (Amazon Web Services)	\$300.00		Study budget report
Capital Costs			
Laptop	\$349.89		Study budget report
Cellphone	\$16.15		Study budget report
Personnel Costs			
Project administrator wage (per month)	\$520.37		Aurum
FTE for 2wT	80%		Study log
Hub nurse wage (per month)	\$1,426.47	\$1,345.73 - \$1,507.22	Aurum
FTE for 2wT	60%		Study log

278	В.	
279	Cost Category	Cost per Client
280	Routine-administration	
	Recurrent costs	\$0.50
281	Variable costs	\$0.26
282	Personnel costs	\$3.38
283	Total	\$4.14
284	Research-specific	
285	Recurrent costs	\$0.26
286	Capital costs	\$0.02
	Personnel costs	\$5.10
287	Total	\$5.39
288	Total cost per client (n = 2586)	\$9.53

It is made available under a CC-BY 4.0 International license .

\mathbf{a}	o	\mathbf{n}
Ζ	Ö	Э

- 290
- 291

292 Objective 2: Costs of augmenting 2wT during campaign periods

The pilot program to augment 2wT personnel to ensure quality 2wT during campaign periods cost \$1,157.37 per month for one site, with \$857.15 to increase the FTE of the hub nurse and \$284.96 for an additional 2wT-specific intern (**Table 3**). We use the average of 500 clients/week, combined, across 3 sites observed in the 2023 and 2024 campaign periods. Implementing the 2wT staff augmentation for a one-month campaign period at this enrollment level would increase the cost per client by \$0.81.

- 300
- 301 Table 3. Cost estimates for 2wT support staff scale-up for a 1-month VMMC campaign 302 period.

Cost Category	Monthly cost* (per site)	Cost per client (n = 2,000)
		(,,
Personnel costs		
Centralized EN nurse 100%	\$857.15*	
Additional project intern 100%	\$284.96	
	\$1,142.12	\$0.79
Recurrent costs		
Airtime for project intern	\$10.78	\$0.01
Capital costs		
Annualized equipment	\$4.24	\$0.01

It is made available under a CC-BY 4.0 International license .

	Total	\$1,157.37	\$0.81
<u>`</u>			

303 Abbreviations: SMS, short-messaging system

- 304 *Hub nurse salary would be shared across multiple sites in hub-spoke model
- 305

306 Objective 3: Estimating cost savings of 2wT implementation in

307 standard (non-research) clinical practice

308 The parameters used to calculate the cost savings of 2wT compared to routine 309 VMMC follow-up are included in **Table 4**. For a district performing 10,000 VMMCs 310 annually, enrolling clients in 2wT at the rate observed during the intensive phase of the 311 SWD (40%) would increase costs by \$0.06 per client. 2wT becomes cost neutral with 312 45% enrollment into the intervention. Increasing enrollment to 80% would reduce the 313 mean cost by \$0.46/client. Further scaled up to a scenario where 100,000 VMMCs are 314 performed annually, at 40% enrollment in 2wT costs of follow-up would be reduced by 315 \$0.88/client, decreasing by \$0.93/client at 80% enrollment.

316 The base-case compared the cost per client of 2wT to routine in-person follow-up, 317 assuming implementation at the level observed during the intensive phase of the SWD. 318 We assumed 10,000 annual VMMCs and an enrollment rate of 40% in 2wT, resulting in 319 an increased cost of \$0.06/client in the base-case scenario. In the univariate sensitivity 320 analysis (Fig 2), the cost savings of 2wT for post-VMMC follow-up compared to routine 321 in-person visits was most sensitive to the enrollment rate in 2wT, average number of 322 follow-up visits attended by routine clients, and minutes spent by clinicians at post-323 operative visits.

325 Table 4. (A) Cost parameters and (B) estimated cost savings per client of 2wT vs.

326 routine VMMC follow-up for extended implementation of 2wT

Α.			
Cost Inputs	Routine	2wT	Source
General			
Number of clients	4256	2586	
Average number of follow-up visits	2.06	0.07	_
Number of moderate/severe AEs (%)	0.13%	0.60%	_
Number of clients lost to follow-up	342	93	SWD
Number of sites	3	3	
Duration of study (years)	0.718	0.718	_
Annual duration of campaign period (weeks)	4	4	
Personnel			
Enrolled cadre level nurse wage (monthly)	\$1,426.47	\$1,426.47	Aurum Institute pay structure
IT/data manager wage (monthly)	-	\$4,312.50	I-TECH DIGI
Intern wage (monthly)	-	\$284.96	SWD
2wT text messaging			
SMS system aggregated cost (monthly)	-	\$132.66	Africa is Talking, TextIT
Cost per SMS message	-	\$0.01	SWD
Average number of messages per client	-	20	SWD
Staff airtime cost (monthly)	-	\$10.78	
Post-op counseling			

It is made available under a CC-BY 4.0 International license .

Nurse review time (minutes)	5	10	RCT (assumption)
In-clinic follow-up visits			
Nurse review time in-clinic (minutes)	5.45	5.45	RCT (time-motion study)
Client tracing			
Number of phone call attempts	3	3	
Length of tracing phone call (minutes)	5	5	
Number of home tracing attempts	3	3	RCT
Mean distance to patient home (km)	29.73	29.73	
Liter of petrol (per km)	0.06	0.06	
Price of petrol (per liter)	\$1.23	\$1.23	Automobile Association of South
			Africa

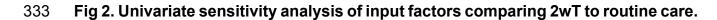
328

329 Abbreviations: I-TECH, International Training and Education Center for Health; DIGI, Digital Initiatives

330 Group at I-TECH; RCT, randomized controlled trial; 2wT, two-way texting; SWE, stepped wedge expansion

В.		
Annual number of VMMCs performed	Enrollment rate in 2wT	Cost savings: 2wT vs. routine
10,000	40%	\$0.06
	45%	\$0.00 – cost neutral
	60%	-\$0.29
	80%	-\$0.46
100,000	40%	-\$0.88
	60%	-\$0.91
	80%	-\$0.93

331



It is made available under a CC-BY 4.0 International license .

All variables that changed the incremental cost by more than \$0.15 are shown. Colors correlate to input ranges of each parameter. (e.g., 32% enrollment rate in 2wT increases costs by \$0.26/client while a 75% enrollment rate decreases costs by \$0.45/client)

338 **Discussion**

339 When implemented in routine VMMC clinical practice at small scale, 2wT follow-340 up increased AE ascertainment and reduced LTFU, increasing the quality of post-341 operative care. At small scale, 2wT also raised costs by approximately \$4/client – a 342 modest additional cost to the payer balanced by fewer in-person visits, increased AE 343 ascertainment, and decreased rates of LTFU. However, when operating at scale in a 344 district performing a reasonable 10,000 VMMCs annually, scenario analysis suggests that 345 2wT becomes cost neutral with 45% 2wT enrollment; saves \$0.29/client with 60% 2wT 346 enrollment; and saves \$0.46/client with 80% 2wT enrollment without consideration of the cost impact of improved quality, monitoring, and client engagement in care. During 4-347 348 week campaign periods, to ensure 2wT quality and adherence to protocols, adding 349 temporary, dedicated 2wT personnel would cost an additional \$0.81/client. Across all 12 350 months, even with additional human resources during peak VMMC operations, it again 351 appears that 2wT becomes cost neutral when implemented on larger scales or with 352 increased enrollment rates. This strongly suggests that 2wT could lead to significant 353 health system savings. These results align with prior costing studies on 2wT for VMMC 354 follow-up in Zimbabwe and South Africa, which found 2wT to be a cost-effective method 355 to increase AE ascertainment and improve the quality of post-operative care at scale. 356 Several discussion points inform 2wT scale-up decisions.

It is made available under a CC-BY 4.0 International license .

357 First, while our results differ from what was previously reported in the 2022 2wT 358 RCT in South Africa(18), they provide an updated cost estimate for routine 2wT 359 implementation. The RCT costing analysis found that 2wT could save \$3.56 per client. In 360 this SWD, we suggest that enrolling 4,000 2wT participants per year in a district that 361 performs 10,000 VMMCs annually would only add a minimal \$0.06 per 2wT client, with 362 increased cost savings when a greater proportion of clients enroll. The difference in cost 363 savings between RCT and more routine SWD conditions is likely due to several key 364 implementation factors. First, the RCT did not include additional costs of maintaining the 365 2wT system, recurrent monthly technology fees, or equipment needed for systems 366 operation, which were included in this analysis. Second, the RCT estimated costs 367 separately in rural and urban areas, and found more cost savings in rural areas, while in 368 the SWD, the clients were predominantly urban. Lastly, the RCT included time-in-motion 369 observations to allocate time, and therefore cost, more accurately (e.g., client tracing 370 activities, additional clinic costs for visits (reception, clerk), an activity that we could not 371 undertake in this small, embedded costing study.

372 Second, personnel costs make up the largest proportion of 2wT-specific costs, 373 demonstrating the continued need for adequate staffing for mHealth interventions to 374 ensure quality implementation and monitoring. 2wT does not remove the need for VMMC 375 client follow-up, but rather dramatically improves the efficiency of care. By no longer 376 requiring in-person follow-up visits, 2wT reduces the time clinicians and staff at clinics 377 need to spend on unnecessary clinic reviews. However, clinician oversight is still needed 378 to monitor 2wT client healing and complete reviews for 2wT clients with desire or need 379 for in-person care. In the SWD, during routine VMMC client volume, a dedicated 2wT-

380 specific VMMC nurse spent an estimated 40% of their work time responding to clients 381 with concerns via text message and phone call, if desired, directing them to return to their 382 clinic for in-person follow-up. During high-enrolling campaign periods, a full time 2wT hub 383 clinician was needed with support from an auxiliary intern at each 2wT enrolling site to 384 complete critical activities like confirming 2wT enrollments on participant phones, alerting 385 VMMC teams for tracing or referral tasks, and reconciling paper to digital records. 2wT 386 makes VMMC follow-up more efficient and raises the quality of post-operative care when 387 implemented according to standard operating procedures. 2wT reduces, but does not 388 remove, the need for clinical oversight and quality care assurances. During scale-up, 389 personnel costs could be reduced by using a trained enrolled nurse, a lower category of 390 nurse, instead of a professional nurse, as with additional training they can offer the same 391 quality of follow up care.

392 Third, by using the activity-based costing method, we provide clarity on the 393 potential cost savings of 2wT while increasing the transparency around the costs of 394 scaling up mHealth interventions. The lack of data on costs, especially in scale-up, 395 remains a key barrier in implementing mHealth interventions, particularly in LMIC(9). By 396 separating the costs of implementation during the intensive phase of the SWD into 397 routine-administration and research-specific costs, we demonstrate the variation of cost 398 during the research-supported phase versus the cost to the funder while transitioning to 399 independent management. Referring to recommendations on the scope and 400 disaggregation of costs, we reported estimates using a micro-costing approach to 401 increase accuracy and separated costs by phase to delineate the long-term costs of 402 scale-up(9,19,20).

403 Our study had several limitations. First, the cost savings of 2wT compared to 404 routine in-person follow-up was estimated using data collected during the prior RCT, as 405 data on post-operative visits and client tracing was not collected during the SWD. 406 However, RCT tracing rates and time-motion data stemmed from both rural and urban 407 clinics operated by the same implementing partner, reducing bias in tracing and provider 408 time estimates. Second, the technology costs in 2wT changed over the study period; 409 however, these changes are typical in the lifecycle of mHealth technology, including 410 increasing monthly website-hosting or monthly data fees, indicating a challenge in costing 411 mHealth interventions (20). Finally, we likely underestimated the costs associated with 412 client tracing for both 2wT and routine clients. Due to lack of routine tracing data, we 413 calculated tracing costs for clients identified as LTFU, ignoring the maximum amount of 414 effort (3 phone calls and 3 home visits) that could have been undertaken for each. 415 Therefore, our estimate may underestimate 2wT cost savings as routine clients were 416 more likely to be LTFU.

417

418 **Conclusion**

Overall, evidence from this cost analysis of the 2wT approach in routine settings found that implementation would be cost-neutral to the payer with low enrollment and cost savings at scale. Combining with previous evidence that 2wT safeguards client safety while improving the quality of post-operative care, there are clear advantages to adoption of the opt-in 2wT approach for males who want to receive telehealth-based follow-up. Further scale-up would likely increase cost savings and dramatically reduce the burden of in-person reviews on clinics and clients.

It is made available under a CC-BY 4.0 International license .

426 427 Acknowledgements

The authors would like to thank the national and provincial Departments of Health of the Gauteng and North West; implementing partner, Right to Care, for enabling participation of the clinical teams; men who participated in the expansion study, and the Aurum Institute study implementation team for their dedication and skill in study implementation.

433

434 Funding

435 Research reported in this publication was supported by the National Institute of 436 Nursing Research (NINR) of the National Institutes of Health under award number 437 5R01NR019229, "Expanding and Scaling Two-way Texting to Reduce Unnecessary 438 Follow-Up and Improve Adverse Event Identification Among Voluntary Medical Male 439 Circumcision Clients in the Republic of South Africa." Statistical support was provided by 440 the University of Washington and its Fred Hutch Center for AIDS Research, a National 441 Institutes of Health (NIH)-funded program under award number AI027757 that is 442 supported by the following NIH Institutes and Centers: National Institute of Allergy and 443 Infectious Diseases, National Cancer Institute, National Institute of Mental Health, 444 National Institute on Drug Abuse, Eunice Kennedy Shriver National Institute of Child 445 Health and Human Development, National Heart, Lung and Blood Institute, National 446 Investigation Agency, National Institute of General Medical Sciences, and National 447 Institute of Diabetes and Digestive and Kidney Diseases. The content is solely the

It is made available under a CC-BY 4.0 International license .

- 448 responsibility of the authors and does not necessarily represent the official views of the
- 449 National Institutes of Health.
- 450

451 **Conflicts of Interest**

452 None declared.

It is made available under a CC-BY 4.0 International license .

453 **References**

454	1.	Farley TM, Samuelson J, Grabowski MK, Ameyan W, Gray RH, Baggaley R.
455		Impact of male circumcision on risk of HIV infection in men in a changing
456		epidemic context – systematic review and meta-analysis. J Int AIDS Soc.
457		2020 Jun 18;23(6):e25490.
458	2.	Luseno WK, Rennie S, Gilbertson A. A review of public health, social and
459		ethical implications of voluntary medical male circumcision programs for HIV
460		prevention in sub-Saharan Africa. Int J Impot Res. 2023 May;35(3):269–78.
461	3.	UNAIDS. Voluntary medical male circumcision — Steady progress in the
462		scaleup of VMMC as an HIV prevention intervention in 15 eastern and
463		southern African countries before the SARS-CoV2 pandemic [Internet].
464		Geneva, Switzerland; 2021 [cited 2024 Sep 4]. Available from:
465		https://www.unaids.org/en/resources/documents/2021/voluntary-medical-
466		male-circumcision-15-eastern-southern-african-countries
467	4.	Davis SM, Hines JZ, Habel M, Grund JM, Ridzon R, Baack B, et al. Progress
468		in voluntary medical male circumcision for HIV prevention supported by the
469		US President's Emergency Plan for AIDS Relief through 2017: longitudinal
470		and recent cross-sectional programme data. BMJ Open. 2018 Sep
471		1;8(8):e021835.
472	5.	Feldacker C, Murenje V, Barnhart S, Xaba S, Makunike-Chikwinya B,
473		Holeman I, et al. Reducing provider workload while preserving patient safety
474		via a two-way texting intervention in Zimbabwe's voluntary medical male

It is made available under a CC-BY 4.0 International license .

	circumcision program: study protocol for an un-blinded, prospective, non-
	inferiority, randomized controlled trial. Trials. 2019 Jul 23;20(1):451.
6.	Aboye GT, Simegn GL, Aerts JM. Assessment of the Barriers and Enablers of
	the Use of mHealth Systems in Sub-Saharan Africa According to the
	Perceptions of Patients, Physicians, and Health Care Executives in Ethiopia:
	Qualitative Study. J Med Internet Res. 2024 Mar 27;26(1):e50337.
7.	Feldacker C, Pienaar J, Wasunna B, Ndebele F, Khumalo C, Day S, et al.
	Expanding the Evidence on the Safety and Efficiency of 2-Way Text
	Messaging–Based Telehealth for Voluntary Medical Male Circumcision
	Follow-up Compared With In-Person Reviews: Randomized Controlled Trial
	in Rural and Urban South Africa. J Med Internet Res. 2023 May
	9;25(1):e42111.
8.	Feldacker C, Fabens I, Dong T, Moyo K, Makhele C, Phohole M, et al.
	Strengthening evidence for text-based telehealth in post-operative care: A
	pragmatic study of the reach and effectiveness of two-way, text-based follow-
	up after voluntary medical male circumcision in South Africa. PLOS One.
	2024 Nov 11; Forthcoming.
9.	Iribarren SJ, Cato K, Falzon L, Stone PW. What is the economic evidence for
	mHealth? A systematic review of economic evaluations of mHealth solutions.
	PLOS ONE. 2017 Feb 2;12(2):e0170581.
10.	Wagner TH, Yoon J, Jacobs JC, So A, Kilbourne AM, Yu W, et al. Estimating
	Costs of an Implementation Intervention. Med Decis Making. 2020 Nov
	1;40(8):959–67.
	 7. 8. 9.

It is made available under a CC-BY 4.0 International license .

498 11. Sant Fruchtman C, Mbuyita S, Mwanyika-Sando M, Braun M,	de Savigny D.
---	---------------

- 499 Cobos Muñoz D. The complexity of scaling up an mHealth intervention: the
- 500 case of SMS for Life in Tanzania from a health systems integration

501 perspective. BMC Health Serv Res. 2021 Apr 14;21(1):343.

- Labrique A, Vasudevan L, Weiss W, Wilson K. Establishing Standards to
 Evaluate the Impact of Integrating Digital Health into Health Systems. Glob
- 504 Health Sci Pract. 2018 Oct 10;6(Supplement 1):S5–17.
- 505 13. Feldacker C, Holeman I, Murenje V, Xaba S, Korir M, Wambua B, et al.
- 506 Usability and acceptability of a two-way texting intervention for post-operative
 507 follow-up for voluntary medical male circumcision in Zimbabwe. PLOS ONE.
 508 2020 Jun 16;15(6):e0233234.
- 509 14. Marongwe P, Wasunna B, Gavera J, Murenje V, Gwenzi F, Hove J, et al.

510 Transitioning a digital health innovation from research to routine practice:

511 Two-way texting for male circumcision follow-up in Zimbabwe. PLOS Digit

512 Health. 2022 Jun 15;1(6):e0000066.

- 513 15. Gold E, Mahler H, Boyee D. Overcoming Seasonality in Scaling Up Voluntary
 514 Medical Male Circumcision: A Case Study from Tanzania. In Strengthening
- 515 High Impact Interventions for an AIDS-free Generation (AIDSFree) Project.;

516 2015. p. 16.

517 16. Nxumalo CT, Mchunu GG. Circumcised men's perceptions, understanding
518 and experiences of voluntary medical male circumcision in KwaZulu-Natal,
519 South Africa. South Afr Fam Pract [Internet]. 2020 May 19 [cited 2024 Sep
520 24];62(2).

It is made available under a CC-BY 4.0 International license .

521	17.	Wilkinson T, Sculpher MJ, Claxton K, Revill P, Briggs A, Cairns JA, et al. The
522		International Decision Support Initiative Reference Case for Economic
523		Evaluation: An Aid to Thought. Value Health. 2016 Dec 1;19(8):921–8.
524	18.	Su Y, Mukora R, Ndebele F, Pienaar J, Khumalo C, Xu X, et al. Cost savings
525		in male circumcision post-operative care using two-way text-based follow-up
526		in rural and urban South Africa. PLOS ONE. 2023 Nov 16;18(11):e0294449.
527	19.	Gold HT, McDermott C, Hoomans T, Wagner TH. Cost data in
528		implementation science: categories and approaches to costing. Implement
529		Sci. 2022 Jan 28;17(1):11.
530	20.	Shukla R, Kapur A. Methods and Lessons From Costing a Large mHealth
531		Intervention at Scale in India. Front Public Health [Internet]. 2022 Jun 2 [cited
532		2024 Sep 5];10.

It is made available under a CC-BY 4.0 International license .

533 Supporting information

- 534 S1 Table. Costing tool for 2wT implementation. Modifiable Excel spreadsheet for 2wT
- 535 costing during stepped wedge expansion study and for additional scenario analysis.

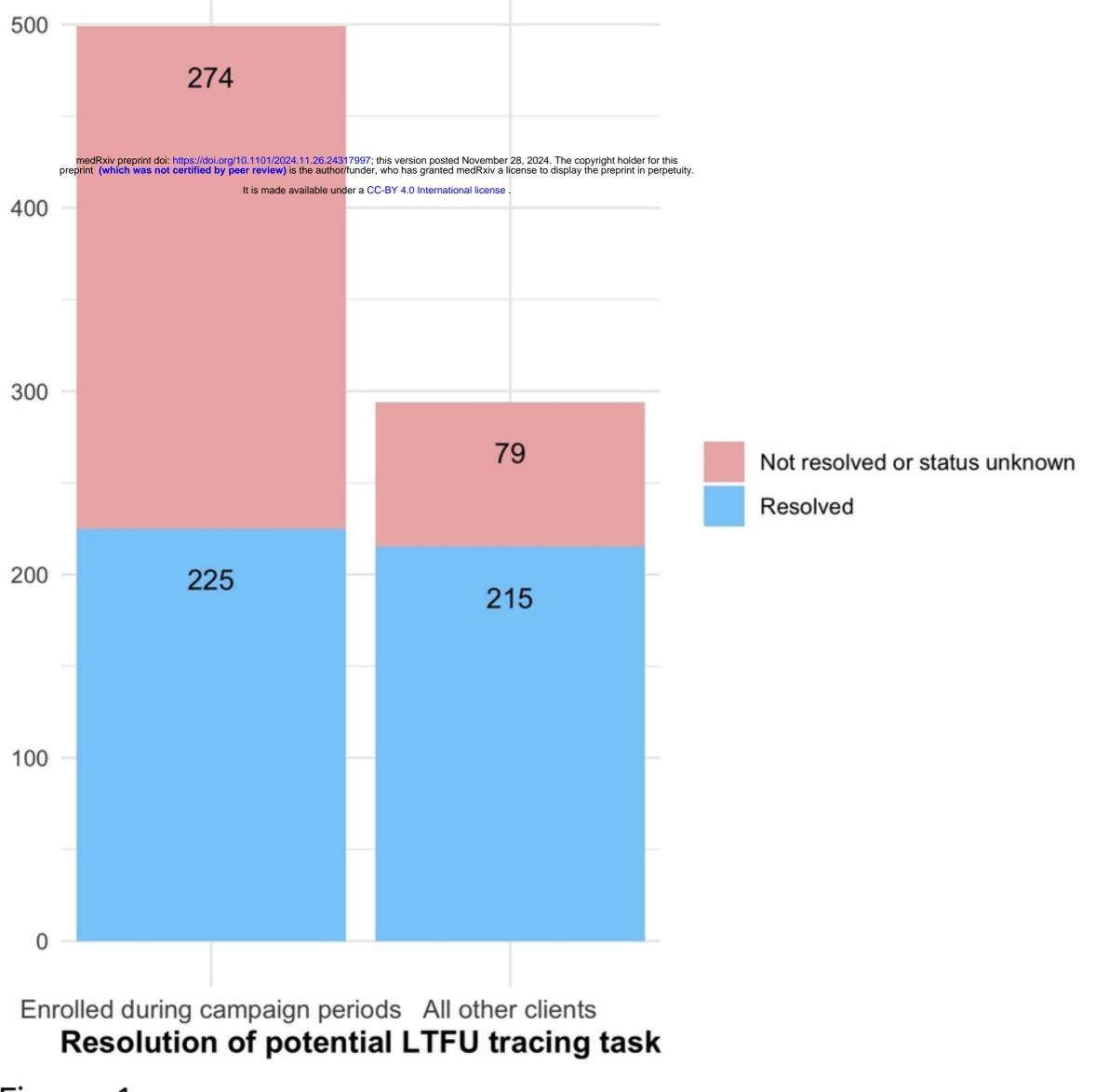


Figure 1

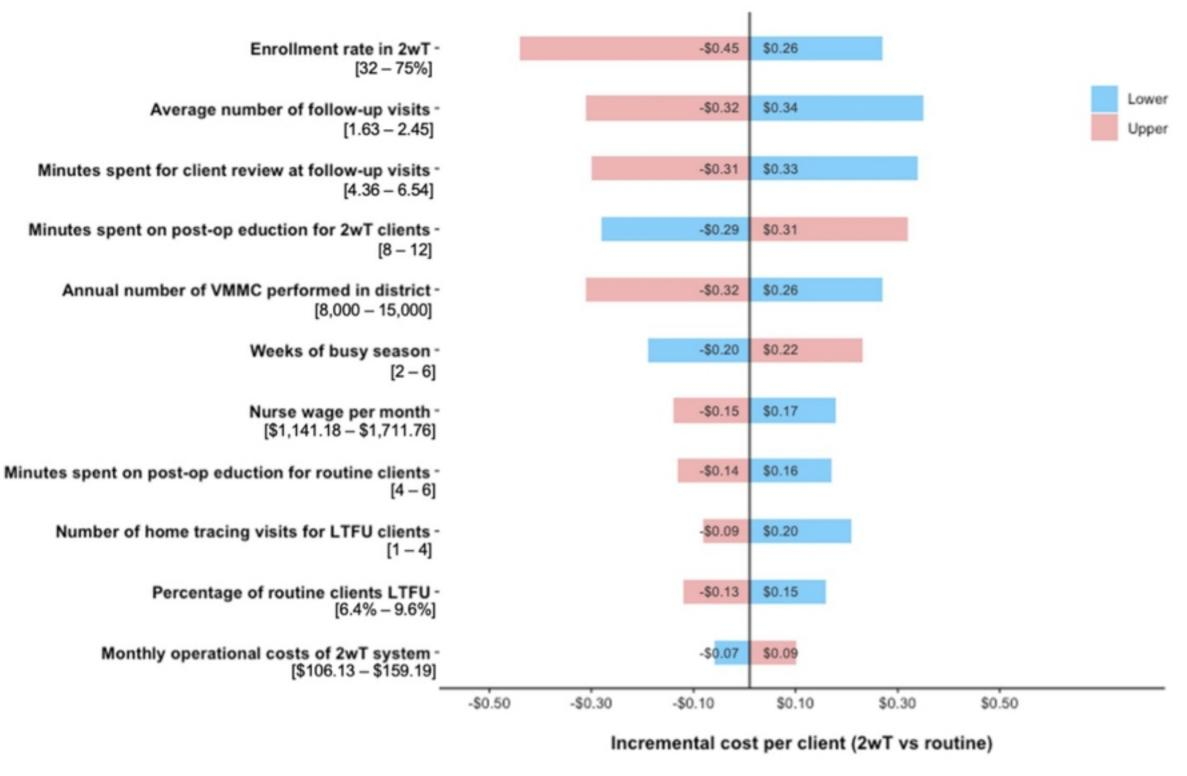


Figure 2