1	
2	
3	Global trends in occupational disease reporting: a systematic review
4	
5	Levina Chandra Khoe ^{1,2*} , Siti Rizny Fitriana Saldi ^{3¶} , Marsen Isbayuputra ^{2¶} , Muchtaruddin Mansyur ^{2&} ,
6	Virginia Wiseman ^{4&} , Augustine Asante ¹
7	
8	¹ School of Population Health, University of New South Wales, Sydney, Australia
9	² Department of Community Medicine, University of Indonesia, Jakarta, Indonesia
10	³ Center for Clinical Epidemiology and Evidence-Based Medicine, Cipto Mangunkusumo Hospital,
11	Jakarta, Indonesia
12	⁴ Kirby Institute, University of New South Wales, Sydney, Australia
13	
14	*Corresponding author:
15	Email: <u>l.khoe@unsw.edu.au</u> / <u>levina.chandra01@ui.ac.id</u>
16	ORCID: 0000-0002-2050-392X
17	
18	[¶] These authors contributed equally to this work.
19	^{&} These authors contributed equally to this work.

21

22

23 Abstract

24 Background

Disease reporting is often unreliable and faces many challenges, making it difficult to estimate the true burden of occupational diseases, defined as any disease that is caused by the work activity or environment. This study aimed to assess the global reporting and underreporting rate of occupational diseases, and to identify the factors affecting the underreporting of occupational diseases.

30

31 Methods

32 Following the Preferred Reporting Items for Systematic Reviews and Meta-Analysis 33 (PRISMA) guidelines, this study searched Medline (PubMed), CINAHL, EMBASE, Scopus, 34 Web of Science, WHO Institutional Repository for Information Sharing (IRIS) database, 35 Dimensions, and Google Scholar. We used search terms related to reporting and underreporting of occupational diseases or illnesses. The selected records were screened, and data extracted 36 37 using the Covidence software tool. Screening and quality assessment were conducted by two 38 independent researchers and finalized by a third researcher. The quality of the evidence was 39 assessed with the Mixed Methods Appraisal Tool. This study is registered on PROSPERO, 40 number CRD42023417814.

41 **Results**

42 A total of 121 studies from 29 countries were identified, all coming from high-income and
43 upper-middle-income countries. The incidence rate of occupational disease varied widely,

ranging between 1.71 to 1,387 per 100,000 employees yearly. The highest number of annual cases was reported in the agricultural sector (ranging from 33 to 6,431), followed by the health sector (146 to 5,508), and then the construction sector (264). Two studies evaluated rates of underreporting, which varied from 50% to 95%. The main factor contributing to underreporting was employee concerns about job security.

49 **Conclusions**

50 The results reveal a significant gap in the reporting of occupational diseases among high-51 income and low-middle-income countries. This review also identifies variations in reporting 52 mechanisms across different countries. Our findings highlight the need to establish a national 53 system for reporting occupational diseases that engages employers, employees, and 54 healthcare providers.

55

56 Introduction

57 In 2016, the World Health Organization (WHO) and the International Labour Organization 58 (ILO) produced the first joint estimates of the work-related burden of disease and injury. They 59 reported a total of 1.9 million deaths and a loss of 89.7 million disability-adjusted life years 60 (DALYs) attributable to 19 occupational risk factors (1). To prevent occupational diseases, 61 obtaining correct information on their prevalence is necessary. According to a global survey conducted by the WHO, about 93.5% of countries globally collect data on occupational 62 diseases and 68.5% of these maintain a national registry of occupational diseases and accidents 63 64 (2). The same survey also shows that about 87.2% of high-income countries (HICs) have national registries, and around 40.8% of low- and middle-income countries (LMICs) do not 65 66 have these registries. Even where national registries exist, the level of registration is reported

to be low, especially in LMICs (2). Concerns about incomplete registry data especially around
occupational risk factors has also been raised (3).

69

70 There are recognized challenges associated with the collection of occupational diseases data in 71 terms of population coverage, source of information, and coordination between multiple 72 authorities (3). Firstly, the population covered by reporting systems mainly includes employees working in the formal sector, excluding the self-employed, part-time workers, casual workers, 73 74 seasonal workers, and those in micro to small enterprises (4). These gaps in population 75 coverage result in underreporting, especially in LMICs, where more than two-thirds of the 76 population works in the informal sector (5). Secondly, to diagnose occupational disease, 77 physicians require robust evidence on the possible occupational origins and their level of 78 exposure (6, 7), which must be sourced from employers (8). Insufficient training in 79 occupational medicine for physicians has also been identified as one of the factors contributing 80 to the under-diagnosis of occupational diseases (9-11). Apart from human factors, some 81 occupational diseases require a long latency period before the appearance of first symptoms. 82 For instance, the latency period from exposure to carcinogenic substances for bladder cancer 83 is about 14 years, which makes it difficult to establish the link between exposure and disease 84 (12). Lastly, the responsibility to collect data on occupational diseases may be divided among 85 different organizations. In many countries, the Ministry of Health and the Ministry of Labour 86 often require this information for disease surveillance purposes and for developing 87 occupational health programmes. Employers and insurance agencies need the information for 88 workers' compensation schemes(13). Each organization may use different reporting 89 mechanisms, which could increase the complexity and fragmentation of documenting 90 occupational diseases(2).

92 Occupational disease reporting systems are important sources of information for understanding 93 disease patterns among workers in a country and for developing effective prevention 94 programmes. However, statistics on occupational diseases are often unreliable and remain 95 scarce in many countries, particularly in LMICs, where many workers have a higher risk of 96 developing occupational diseases (14). While all cases of occupational disease must be 97 reported by employees, employees, and/or physicians, many employees are unaware that their disease may be caused or worsened by the work environment (15, 16). Some may be aware but 98 99 choose not to report for fear of potential repercussions, including losing their jobs (17). Factors 100 that contribute to underreporting of occupational diseases might also originate from employers 101 who may not consider the employee's case as work-related. Additionally, there is a lack of 102 enforcement of occupational health and safety regulations in many countries. A lack of strictly 103 enforced sanctions on employers who fail to report confirmed or suspected occupational-104 related diseases to authorities has been documented in many countries (17-20).

105 Occupational diseases are often described using the "icebergs phenomenon" (21). This means 106 that most cases may be invisible or mistakenly diagnosed as non-occupational diseases. Thus, 107 the number of cases reported in many countries may be just the tip of the iceberg. While studies 108 have documented the burden of occupational diseases, there has been limited effort to explore 109 the global disease pattern and identify its reporting mechanisms. To our knowledge, no 110 systematic review exists on the global reporting of occupational diseases. This systematic 111 review aims to fill that gap by bringing together evidence on the reporting of occupational 112 diseases in both high-income countries and LMICs. The review covers all types of occupational 113 diseases. Occupational injuries or accidents are not included because they are more easily 114 recognized and better reported compared with most diseases. Our goal is to systematically 115 review the reporting and underreporting pattern of occupational diseases based on countries'

income status, industrial development, and types of occupational diseases. We also aim toidentify the factors affecting the underreporting of occupational diseases.

118

119 Methods

The protocol for this review was prepared according to the Center for Reviews and Dissemination (CRD) guidelines and registered on PROSPERO, under registration number CRD42023417814. The selection of studies followed the Preferred Reporting Items for Systematic Review and Meta-Analysis-Protocols (PRISMA) 2020 guidelines. The quality of the studies were assessed using the Mixed Methods Appraisal Tool (MMAT) (22). This study is registered on PROSPERO, number CRD42023417814.

126

127

128 Eligibility criteria

129 Studies were eligible for inclusion if they examined the reporting or underreporting of 130 occupational diseases at the country level. Eligible studies included cohort studies, cross-131 sectional studies or reports from national registries, national surveillance systems, workers' compensation schemes, or national voluntary reporting schemes. As this review focused on the 132 133 reporting system at the national level, studies at the district or province level were excluded. 134 All types of occupational diseases were included; however, occupational injuries or accidents 135 were excluded. Review articles, editorials, guidelines, case reports, and case series were also 136 excluded, as our focus was on empirical studies. Qualitative and mixed-methods studies were included to identify the factors underlying problems of underreporting. There were no 137 138 limitations on the date of publications and language. For non-English language articles, Google 139 Translate was used to screen titles and abstracts. These articles were kept in a separate folder140 but not included in the analysis, to avoid language bias when appraising the articles.

141

142 **Outcome**

143 Outcome measures include the number of reported occupational disease cases, the rate of reporting occupational diseases, the rate of underreporting or misreporting, the number of 144 occupational disease claims, the number of cases reported by physicians, employees or 145 146 employers. The underreporting rate is defined as the ratio between the number of non-reported cases and the total number of cases (reported and not reported). The rate of misreporting refers 147 to the ratio between the number of falsely reported cases and the total number of cases. 148 149 Reported cases were classified according to the countries' income status, industrial 150 development, and types of occupational diseases.

151

152 Data sources and search strategy

Searches were conducted for the following electronic databases: Medline (PubMed), CINAHL, EMBASE, Scopus, and Web of Science. Searches for eligible grey literature were carried out in the WHO Institutional Repository for Information Sharing (IRIS) database, Dimensions, and Google. Additionally, the reference lists of relevant articles were screened for titles and abstracts that include key terms.

158

We explored different possible terms related to reporting and underreporting of occupational diseases/illnesses including "report*", "underreport*", "misreport*", "surveillance", and "capture-recapture", and combined them with terms for occupational diseases ("occupational disease*", "occupational illness*", "work-related disease", "work-related illness"). The search strategy included a combination of Medical Subject Heading (MESH) terms and free text terms. These terms were combined with 'OR' and 'AND' Boolean operators. The full searchstrategy is provided in S1 Appendix.

166

167 Study selection

Studies obtained from different data sources were combined and duplicate records were removed using the Covidence systematic review software package. All records identified in the search were initially screened based on titles and abstracts. Then, we assessed the full text of selected studies according to the eligibility criteria. Study selection was performed by two independent investigators (LK and SR or LK and MI). Any disagreements were resolved through discussion with a third reviewer (SR or MI). The third reviewer was a person not involved in the study selection process.

175

176 **Data extraction**

177 A standardized form was developed for data extraction based on the review questions. 178 Extracted information included basic study details such as study design, country of origin, 179 study setting, year or timeframe for data collection, participant employment characteristics 180 (industrial sector, job type), and the outcome data (e.g., number of cases reported, reporting 181 rate). Additionally, the countries where the studies were conducted were stratified by income 182 status and region according to the World Bank classification (23). One reviewer (LK) extracted 183 the data, while a second reviewer (SR or MI) checked the data for accuracy and completeness. Any discrepancies between reviewers were resolved through consensus, or by involving a third 184 185 reviewer (SR or MI) to settle the disagreement in the data extraction process. Where essential 186 information was unclear or missing, the authors were contacted for clarification. Completed 187 data extraction forms were uploaded to the university's (University of New South Wales) One Drive account, which was accessible only to the reviewers. 188

189

190 **Quality assessment**

191 At least two reviewers (LK and SR or LK and MI) assessed and appraised the methodological 192 quality of the studies independently using Mixed Methods Appraisal Tool (MMAT) (22). The 193 types of studies assessed using MMAT include qualitative studies, quantitative randomized controlled trials, quantitative non-randomized studies, quantitative descriptive studies, and 194 195 mixed-method studies. Five criteria were used to assess the overall risk of bias for each study 196 type. Each criterion is given a rating of 'yes', 'no', or 'can't tell'. For every 'yes' answer, the 197 study was given a score of between 20 and 100, with 20 being the lowest and 100 the highest. 198 Any inconsistencies were resolved through discussion and included a third reviewer (SR or 199 MI), if necessary.

200

201 Analysis and data synthesis

202 The articles were categorized based on their content. Articles that included the number of 203 reported cases or incidence rate of occupational diseases were grouped into one folder and 204 analysed to address the primary objective, i.e., to estimate the global reporting and 205 underreporting rate of occupational diseases. Descriptive data from each reviewed study were 206 presented as narrative text or in tables. Due to the diversity in the characteristics of the studies. 207 conducting a meta-analysis was not possible. Thus, a narrative synthesis was performed for 208 this systematic review. A summary table showing the number of cases per year and incidence 209 of occupational diseases per 100,000 employees was presented. Where the incidence was 210 originally reported using a different denominator (e.g., per one million or one thousand employees), the number was adjusted to a denominator of per 100,000 employees. The results 211 212 were also classified based on the type of occupational diseases in each region, and the type of 213 occupational diseases in each industrial sector. In every study, we calculated the number of annual cases for each type of occupational disease by adding up the total cases and dividing by
the total number of years covered by the study to obtain the average number of cases per year.
The average number of cases per year in each study were summed up and then divided by the
total number of studies. For studies discussing the factors contributing to the underreporting of
occupational diseases, these articles were separated into a separate folder and analysed
thematically.

220

221 **Results**

222 Characteristics of included studies

223 From the searched databases, we identified 15,397 records. Of these, 6,885 duplicates were 224 removed. After title and abstract screening, the remaining 410 full-text articles were assessed 225 for eligibility. Of these 410 articles, 20 studies were in other languages; 3 German, 2 French, 226 4 Spanish, 2 Danish, 3 Polish, 2 Italian, 2 Norwegian, and 2 Chinese. A total of 289 studies 227 were excluded from the 410 because they did not meet the inclusion and exclusion criteria. 228 That left a total of 121 articles to be considered for final review, including 118 quantitative 229 studies and 3 qualitative studies. The study selection process is shown in Figure 1. These 121 230 studies covered 29 countries spread across all six geographical regions of the world (Africa, 231 Asia, Australia and Oceania, Europe, Northern America, and Latin America). The first study 232 was published in 1990 and the most recent in 2023. While only 15 studies were published in 233 the first 10 years between 1990 and 2000; the number of published articles remained stagnant 234 each year, at around 6 studies annually.

235

236 Fig 1. PRISMA flow diagram of study selection

238 The country with the highest number of publications on occupational diseases was the United 239 Kingdom (UK), which published 27 articles. Other top-producing countries included South 240 Korea and Finland, contributing 9 and 8 articles respectively. Denmark, Australia, and Canada 241 were the first countries to publish occupational disease studies between 1990 and 1996. All the articles included in this review were published in high-income and upper-middle-income 242 243 countries. Across geographical regions, Europe contributed the highest number of publications (95) while the regions of Latin America, Africa, and Australia had the least number of 244 245 publications; only two each. Of the 113 articles that assessed the rate of occupational disease 246 reporting, 47 studies used data sources from occupational health registries, 44 studies were 247 based on physician reports, 29 studies used data from workers' compensation claims, and the 248 rest gathered data from a variety of sources including cancer registries and labour surveys.

249

250 A total of 89 studies reported on specific occupational diseases, and the most commonly studied conditions were skin diseases (22 studies), cancer (16 studies), respiratory diseases (16 251 252 studies), musculoskeletal disorders (11 studies), occupational asthma (9 studies), infectious 253 diseases (7 studies), asbestos-related diseases (5 studies), mental illnesses (4 studies), hearing 254 damage or loss (4 studies), and other chronic conditions (1 study). About 15 studies 255 investigated more than one type of occupational disease. In terms of industry, the health sector 256 had the highest number of studies (10), followed by construction and/or manufacturing (9), 257 agriculture (7), mining and quarrying (3), and other sectors (2). A descriptive summary of the 258 studies included in this review is presented in Appendix 2 in the Supplementary Data section. 259

260 Quality of studies

The majority of the 121 studies (n=116) used a quantitative descriptive research design, followed by qualitative design (n=3), and quantitative non-randomized design (n=2). The

quality of the studies was appraised using MMAT with the highest score of 100. Studies that obtained high scores in terms of quality were qualitative studies, with 66.7% (n = 2) scored 100 and 33.3% (n=1) scored 80. Among the quantitative descriptive studies, most (81.9%) had an MMAT score of 80 or higher (n = 94). Only 7 studies (6.0%) scored 40 and 15 studies (12.9%) scored 60. There were only two quantitative non-randomized studies, one scoring 60 and the other scoring 80.

269

270 The remaining results are presented according to the study objectives, type of occupational 271 disease, and type of industrial sector. We separated those articles to be analysed for the primary 272 objective, i.e., to estimate the global reporting and underreporting rate of occupational diseases, 273 and the secondary objective of identifying the factors contributing to the underreporting of 274 occupational diseases. Nine articles were assessed for the secondary objective, and the rest 275 were analysed for the primary objective. One article was assessed for both objectives. Of the 276 113 articles assessed for the primary objective, only two examined underreporting patterns in 277 occupational diseases. Ninety-seven (97) of the 113 studies examined only a specific 278 occupational disease without considering the type of industrial sector. Meanwhile, there were 279 15 articles which discussed all types of occupational diseases among the general working 280 population. Figure 2 below describes the number of studies in each category.

281

Fig 2. Number of studies in each category based on study objectives, type of

283 occupational diseases and industrial sector

284

285 **Reporting patterns for occupational disease**

Data from 15 studies indicate that the number of cases of occupational diseases among the general working population globally ranged from 34 to 37,927 per year with an incidence rate

of between 1.71 to 1,387 per 100,000 employees per annum. Almost all the cases were reported 288 289 in the European region, except for one case that was reported in Asia. The highest rate of occupational disease incidence, as reported by general practitioners between 2006 and 2009, 290 291 was recorded in the UK. The lowest incidence was recorded in Greece, and it was based on data from workers' compensation claims. Three specific sectors: agriculture, healthcare, and 292 293 construction, reported all types of occupational diseases from skin diseases to cancer. The reported annual cases of occupational diseases ranged between 33 to 6,431 in the agricultural 294 295 sector; 146 to 5,508 in the healthcare sector, and 264 in the construction sector. Table 1 296 summarises the number of reported cases and incidence rate of occupational diseases in general 297 and specific working populations.

298

299 Table 1. Number of cases and incidence rate of occupational diseases

Author, year	Reported period	Country	Annual average	IR per 100,000				
	(year)		n of cases (min-	employees				
			max)					
All type of occupational diseases in all sectors								
Data type: physician's re	eport							
Cherry, 2000	1996-1999	UK	10,941	42				
Chen, 2005(a)	2002-2003	Scotland	2,022	86				
Chen, 2005(b)	2002-2003	UK, except	21,120	84				
		Scotland						
Hussey, 2008	2006-2007	UK	1,436	NA				
Hussey, 2010(a)	2006-2007	UK	1,436	NA				
Hussey, 2010(b)	2006-2007	UK	1,680	NA				
van der Molen, 2012	2009-2013	Netherlands	1,782	346 (330-362)				
Hussey, 2013(a)	2006-2009	UK	1,171	1,387				
Hussey, 2013(b)	2006-2009	UK	7,759	131				

Carder, 2014	2005-2007	GB	8,349	301
	2008-2010	GB	5,566	336
Money, 2015	2007-2012	GB	4,901	NA
		NI	557	NA
		ROI	161	NA
Data type: National Regi	stry			
Shih, 2003	2008-2021	Taiwan	2,038 (1,233-	NA
			2,791)	
Szeszenia-Dąbrowska,	2005	Poland	3,249	35
2006				
Vainauskas, 2010	1999-2008	Lithuania	928 (570-1,447)	64 (41-97)
Szeszenia-Dąbrowska,	1998-2011	Poland	5,035 (2,562-	50 (25-117)
2013			12,017)	
Oksa, 2019	1975, 2005, 2013	Finland	NA	253 (200-310)*
Data type: workers' comp	pensation claims			
Kraut, 1994	1989	Canada	37,927	28.2
Shih, 2003	2008-2021	Taiwan	752 (426-1,149)	NA
Kourouklis, 2009	2003-2007	Greece	34	1.7
All type of occupational of	liseases in a specific se	ctor		
Agriculture sector				
Stocks, 2010	2002-2008	UK	33 (19-46)	NA
Karttunen, 2013	1982-2008	Finland	352	NA
Szeszenia-Dąbrowska,	2000-2014	Poland	229 (141-340)	12.8 (5-14.6)
2016				
van der Molen, 2020	2004-2017	Italy	6431	1295
Samant, 2020	2007-2016	Norway	47 (26-66)	114 (68-169)
Health sector				
Walsh, 2005	2002-2003	UK	5508	NA
Zhou, 2017	2001-2014	GB	146	515

	Construction sector							
	Stocks, 2011	2002-2008	UK	264	NA			
)0 N	Note: IR= incidence rate; *In	cidence rate in the study wa	s measured in averag	e incidence rate per 10,0	00 employees, this number	has been		
)1 a	djusted to incidence per 100	,000 employees. UK= Unite	d Kingdom, GB= Gre	eat Britain; NI = Northern	n Ireland; RoI = Republic of	f Ireland;		
)2 N	JA= not available. Hussey, 2	2010(a)= cases reported by c	occupational physician	ns; Hussey, 2010(b)= cas	ses reported by general prac	titioners.		
•								

- 303 Hussey, 2013(a)= cases reported by general practitioners; Hussey, 2013(b)= cases reported by clinical specialists.
- 304

Reporting by type of disease 305

306 Occupational-related skin disease was the most reported condition in Europe (18 studies), 307 followed by respiratory diseases (13 studies), cancer (11 studies), musculoskeletal disorders (6 308 studies), asthma (6 studies), infectious diseases (4 studies), mental illnesses (4 studies), hearing 309 damage/loss (4 studies), and asbestoses (4 studies). Common occupational diseases reported 310 by countries in the European region (UK, Poland, and Finland) included allergic contact 311 dermatitis, irritant contact dermatitis, and contact urticaria as occupational diseases. However, 312 in other regions (Asia, Africa, and Australia), skin diseases were less likely to be studied 313 compared with other types of occupational diseases including musculoskeletal disorders, 314 infectious diseases, and cancer.

315

316 Occupational cancer was the second top disease commonly reported in Europe and Asia. The 317 following diagnoses were mostly reported in Europe: skin cancer (4 studies), mesothelioma (3 318 studies), sinonasal adenocarcinoma (2 studies), and laryngeal cancer (1 study). Many 319 occupational cancers reported in Asia were mesothelioma (South Korean studies), followed by 320 leukemia, and lung cancer (Chinese study).

321

The average number of reported cases of musculoskeletal disorders was highest in Europe and 322 323 Asia. Lower back pain was the most frequently reported diagnosis across all musculoskeletal 324 disorders in these two regions. Infectious diseases were also reported in Europe, Asia, and Africa, and were commonly found among healthcare workers. The types of infectious diseases reported among the general working population were diarrheal, scabies, and tuberculosis, while hepatitis B and hepatitis C were frequently found in healthcare workers. Table 2 presents the most reported occupational diseases in the general working population classified by region. We included only studies that reported the number of cases of occupational disease in the general working population.

331

332 Table 2. Most studied occupational diseases by region

Region	Type of occupational disease	n of studies	n of years	Average n of
			covered	annual cases
				(min-max)
Europe	Skin diseases	13	6.7 (1-14)	1,268 (290 –
				2,095)
	Respiratory diseases	6	4.6 (1-19)	1,580 (598 –
				3,217)
	Cancer	11	14.2 (3-36)	160 (4 - 754)
	Musculoskeletal disorders	5	5.6 (2-12)	1,653 (124 - 4,686)
	Asthma	5	6.6 (3-10)	335 (97 - 545)
	Infectious diseases	1	4	1,402
	Mental illnesses	3	6.2 (3-14)	2,788 (526 -
				4,709)
	Hearing damage/loss	2	6 (3-9)	350 (244 - 540)
	Asbestoses	3	23 (20-30)	58 (6 - 103)
Asia	Musculoskeletal disorders	3	13.3 (1-25)	4,537 (534-9,925)
	Cancer	3	16 (10-23)	47 (28 - 75)
	Infectious diseases	1	20	145
	Asthma	2	9.7 (6-15)	30 (14-39)
	Poisonings	2	6.3 (1.6-11)	645 (60-1,194)

	Asbestoses	1	10	7,736
	Skin diseases	1	1.6	68
Northern America	Skin diseases	1	1	4,289
	Poisonings	1	11	4,932
Latin America	Skin diseases	1	6	505
Africa	Asthma	1	2	113
	Respiratory diseases	1	2	1,530
	Tuberculosis	1	9	10
Australia	Cancer	2	14 (7-20)	182 (81-284)

333 Note: n of studies defined as number of studies reported that particular occupational disease in the region; n of years covered defined as the 334 average number of years of data collection from all studies; average n of annual cases defined as the average number of cases reported per 335 year, calculated by averaging the total number of cases divided by the number of years of each study. One study might investigate more than 336 one occupational disease and appear more than once in this table. Studies that reported other outcomes, e.g., incident rate, change of incident 337 rate, are not included in the table.

338

Reporting of occupational diseases by industrial sector 339

340 In our findings, most reports were from health sector, agricultural, construction, mining and 341 quarrying. Studies in the health sector were dominated by infectious diseases (n=7), particularly tuberculosis, hepatitis, and scabies. Three of the seven studies on infectious 342 343 diseases among healthcare workers were conducted in Germany, one in South Korea, one in 344 South Africa, one in the Czech Republic, and one in Great Britain. One study reported on work-345 related mental illnesses among healthcare workers. Nurses had a higher number of cases of work-related mental illness compared to doctors. The only study that reported skin disease in 346 347 healthcare workers was conducted in the Czech Republic. Allergic contact dermatitis, irritant 348 contact dermatitis, and contact urticaria were the most frequently reported cases in the 349 healthcare sector.

350

In the agricultural sector, we found only two studies: one analysed occupational dermatoses, and the other discussed non-melanoma skin cancers and actinic keratoses. The construction sector had only one study that reported on occupational cancer (i.e. malignant mesothelioma). Musculoskeletal disorders and hearing damage were reported among workers in the mining sector, while skin disease, asthma, and respiratory diseases were reported in the manufacturing sector. Table 3 presents commonly reported occupational diseases across the different industries.

358

359 Table 3. Most reported occupational diseases by industrial sector

Industrial	Type of occupational disease	n of studies	n of years	Average n of
sector			covered	annual cases
				(min-max)
Health	Infectious disease	3	8.7 (5-14)	80 (8 - 187)
	Tuberculosis	4	9 (5-16)	99 (12-291)
	Mental illnesses	1	4	239 (136-375)*
	Skin disease	1	13	42
Agriculture	Skin disease	1	8	13
	Cancer	1	6	34
Construction	Skin disease	1	10	28
	Asthma	1	1	1,031
	Respiratory disease	2	4 (1-10)	245 (4-414)
	Cancer	2	20 (13-26)	571 (480-661)
Mining and	Musculoskeletal disorder	1	12	123
quarrying				
	Respiratory disease	1	10	6,183
	Poisoning	1	10	295

360	Note: In this table, we included studies which focused on a specific industrial sector and reported the number of occupational disease cases.
361	Some studies investigated more than one type of occupational disease. Average number of cases per year is estimated by the total number of
362	cases per year divided by total number of studies. *The cases were reported by general practitioners, psychiatrists, and occupational physicians.
363	

364 Underreporting of occupational diseases

Only two studies investigated the underreporting of occupational diseases at the country level.
Both studies estimated a high underreporting rate of between 50% to 95%. One of the two
studies (Moreno-Torres 2018) reported the underreporting of all types of occupational diseases,
while Skov (1990) estimated the underreporting of occupational-related cancer among the
general working population (Table 4).

370

371 Table 4. Underreporting of occupational diseases

Author, year	Reported	Country	Type of	n cases	n of cases	Underreporting
	period		disease	reported	not	rate (%)
	(year)				reported	
Skov, 1990	1983-1987	Denmark	Cancer	78	178	50
Moreno-Torres,	2000-2015	Mexico	All	NA	NA	89 (82-95)
2018						

- 372
- 373

Factors affecting the underreporting of occupational diseases

We reviewed seven studies that investigated the underreporting of occupational diseases. Among these studies, one involved in-depth interviews with employees, another was an audit study of employers, and the remaining five were structured surveys targeting of different respondents including physicians, workers, and government representatives. A common theme across all studies was a concern among workers about the possible negative consequences related to job security when reporting occupational diseases. Alaguney et al (24) specifically

- 381 highlighted this concern among subcontracted workers and those employed without a legal
- 382 contract. Additionally, limited knowledge of the causal relationship between workplace risks
- 383 and diseases, as well as lack of awareness of the reporting systems, emerged as key factors
- influencing the underreporting of occupational diseases (Table 5).
- 385

Table 5. Factors contributing to the underreporting of occupational diseases

Author,	Country	Type of	Method	Type of	Contributing factors
year		OD		respondents	
Arnaud, 2010	France	All	Telephone study	Physicians	 Difficulties in diagnosing ODs Lack of knowledge of the reporting system
					 Perceived difficulties in the process of making a claim Concerns about employee job security
Parhar, 2011	Canada	Asthma	Postal survey	Pulmonologists	 Lack of knowledge of the reporting system Concerns about employee job security
Lysdal, 2011	Denmark	Hand eczema	Postal survey	Hairdressers	 Unaware of workplace risks and disease causation Perceived difficulties in the claiming process Lack of knowledge of the reporting system
Moldova, 2017	16 Eastern	All	Online survey	Official national representatives	• Employer's perceived as loss of revenue

	European				
					• Concerns about employee's jo
	countries				security
					• Improper monitoring by th
					authorities
Fagan,	US	All	Inspections	Employers	• Lack of supervision and training of
2017					the onsite medical unit
					• No clear structure and policies
					governing the onsite medical unit
Alaguney,	Turkey	All	Online	Physicians	• Employer's perceived as loss of
2020			survey		revenue
					• Concerns about employee's job
					security, in particular, those
					working as subcontractor and
					those without a legal contract
Cheng,	Taiwan	Asbestos	In-depth	Employees	• Unaware of workplace risks and
2022		-related	interviews		disease causation
		diseases			• Perceived difficulties in the
					claiming process
					• Lack of knowledge of the
					reporting system
					• Concerns about employee's job
					security

387

388

Discussion 389

390 This systematic review aimed to estimate the global reporting and underreporting of 391 occupational diseases and to identify factors that influence underreporting. The review 392 included 121 eligible studies, predominantly from high-income countries, with only two

393 articles from upper-middle-income countries, and none from lower-middle- and low-income 394 countries, illustrating the wide gap between high and low/middle-income countries in 395 occupational health research. Europe contributed the highest number of publications in 396 occupational health research; a trend that could be linked to the continent's high level of 397 industrialization. Historically, the first Industrial Revolution began in the United Kingdom in the 18th century and later spread to other countries (25). This rapid industrialization not only 398 399 changed the way businesses operate but also raised issues related to occupational health and 400 safety, prompting more industrialized countries to establish laws and regulations to improve 401 working conditions (25).

402

403 Despite these advances in high- and upper-middle-income countries, occupational health and 404 safety have remained a lower-priority subject in LMICs compared to other health issues such 405 as infectious diseases, non-communicable diseases, and malnutrition. Our study found the UK 406 to be the most active in contributing to the global evidence on occupational diseases, whereas 407 none of the LMICs included in this review reported the number of occupational disease cases. 408 What was most striking was the limited number of publications from China; despite being the 409 world's top manufacturing hub (26), we found only two articles on the topic published in 410 Chinese language, with none in English. A previous study identified only six studies on 411 occupational health conducted in LMIC between 1928 and 2019 (27). A key challenge for 412 many LMIC, aside from the gradual rise in industrialization, concerns data quality, 413 completeness, utilization, and limited supporting health information infrastructure (28, 29). 414 Despite having information systems in place, data in many LMICs are frequently reported 415 without accompanying policies or regulations that facilitate data sharing and communication 416 between stakeholders (30). Without a proper system for data collection and interoperability, 417 understanding the extent of occupational disease problems in these countries is difficult.

418

419 The working population in LMICs is larger than that of high-income countries (HICs) (31). 420 The United Nations World Population Prospects predicts that by 2030, the largest increases in 421 population will be in LMICs, while populations in HICs will remain relatively stagnant (32). 422 Most of the population in LMICs will be in the productive age group, in contrast to the aging 423 population in HICs. This demographic trend coupled with the growing industrialization in 424 some LIMCs, particularly China, necessitates the establishment of national surveillance 425 systems to prevent and monitor occupational diseases. These systems would require significant 426 investment in funding and human resources (33). They would also require strong political 427 support to make occupational health and safety one of the priority health concerns in LMICs 428 (34). To date, fewer LMICs compared to HICs, have ratified the 2002 Protocol to the 429 Occupational Safety and Health Convention, 1981 (No. 155), which was developed by the 430 International Labour Organization (ILO) (35).

431

432 Occupational disease data can be sourced from national registries, physician reports, 433 employers, employees, and workers' compensation claims. Our findings revealed that many 434 European studies were based on physician reports and/or national registries while in Asia the 435 studies relied more on data from worker compensation claims, and less on physician reports. 436 Reporting of occupational disease is often hindered by a lack of knowledge about workplace 437 risks and their causal relationship with diseases. Many employees have a low awareness of 438 occupational hazards and their health implications (15, 36). Utilizing information collected by 439 physicians could serve as an effective surveillance system, as physicians are better equipped to 440 recognize occupational diseases compared to employees or employees. As our results 441 demonstrate, the UK has an active surveillance system that utilizes reports from general practitioners, occupational physicians, and other medical specialists (rheumatologists, 442

443 pneumologists, audiologists, and infectious disease specialists). However, not all physicians 444 can easily diagnose occupational diseases due to factors because they had limited training in 445 diagnosing occupational diseases, they might give low priority in recording occupational 446 diseases, or they did not have enough time to identify the occupational hazards in the workplace 447 (37, 38).

448

449 Workers face various hazardous risks at their workplace, including exposure to chemical 450 substances, physical hazards, infections, noise, ergonomic stressors, and work stress. In the 451 health sector, we found that biological and psychosocial hazards dominated. This result aligns 452 with the findings of other studies showing that infectious diseases and mental illnesses are the 453 most frequently reported occupational diseases in the health sector (39). Tuberculosis, hepatitis 454 B, and hepatitis C are the most common health concerns among healthcare workers, consistent 455 with previous studies (40-43). In the agricultural sector, workers are exposed to physical, 456 ergonomic, biological, and chemical hazards. They are at risk of developing musculoskeletal 457 disorders, cancer, and dermatitis, as evident from our findings. In terms of the type of diseases according to the region, our study found that non-communicable diseases are the occupational 458 459 diseases commonly found in America and European countries while in the African region, 460 respiratory and infectious diseases are the most common. These findings align with the regional 461 epidemiology: in America and Europe, where more than 70% of the disease burden is non-462 communicable, whereas in Africa only 30% is non-communicable (44).

463

464

465 Strengths and limitations

466 Data sources were varied and provided little information on the coverage of the working467 population. There was significant heterogeneity in the methodologies used, particularly in

468 terms of the reporting systems, type of occupational diseases, and specific working population, 469 which restricted our ability to combine data. Consequently, a pooled prevalence of reporting 470 and underreporting of occupational diseases could not be generated using meta-analysis. We 471 included grev literatures, but non-English publications were not included in the analysis. Excluding non-English publications might have little impact on the conclusions(45, 46). 472 473 Nevertheless, few studies have evaluated the reporting and underreporting trends of occupational diseases using country-level data. To the best of our knowledge, this is the first 474 475 systematic review summarising the global evidence on the reporting of occupational diseases.

476

477 Conclusions

The evidence indicates a significant gap between high-income countries and LMICs in 478 479 occupational health research. Occupational diseases are primarily reported in highly developed 480 countries with established national reporting systems. Despite having a larger share of the 481 global working population, LMICs lack evidence on occupational diseases, making it difficult 482 to assess the magnitude of the occupational disease problem. Reporting mechanisms vary 483 substantially with different countries relying on different data sources including worker 484 compensation claims, disease registries, and physician reports. Our findings encourage policymakers, particularly in LMICs, to establish health information infrastructures for 485 486 occupational disease reporting that enable data sharing and interoperability between 487 stakeholders, including employers, employees, and physicians. Additionally, raising awareness 488 about occupational hazards and improving knowledge about occupational disease reporting are 489 crucial. LMICs would benefit from providing training to employers, employees, and healthcare 490 workers as part of any national awareness campaign.

Acknowledgements

- The authors would like to acknowledge University of New South Wales (UNSW) library for
- providing methodological guidance and access to scientific journals.

medRxiv preprint doi: https://doi.org/10.1101/2024.09.19.24314032; this version posted September 23, 2024. The copyright holder for this preprint (which was not certified by peer review) is the author/funder, who has granted medRxiv a license to display the preprint in

perpetuity. It is made available under a CC-BY 4.0 International license .

499 References

- 501 1. WHO/ILO. WHO/ILO joint estimates of the work-related burden of disease and injury,
- 502 2000-2016: global monitoring report. Geneva: World Health Organization and International 503 Labour Organization; 2021.
- 504 WHO. WHO Global Plan of Action on Workers' Health (2008-2017): Baseline for 2. 505 Implementation. Geneva: World Health Organization; 2013.
- 506 Difficulties of recording and notification of accidents and diseases in developing 3. 507 countries [press release]. 2019.
- 508 Organization IL. Challenges for the collection of reliable OSH data 2017 [cited 2022] 4. 509 21 November]. Available from: https://www.ilo.org/wcmsp5/groups/public/---ed protect/---510 protrav/---safework/documents/publication/wcms 546702.pdf.
- 511 Bonnet FV, Joann; Chen, Martha. Women and men in the informal economy: a 5. 512 statistical brief. Manchester; 2019.
- 513 6. Boschman JS, Brand T, Frings-Dresen MHW, van der Molen HF. Improving the 514 assessment of occupational diseases by occupational physicians. Occupational Medicine. 515 2016;67(1):13-9.
- 516 7. Verbeek J. When Work is Related to Disease, What Establishes Evidence for a Causal 517 Relation? Saf Health Work. 2012;3(2):110-6.
- 518 Rushton L. The Global Burden of Occupational Disease. Curr Environ Health Rep. 8. 519 2017;4(3):340-8.
- 520 Parhar A, Lemiere C, Beach JR. Barriers to the recognition and reporting of 9. 521 occupational asthma by Canadian pulmonologists. Can Respir J. 2011;18(2):90-6.
- 522 Spreeuwers D, de Boer AGEM, Verbeek JHAM, van Beurden MM, van Dijk FJH. 10. 523 Diagnosing and reporting of occupational diseases: a quality improvement study. Occupational 524 Medicine. 2008;58(2):115-21.
- 525 Cegolon L, Lange JH, Mastrangelo G. The Primary Care Practitioner and the diagnosis 11. 526 of occupational diseases. BMC Public Health. 2010;10(1):405.
- 527 12. Yamaguchi N, Tazaki H, Okubo T, Toyama T. Periodic urine cytology surveillance of 528 bladder tumor incidence in dyestuff workers. Am J Ind Med. 1982;3(2):139-48.
- 529 Khoe LC, Mansyur M, Wiseman V, Asante A. What explains the provision of health 13. 530 insurance by Indonesian employers? A trend analysis of the National Labour Force Survey 531 2018-2022. Health Policy and Planning. 2024;39(7):741-52.
- 532 14. Wu Y, Schwebel DC, Hu G. Disparities in Unintentional Occupational Injury Mortality 533 between High-Income Countries and Low- and Middle-Income Countries: 1990-2016. Int J 534 Environ Res Public Health. 2018;15(10).
- 535 Pilusa ML, Mogotlane MS. Worker knowledge of occupational legislation and related 15. 536 health and safety benefits. Curationis. 2018;41(1):e1-e6.
- 537 Rappin CL, Wuellner SE, Bonauto DK. Employer reasons for failing to report eligible 16. 538 workers' compensation claims in the BLS survey of occupational injuries and illnesses. 539 American Journal of Industrial Medicine. 2016;59(5):343-56.
- 540 Green DR, Gerberich SG, Kim H, Ryan AD, McGovern PM, Church TR, et al. 17. 541 Knowledge of work-related injury reporting and perceived barriers among janitors. Journal of 542 Safety Research. 2019;69:1-10.
- Boadu EF WC, Sunindijo RY. Challenges for occupational health and safety 543 18. 544 enforcement in the construction industry in Ghana. Construction Economics and Building.
- 545 2021;21(1):1-21.

546 19. Atusingwize E, Musinguzi G, Ndejjo R, Buregyeya E, Kayongo B, Mubeezi R, et al. 547 Occupational safety and health regulations and implementation challenges in Uganda. Arch 548 Environ Occup Health. 2019;74(1-2):58-65.

- 549 20.
- Joshi TK, Bhuva UB, Katoch P. Asbestos ban in India: challenges ahead. Ann N Y 550 Acad Sci. 2006;1076:292-308.
- 551 Rosenstock L CM, Fingerhut M. Occupational Health. In: Jamison DT BJ, Measham 21. 552 AR, et al, editor. Disease Control Priorities in Developing Countries. New York: The World
- 553 Bank & Oxford University Press; 2006.
- 554 Hong QN, Fàbregues S, Bartlett G, Boardman F, Cargo M, Dagenais P, et al. The Mixed 22. 555 Methods Appraisal Tool (MMAT) version 2018 for information professionals and researchers. 556 Education for Information. 2018;34:285-91.
- 557 Bank TW. World Bank Country and Lending Groups 2021 [Available from: 23. 558 https://datahelpdesk.worldbank.org/knowledgebase/articles/906519-world-bank-country-and-559 lending-groups.
- 560 Alaguney ME YA, Demir AU, Ergor OA. Physicians' opinions about the causes of 24. 561 underreporting of occupational diseases. Archives of Environmental & Occupational Health. 562 2020;75(3):165-76.
- 563 Freeman C, Louçã F, Freeman C, Louçã F. 153The British Industrial Revolution: The 25. 564 Age of Cotton, Iron, and Water Power. As Time Goes By: From the Industrial Revolutions to 565 the Information Revolution: Oxford University Press; 2002. p. 0.
- 566 R B. China is the world's sole manufacturing superpower: A line sketch of the rise 2024 26. 567 [updated 17 Jan 2024. Available from: https://cepr.org/voxeu/columns/china-worlds-sole-568 manufacturing-superpower-line-sketch-rise.
- 569 Courtice MN OA, Cherrie JW. Less Economically Developed Countries Need Help to 27. 570 Create Healthy Workplaces. Frontiers in Public Health. 2019;7.
- 571 28. Hoxha K, Hung YW, Irwin BR, Grépin KA. Understanding the challenges associated 572 with the use of data from routine health information systems in low- and middle-income countries: A systematic review. Health Information Management Journal. 2022;51(3):135-48. 573
- 574 Abdul-Rahman T, Ghosh S, Lukman L, Bamigbade GB, Oladipo OV, Amarachi OR, 29. 575 et al. Inaccessibility and low maintenance of medical data archive in low-middle income 576 countries: Mystery behind public health statistics and measures. Journal of Infection and Public 577 Health. 2023;16(10):1556-61.
- 578 O'Neil S, Taylor S, Sivasankaran A. Data Equity to Advance Health and Health Equity 30. 579 in Low- and Middle-Income Countries: A Scoping Review. DIGITAL HEALTH. 580 2021;7:20552076211061922.
- 581 31. King EM, Randolph HL, Floro MS, Suh J. Demographic, health, and economic 582 transitions and the future care burden. World Dev. 2021;140:105371.
- 583 32. United Nations Department of Economic and Social Affairs PD. World Population 584 Prospects 2022: Summary of Results United Nations; 2022.
- Witter S, Hamza MM, Alazemi N, Alluhidan M, Alghaith T, Herbst CH. Human 585 33. 586 resources for health interventions in high- and middle-income countries: findings of an 587 evidence review. Human Resources for Health. 2020;18(1):43.
- 588 Mills A. Health Care Systems in Low- and Middle-Income Countries. New England 34. 589 Journal of Medicine. 2014;370(6):552-7.
- 590 35. Protocol of 2002 to the Occupational Safety and Health Convention, 1981, (2002).
- 591 36. Geleta DH, Alemayehu M, Asrade G, Mekonnen TH. Low levels of knowledge and 592 practice of occupational hazards among flower farm workers in southwest Shewa zone, 593 Ethiopia: a cross-sectional analysis. BMC Public Health. 2021;21(1):232.
- 594 Gök AS, Yilmaz TE, Kasim İ, Şencan İ, Özkara A. Occupational Health and Disease 37. 595 Knowledge and Practices of Family Physicians. J Occup Environ Med. 2020;62(11):e625-e9.

- 596 38. Holness DL, Kudla I, Brown J, Miller S. Awareness of occupational skin disease in the 597 service sector. Occupational Medicine. 2016;67(4):256-9.
- 598 39. Vecchio D, Sasco AJ, Cann CI. Occupational risk in health care and research. Am J Ind 599 Med. 2003;43(4):369-97.
- 600 Mohanty A, Kabi A, Mohanty AP. Health problems in healthcare workers: A review. J 40. 601 Family Med Prim Care. 2019;8(8):2568-72.
- 602 O'Hara LM, Yassi A, Zungu M, Malotle M, Bryce EA, Barker SJ, et al. The neglected 41. burden of tuberculosis disease among health workers: a decade-long cohort study in South 603 604 Africa. BMC Infectious Diseases. 2017;17(1):547.
- 605 Kacem M, Dhouib W, Bennasrallah C, Zemni I, Abroug H, Ben Fredj M, et al. 42. 606 Occupational exposure to hepatitis C virus infection and associated factors among healthcare 607 workers in Fattouma Bourguiba University Hospital, Tunisia. PLoS One. 608 2022;17(9):e0274609.
- 609 Westermann C, Peters C, Lisiak B, Lamberti M, Nienhaus A. The prevalence of 43. 610 hepatitis C among healthcare workers: a systematic review and meta-analysis. Occupational and Environmental Medicine. 2015;72(12):880. 611
- 612 44. Vos T, Lim SS, Abbafati C, Abbas KM, Abbasi M, Abbasifard M, et al. Global burden 613 of 369 diseases and injuries in 204 countries and territories. 1990–:2019: a systematic analysis for the Global Burden of Disease Study 2019. The Lancet. 2020;396(10258):1204-22. 614
- 615 45. Dobrescu AI, Nussbaumer-Streit B, Klerings I, Wagner G, Persad E, Sommer I, et al.
- 616 Restricting evidence syntheses of interventions to English-language publications is a viable 617 methodological shortcut for most medical topics: a systematic review. Journal of Clinical 618 Epidemiology. 2021;137:209-17.
- 619 Nussbaumer-Streit B, Klerings I, Dobrescu AI, Persad E, Stevens A, Garritty C, et al. 46. 620 Excluding non-English publications from evidence-syntheses did not change conclusions: a
- 621 meta-epidemiological study. Journal of Clinical Epidemiology. 2020;118:42-54.
- 622

Supporting Information 623

- 624 S1 Appendix. Search strategies for electronic databases
- 625 S2 Appendix. Characteristics of included studies
- 626 S3 Appendix. Fig 1. PRISMA flow diagram of study selection
- 627 S4 Appendix. Fig 2. Number of studies in each category based on study objectives, type
- 628 of occupational diseases and industrial sector
- 629 S5 Appendix. Risk of bias assessment of quantitative descriptive studies using Mixed
- Method Appraisal Tool (MMAT) version 2018 630
- 631 S6 Appendix. Risk of bias assessment of quantitative non-randomized studies using
- 632 Mixed Method Appraisal Tool (MMAT) version 2018

- 633 S7Appendix. Risk of bias assessment of qualitative studies using Mixed Method
- 634 Appraisal Tool (MMAT) version 2018
- 635 S8 Appendix. Table 1. Number of cases and incidence rate of occupational diseases
- 636 S9 Appendix. Table 2. Most studied occupational diseases by region
- 637 S10 Appendix. Table 3. Most reported occupational diseases by industrial sector
- 638 S11 Appendix. Table 4. Underreporting of occupational diseases
- 639 S12 Appendix. Table 5. Factors contributing to the underreporting of occupational
- 640 diseases

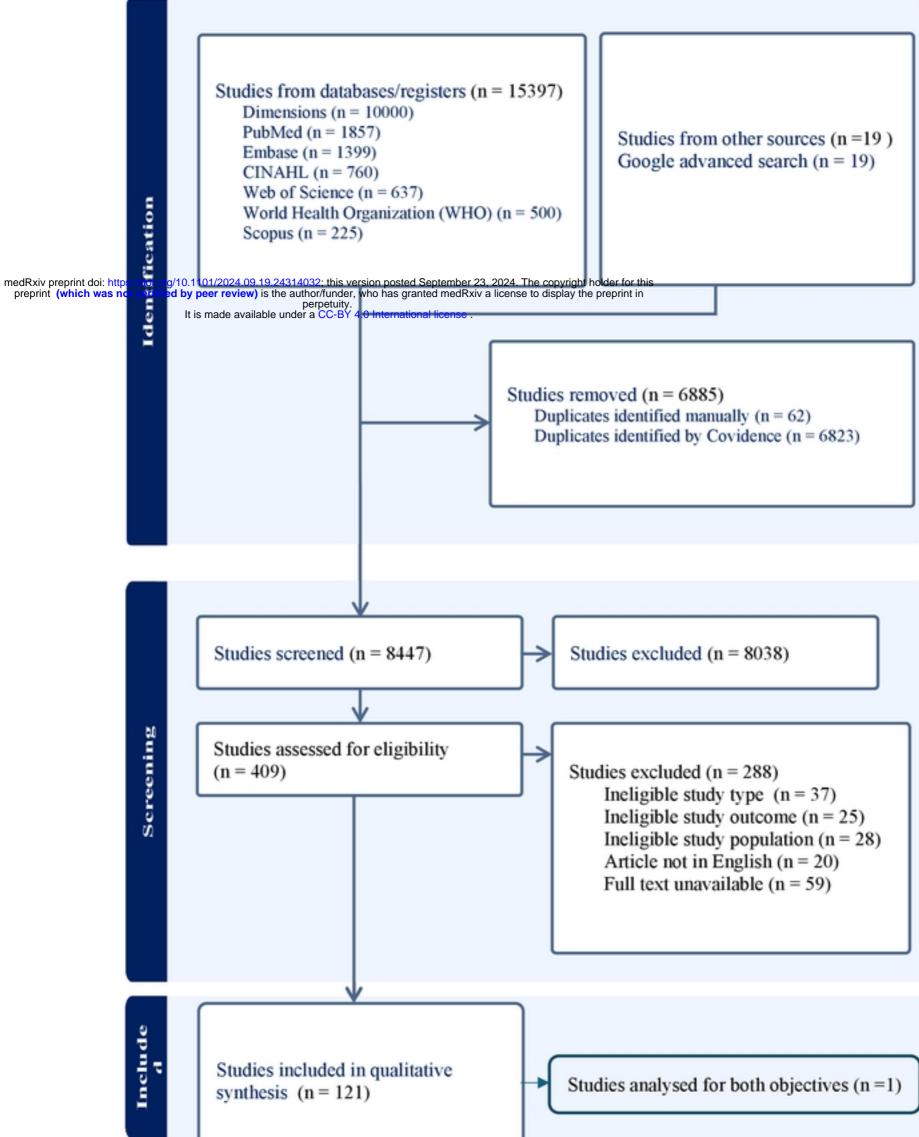
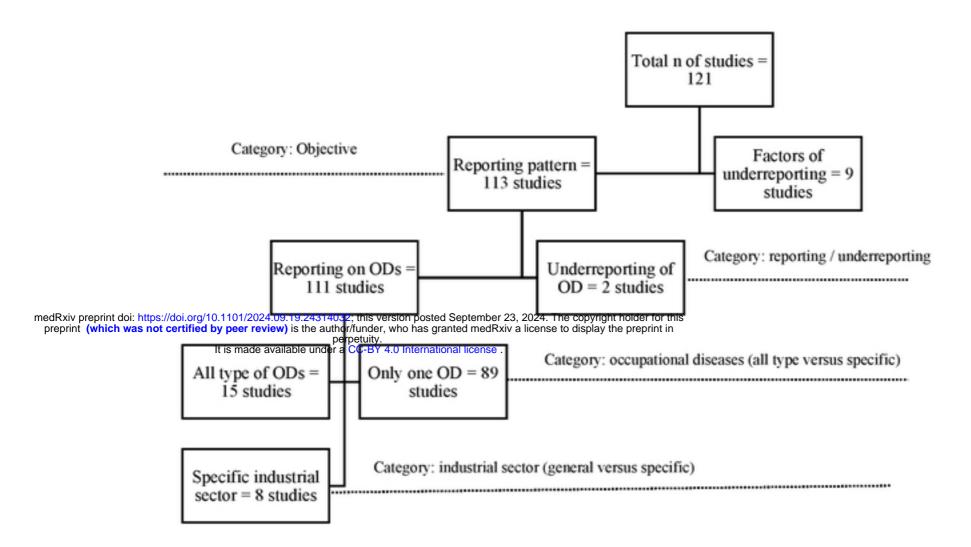



Fig 1. PRISMA flow diagram of study selection





diseases and industrial sector