Effectiveness and efficacy of long-lasting insecticidal nets for malaria control in Africa: Systematic review and meta-analysis of randomized controlled trials Dereje Bayisa Demissie¹, Getahun Fetensa Hirko¹, Tilahun Desta¹, Firew Tiruneh Tiyare²

1 Saint Paul's Hospital, Millennium Medical College, Addis Ababa, Ethiopia

2 Department of Epidemiology, Institute of Health, Jimma University, Jimma, Ethiopia

*Corresponding and principal author:

Dereje Bayissa Demissie (PhD, Associate Professor, St. Paul's Hospital Millennium Medical College, Addis Ababa 1271, Ethiopia, Email: dereje.bavissa@sphmmc.edu.et

Abstract

Background: Malaria, a parasitic disease that is transmitted by the bite of a female Anopheles mosquito, can also be contracted through exposure to infected blood products or congenitally. Long-lasting insecticidal nets have significantly reduced the malaria burden in the past decade and this malaria prevalence reduction has been achieved through the upgrading of pyrethroid long-lasting insecticidal nets (LLINs), but the reduction has stopped due to pyrethroid fast resistance. The World Health Organization (WHO) recommends new LLINs with two active ingredients for areas with malaria vectors resistant to pyrethroids. Malaria control in Africa faces threat from pyrethroid resistance, prompting the development of new long-lasting insecticidal nets (LLINs) with dual active ingredients to interrupt transmission in pyrethroidresistant areas. A study aimed to evaluate the effectiveness and efficacy of different mixtures of active-ingredient LLINs compared to standard pyrethroid LLINs against pyrethroid-resistant malaria vectors showed no reduction in the density of Mansonia spp. in the pyrethroid pyriproxyfen LLIN arm outdoors. Therefore, the objective of this systematic review and metaanalysis is to pool estimates of the effectiveness and efficacy of pyriproxyfen, chlorfenapyr, and piperonyl butoxide long-lasting insecticidal nets (LLINs) with pyrethroid-only LLINs for malaria control in African. This study also evaluated the effectiveness and efficacy of chlorfenapyr, and piperonyl butoxide long-lasting insecticidal nets compared to pyriproxyfen LLINs.

Method: The protocol was registered in PROSPERO with the protocol number: CRD42024499800. This review used Cochrane methodology to assess risk of bias and evaluate evidence quality. It included cluster randomized or prospective clinical trials comparing longlasting insecticidal nets (LLINs) of Pyriproxyfen, Chlorfenapyr, and/or Piperonyl Butoxide for malaria control (test arm) and pyrethroid-only standard LLINs (control arm) for malaria NOTE: This preprint reports new research that has not been certified by peer review and should not be used to guide clinical practice.

control. Three reviewers independently read each preprint or publication and extracted relevant data from individual studies. The search was conducted from 2000 to 2024, and meta-analysis was performed using Excel and STATA 17. The extracted data from eligible studies were pooled using the random effects model and expressed as a risk ratio (RR) with a 95% confidence interval (CI).

Result: A total of 11 cluster randomized controlled trials with 21,916 households, 1,145,035 people, and 34,327 children across all of the studies reporting sample size. This study found that the pooled prevalence of post-intervention malaria infection among children using chlorfenapyr, piperonyl butoxide, and pyriproxyfen long-lasting insecticidal nets was 25.58 per 100 children, 32.38 per 100 children, and 33.70 per 100 children, respectively, compared to the control group/pyrethroid-only long-lasting insecticidal nets of 40.84% per 100 children in Africa, which is higher in the control group.

The study found that the post-intervention pooled mean indoor vector density per household per night in the control group/pyrethroid-only long-lasting insecticidal nets was higher than in the intervention groups, with pyrethroid-only nets having the highest density at 8.04 per household per night, compared to other insecticidal nets (7.74 per 100 households in pyriproxyfen, 5.53 per 100 households in chlorfenapyr, and the lowest 1.9 per 100 households per night in piperonyl butoxide) in Africa.

The study determined that the post-intervention pooled sporozoite rate per mosquito in the control group/pyrethroid-only long-lasting insecticidal nets was almost two to three times higher than in the intervention groups, with pyrethroid-only nets having the highest sporozoite rate per mosquito at 227 per 100 anopheles, compared to other interventional long-lasting insecticidal nets (165 per 100 anopheles in pyriproxyfen, 172 per 100 anopheles in piperonyl butoxide, and the lowest 79 per 100 anopheles in chlorfenapyr) in Africa.

A meta-analysis found that pyriproxyfen (PPF) long-lasting insecticidal nets (LLINs) effectively reduce indoor vector density by 1%, entomological inoculation rate by 7%, and sporozoite rate of malaria parasites by 15% compared to pyrethroid-only LLINs in Africa, despite no significant difference in malaria infection, case incidence, and anemia reduction among children.

The study found that piperonyl butoxide (PBO) long-lasting insecticidal nets (LLINs) are highly effective and efficacious in reducing malaria infection by 1%, case incidence by 2%, and anaemia by 3% among children, as well as reducing indoor vector density by 3%, the mean entomological inoculation rate by 12%, and the sporozoite rate by 10% in Africa as compared to pyrethroid-only LLINs in Africa.

The study found that chlorfenapyr (CFP) long-lasting insecticidal nets (LLINs) are highly effective and efficacious in reducing malaria infection by 1%, case incidence by 1%, and anaemia by 4% among children, as well as reducing indoor vector density by 4%, the inoculation rate by 23%, and the sporozoite rate by 9% in Africa as compared to pyrethroid-only LLINs in Africa.

The study compared the effectiveness and efficacy of chlorfenapyr (CFP) and pyriproxyfen long-lasting insecticidal nets in Africa. Results showed that CFP nets were highly effective, and efficacious in reducing malaria infection, case incidence, indoor vector density, inoculation rate, and sporozoite rate by 1%, 15%, and 7%, respectively, compared to pyriproxyfen nets long-lasting insecticidal nets for malaria control in Africa.

The evidence evaluating the effectiveness and efficacy of piperonyl butoxide (PBO) compared with pyriproxyfen long-lasting insecticidal nets found that piperonyl butoxide (PBO) long-lasting insecticidal nets (LLINs) are highly effective and efficacious in reducing malaria infection by 0.0%, case incidence by 2% among children, indoor vector density by 4%, inoculation rate by 5%, and sporozoite rate by 1% in piperonyl butoxide (PBO) as compared to pyriproxyfen long-lasting insecticidal nets for malaria control in Africa. Critical appraisal of individual randomized control trials revealed that 100% of the studies scored high quality, and Cochrane methodology was used to assess the risk of bias and evaluate evidence quality, which was graded as high. This research provides a very good indication of the likely effect. The likelihood that the effect will be substantially different is low.

Conclusion: This generated evidence was evaluated the effectiveness and efficacy of pyriproxyfen, chlorfenapyr, and piperonyl butoxide long-lasting insecticidal nets against the pyrethroid-only LLINs.

This study found that PYR-only LLINs (control arm) had higher pooled prevalence of malaria infection, case incidence, anaemia, mean indoor vector density, inoculationrate, and sporozoite rate as compared to intervention group (PPF, CFP, and PBO LLINs

The evidence generated from this meta-analysis reveals that pyriproxyfen (PPF) long-lasting insecticidal nets (LLINs) have no significant difference in malaria infection, case incidence, or anemia reduction among children as compared to pyrethroid-only LLINs. However, this study found that Pyriproxyfen (PPF) LLINs effectively and efficaciously reduce indoor vector density, entomological inoculationrate, and sporozoite rate of malaria parasites compared to pyrethroid-only LLINs.

The study found that chlorfenapyr (CFP) and piperonyl butoxide (PBO) long-lasting insecticidal nets (LLINs) are highly effective and efficacious in reducing malaria infection, case incidence, and anaemia among children, as well as reducing indoor vector density, inoculation rate, and sporozoite rate in Africa as compared to pyrethroid-only LLINs.

The evidence generated found that piperonyl butoxide (PBO) long-lasting insecticidal nets effectively and efficaciously reduce indoor vector density, entomological inoculation rate, and sporozoite rate of malaria parasites compared to Pyriproxyfen (PPF) LLINs, but no significant difference was found in malaria infection reduction among children who use piperonyl butoxide (PBO) versus Pyriproxyfen (PPF) long-lasting insecticidal nets in Africa.

The study found that chlorfenapyr (CFP) long-lasting insecticidal nets (LLINs) are highly effective and superiorly efficacious in reducing malaria infection, case incidence, and anemia among children, as well as reducing mean indoor vector density, mean entomological inoculation rate, and sporozoite rate compared to pyriproxyfen (PPF) long-lasting insecticidal nets (LLINs) in Africa. Therefore, policymakers and health planners should give a great deal of emphasis on addressing the effectiveness, efficacy, and resistance management of long-lasting insecticidal nets (LLINs) as part of their current public health agenda to eliminate malaria.

Keywords: Effectiveness, efficacy, long-lasting insecticidal nets, Pyriproxyfen, Chlorfenapyr, Piperonyl Butoxide pyrethroid-only malaria control Africa

Introduction

Over the past 20 years, significant investment in long-lasting insecticidal nets, indoor residual spraying, and artemisinin-based therapies has led to the averted of 1.5 billion malaria cases and 6.6 million deaths (1). Long-lasting insecticidal nets (LLINs) are the foundation of malaria control but resistance of mosquito vectors to pyrethroids threatens their effectiveness (2). The World Health Organization (WHO) reported that vector resistance to insecticides has been observed in 88 malaria endemic countries from 2010 to 2020(3). Globally, resistance to pyrethroids was 64% of sites reporting resistance and with high intensity resistance was detected in 27 countries and 293 sites. Monitoring of insecticide resistance has been adjusted to align with new procedures, including new discriminating concentrations and procedures for chlorfenapyr, clothianidin, transfluthrin, flupyradifurone, and pyriproxyfen (3). Pyrethroid (PY) long-lasting insecticidal nets (LLINs) are the primary malaria control method in sub-Saharan Africa, contributing significantly to the decline in malaria morbidity and mortality. However, the rapid spread of PY resistance in vector populations has hindered the stagnation of this decline (4).

Long-lasting insecticidal nets (LLINs) effect may vary based on type of vector of mosquito species(5). Malaria prevalence reduction has been undertaken by the up grading of pyrethroid long-lasting insecticidal nets (LLINs), however, the decrement of malaria burden stopped which may related with pyrethroid fast resistance (6). World health Organization described as piperonyl butoxide(PBO) LLINs are more effective against malaria than non-PBO LLINs in case of resistance to pyrethroids is high (2). Evidences are indicating that outdoors, no reduction in the density of Mansonia spp was observed in the pyrethroid pyriproxyfen LLIN arm(7).

Malaria control in sub-Saharan Africa faces threat from pyrethroid resistance, prompting the development of new long-lasting insecticidal nets (LLINs) with dual active ingredients to interrupt transmission in pyrethroid-resistant areas (3). A randomize control trial study found that Chlorfenapyr pyrethroid LLINs were the most effective intervention against the main malaria vector, a funestus sl, over three years of community use. Piperonyl-butoxide pyrethroid LLINs had a sustained effect for two years. The other vector, an arabiensis, was not controlled by any LLINs. Additional vector control tools and strategies are needed for further malaria

transmission reduction (8). A study in Southern Mali found that deltamethrin + PBO LLINs reduced An. gambiae sporozoite rates during high malaria transmission seasons, but no improvement in parity rates or indoor resting densities. Combination nets may be more effective in areas with mixed function oxidases (9).

New long-lasting insecticidal nets (LLINs) combining insecticide mixtures with various modes of action could potentially regain malaria control in sub-Saharan Africa following resurgence in transmission. A randomized control trial study found that chlorfenapyr-pyrethroid LLINs provided greater protection from malaria than pyrethroid-only LLINs over two years in areas with pyrethroid-resistant mosquitoes but Pyriproxyfen-pyrethroid LLINs provided protection similar to pyrethroid-only LLINs. The study confirms the importance of chlorfenapyr as an LLIN treatment for malaria control in pyrethroid-resistant areas (10). However, more active ingredients are needed for long-term resistance management and effective vector control strategies.

A cluster-randomised controlled trial in southern Benin found that chlorfenapyr-pyrethroid LLINs provided greater protection from malaria over two years than pyrethroid-only LLINs in areas with pyrethroid-resistant mosquitoes. However, Pyriproxyfen-pyrethroid LLINs provided similar protection with pyrethroid-only LLINs. The study confirms the importance of chlorfenapyr as an LLIN treatment for malaria control, but further investigation is needed for effective vector control strategies (10). Another a third-year post-distribution secondary analysis of a cluster randomised controlled trial in southern Benin found that the pyriproxyfenpyrethroid LLIN group did not provide superior protection against malaria cases compared to the standard LLIN group, and the chlorfenapyr-pyrethroid LLIN group also did not offer superior protection against malaria cases or infections (11). A cluster randomized trial in Tanzania found that malaria incidence was consistently lower in too-torn PBO-PY LLIN and Chlorfenapyr-PY LLIN compared to intact PY-only LLIN during the first year of follow-up. In year 2, incidence was only significantly lower in intact Chlorfenapyr-PY LLIN compared to intact PY LLIN (12). A systematic review and meta-analysis found that chlorfenapyrpyrethroid insecticide-treated nets are more effective in reducing malaria case incidence and parasite prevalence than pyrethroid-only ITNs. However, only chlorfenapyr-pyrethroid ITNs showed a reduction in these outcomes compared to pyrethroid-PBO ITNs (13). Hence, researchers have followed several approaches to systematically measure the processes of different long-lasting insecticidal nets (LLINs) effectiveness and efficacy for malaria control. These inconsistent approaches to measuring the effectiveness and efficacy of long-lasting

insecticidal nets (LLINs) pose challenges to programmers and policymakers. Hence, it is important to obtain a pooled estimate of the effectiveness and efficacy of long-lasting insecticidal nets (LLINs) by comparing different long-lasting insecticidal nets (LLINs) over a range of 6 months to 36 months post-interventions distribution of long-lasting insecticidal nets (LLINs). However, to the best of our knowledge, no systematic review or meta-analysis has been conducted to estimate the pooled effectiveness and efficacy of long-lasting insecticidal nets (LLINs). Therefore, considering the scarcity of evidence on the effectiveness and efficacy of pyriproxyfen, chlorfenapyr, and piperonyl butoxide long-lasting insecticidal nets (LLINs) with pyrethroid-only LLINs for malaria control, therefore, this study aimed to fill this evidence gap. Hence, programmers and policymakers rely on the evidence from their businesses. Furthermore, researchers can gain insights into another research question to further study longlasting insecticidal nets (LLINs). This systematic review and meta-analysis aimed to enable governments, policymakers, health professionals, and populations at risks of malaria infections to inform themselves about the importance of effectiveness and efficacy long-lasting insecticidal nets (LLINs) and to evaluate changes and trends in the effectiveness and efficacy of pyriproxyfen, chlorfenapyr, and piperonyl butoxide long-lasting insecticidal nets (LLINs) with pyrethroid-only LLINs and the study also compares the effectiveness of chlorfenapyr and piperonyl butoxide LLINs compared to pyriproxyfen LLINs for malaria control over time.

The objectives of this review were

To conduct a systematic review of long-lasting insecticidal nets (LLINs) effectiveness and efficacy for malaria control

To conduct a meta-analysis to pooled estimates of the effectiveness and efficacy of pyriproxyfen, chlorfenapyr, and piperonyl butoxide long-lasting insecticidal nets (LLINs) with pyrethroid-only LLINs for malaria control in Africa.

To compare the effectiveness and efficacy of pyriproxyfen, chlorfenapyr, and piperonyl butoxide LLINs with pyrethroid-only LLINs for malaria control in Africa.

To evaluate the effectiveness and efficacy of chlorfenapyr and piperonyl butoxide long-lasting insecticidal nets compared to pyriproxyfen LLINs for malaria control in Africa.

Methods: The protocol of this systematic review and meta-analysis was registered in PROSPERO on January24, 2024 (registration number: CRD42024499800). Available from: <u>https://www.crd.york.ac.uk/prospero/display_record.php?ID=CRD42024499800</u>. This systematic review used Cochrane methodology for systematic reviews of interventional studies to assess risk of bias and evaluate evidence quality (14). The analysis, interpretation, and reporting included a risk of bias assessment using the Cochrane Risk of Bias tool, which assigns studies as having a low, unclear, or high risk of bias. Quality of evidence and strength of recommendation were based on the Grades of Recommendation, Assessment, Development, and Evaluation (GRADE) approach, which involves consideration of methodological quality, directness of evidence, heterogeneity, precision of effect estimates, and publication bias (15).

Literature search strategy:

A systematic literature search was done to identify relevant articles from online databases PubMed, MEDLINE, Embase, and the Cochrane Central Register of Controlled Trials' database (CENTRAL) for retrieving randomized control trials comparing the effectiveness and efficacy of pyriproxyfen, chlorfenapyr, and piperonyl butoxide long-lasting insecticidal nets (LLINs) compared with pyrethroid-only LLINs for malaria control in Africa. The studies were searched from the following databases, without restriction on the date of publication among all age groups and children aged 5 years or younger were eligible to receive interventions of longlasting insecticidal nets (LLINs): MEDLINE, Hinari, Scopes, PubMed CINAHL, PopLine, MedNar, Embase, the Cochrane Library, JBI Library, Web of Science, and Google Scholar and reference list of selected articles were also screened for identifying additional potentially eligible studies. Example of search string in PubMed: ((((((((((((((()) ("cost-effectiveness analysis" [MeSH] OR "cost effectiveness AND against ("malaria" [MeSH]] AND pyriproxyfen "[MeSH] OR, chlorfenapyr "[MeSH] OR, and piperonyl butoxide longlasting insecticidal nets (LLINs) "[MeSH] OR dual-active-ingredient AND longlasting AND insecticidal AND "nets AND LLINs AND (compared pyrethroid-only AND LLINs or (bednet OR bednets OR insecticide treated net OR insecticide treated nets OR insecticide treated bednet OR insecticide treated bednets OR insecticide treated bed net OR insecticide treated bed nets OR itn s OR itn OR itns OR llin* OR long-lasting insecticidal net OR long lasting insecticidal nets OR long lasting insecticide net OR long lasting insecticide nets OR mesh OR meshes OR net OR nets OR netting) Or Insecticides, Pyrethrins Piperonyl Butoxide)))))) (Supplementary File searching annex).

Study eligibility: This review included randomized control trials or cluster randomized control trials or prospective clinical trials comparing long-lasting insecticidal nets (LLINs) of Pyriproxyfen, Chlorfenapyr, and/or Piperonyl Butoxide for malaria control (test arm) and pyrethroid-only standard LLINs (control arm) for malaria control. The study involved all studies including children aged 6 months to 14 years, permanently residing in a selected household, and an adult caregiver using long-lasting insecticidal nets (LLINs) for malaria control.

Participants/ peoples: Studies conducted in adults and children who are residents of a region with ongoing malaria transmission and have been provided with long-lasting insecticidal nets (LLINs)-treated net in Africa were eligible for this review.

Study design. Only cluster randomised and non-randomised cluster-controlled studies that included more than one cluster per arm were considered for this review. Non-randomised controlled study designs were only considered for inclusion when there was a comparison/ control group present. There were no exclusion rules based on any buffer period (i.e., when participants act as their own controls) or length of intervention or timing of measurement of outcomes. All observational studies and modelling studies were excluded.

Intervention(s)

The interventions of interest are all studies assessed the effectiveness or efficacy of pyriproxyfen, chlorfenapyr, and piperonyl butoxide long-lasting insecticidal nets (LLINs) compared to the standard care (Pyrethroid-only long-lasting insecticidal nets (LLINs) for malaria control in context of Africa

Comparator(s)/control

The standard care of Pyrethroid-only long-lasting insecticidal nets (LLINs) treated for malaria control in context of Africa

Main outcome(s)

The selection of outcome measures for this systematic review was based on the outcomes of long-lasting insecticidal nets (LLINs) for malaria control effectiveness and efficacy in terms of reducing and prevented malaria infection prevalence in selected children, anaemia prevalence in children aged 6 months to 4 years, entomological characteristics (mean indoor vectors per household per night, mean entomological inoculation rate per household per night), malaria case incidence in children (aged 6 months to 10 years, vector density, and sporozoite rate. Which were estimated by the total number of efficacy and effectiveness against malaria, insecticide resistance and malaria prevalence who have pyrethroid-only LLINs used standard treatment divided by a total number of patients multiplied by 100. The additional variable will

be the factors associated with efficacy, effectiveness against malaria, and malaria prevalence, which will be reported as risk difference based on the binary outcome from the original studies.

Operational definition of outcomes

The primary outcome was the prevalence of malaria infection (positive rapid diagnostic test) in children aged 6 months to 14 years at 24 months post-intervention (distribution of LLINs); secondary comparisons of this outcome were made at 12 and 18 months.

Malaria infection incidence–Defined as parasitaemia with or without symptoms, over a population at risk or person-time. Detected through passive or active surveillance.

Secondary outcomes were the incidence of malaria cases (temperature $\geq 37.5^{\circ}$ C or fever within 48 h and positive rapid diagnostic test) in children aged 6 months to 10 years, measured over 24 months of follow-up; Incidence of severe disease–Defined as hospitalisation with parasitaemia, over a population at risk or person-time.

Malaria case incidence rate–Defined as [malaria] symptoms plus [malaria] parasitaemia, over a population at risk or person-time.

The primary malaria transmission outcome was the entomological inoculation rate defined as the number of mosquito vectors tested positive for malaria over 24 months

Prevalence of anaemia–Defined by study thresholds of anaemia.

The prevalence of moderate and severe anaemia (defined as haemoglobin concentration < 8 g/dL) in children 6 months to 4 years measured at 12, 18, and 24 months

Studies containing data on entomological outcomes were only included in this review where data for epidemiological outcomes were also reported.

These outcomes were only listed during data extraction and have not formed the basis of any outcome reporting.

• Entomological inoculation rate (EIR)–Defined as the number of infective bites received per person per unit of time.

• Sporozoite rate–Percentage of female Anopheles mosquitoes with sporozoites in the salivary glands.

Sporozoite rate (proportion of vectors infected with malaria parasite),

• Anopheline density–Number of female anopheline mosquitoes in relation to the number of specified shelters or hosts or to a given period sampled, specifying the methods of collection.

Vector-density (mean number of malaria vectors collected per house per night)

Other secondary outcomes, including malaria prevalence, anaemia, and entomological inoculation rate at 30 and 36 months post-intervention (13, 16).

Setting. Studies conducted in countries with ongoing malaria transmission were considered for this review. The presence of other background interventions did not impact on study eligibility if they were present in both arms equally. Studies where additional malaria interventions are considered standard of care were included if interventions (both malaria and non-malaria) were balanced between intervention and control arms. All identified and retrieved studies were from Africa content only.

Data Extraction

Data were extracted independently by two reviewers using a standardized form with predefined criteria as set out by the protocol, and checked and verified by a third reviewer. It included cluster randomized or prospective clinical trials comparing long-lasting insecticidal nets (LLINs) of Pyriproxyfen, Chlorfenapyr, and/or Piperonyl Butoxide for malaria control (test arm) and pyrethroid-only standard LLINs (control arm) for malaria control. The criteria according to which data were extracted comprised: participant demographics (mean age, Household, total number of cluster, total population, number of selected children, malaria infection and anaemia prevalence in selected children); intervention (long-lasting insecticidal nets (LLINs) of Pyriproxyfen, Chlorfenapyr, and/or Piperonyl Butoxide) and comparator details (pyrethroid-only standard LLINs for malaria control intervention); design features (cluster randomized or prospective clinical trials [cRCT] design comparing long-lasting insecticidal nets, study setting, malaria infection and cases incidence, entomological and vector density, and sporozoite rate outcome measures); and outcomes (post-treatment risk ratio (RR) with 95% confidence interval (CI) for malaria controls and other intervention(long-lasting insecticidal nets (LLINs) treatments at the end of treatment and follow-up).

Data synthesis and statistical analysis

The data was reported in accordance with Preferred Reporting of Systematic Reviews and Meta-Analyses (PRISMA), with the updated guidance of the RISMA 2020 statement (17). We verified the appropriateness of each datum prior to analysis. Pooled estimates were calculated using the STATA Version 17 software (STATA Corporation, College Station, Texas, USA). The extracted data from eligible studies were pooled using the random effects model and expressed as a risk ratio (RR) with a 95% confidence interval (CI). Both random- and fixed-impact methods were used to measure the pooled estimates. The pooled estimates were computed using "metaprop" using a sample size as a weight (wgt) variable with 95% CIs. Pooled estimates were computed using random-effects models and weighted using the inverse variance method in the presence of high heterogeneity among studies.

Heterogeneity was assessed using the Q, l^2 and Tau (τ) statistics. The l^2 statistic was used to indicate the percentage of overall variability attributable to between-study heterogeneity, categorized into low (25%), moderate (50%), and substantial (75%) groupings according to guidelines reported by Higgins (18). Tau was reported to provide a robust estimate of the variance in true effect sizes (*SD*), which is not susceptible to influences from number and precision of included studies (as can be the case for Q and l^2). Any p-value <0.05 was considered as statistically significant. Sensitivity analysis, subgroup analysis, and publication bias was also assessed as appropriate. Subgroup analyses were performed using different parameters (country, AOR, Intervention types, duration of follow up,). Forest plots, summary tables, and text are used to present the findings of this study.

Quality assessment

The quality of the study was assessed using the revised Joanna Briggs Institute (JBI) critical appraisal tool for the assessment of risk of bias for randomized controlled trials (19) and the results were graded as low, medium, or high if the quality score was < 60%, 60-80%, or > 80%, respectively. We inspected the funnel plot and conducted Egger's regression tests to assess publication bias (20) (Supplementary file JBI).

Publication bias

The likelihood of publication bias was evaluated using four methods to prevent overreliance on one approach. These comprised the following: (1) Funnel plots of standardized mean differences plotted against standard errors which were visually observed to detect possible asymmetry; (2) (21) Trim and Fill imputation was used to predict the adjusted combined effect size (ES) taking account of publication bias; (3) Egger's regression was utilized as a formal statistical assessment of potential publication bias by regressing standardized effect estimates onto a measure of precision(22, 23); and (4) Rosenthal fail-safe *N* calculation which estimates the number of additional studies with an ES of zero required to turn the overall effect insignificant (24). In addition, Egger's weighted regression and Begg's tests will be used to check publication bias. The statistical significance of publication bias was declared at a Pvalue of less than 0.05.

GRADE Analysis

In the meta-analysis, the quality of the evidence was assessed for each comparison using the Grading of Recommendations Assessment, Development, and Evaluation (GRADE) tool (25).

Meta-analytic comparisons were graded by three of the authors to reach a consensus quality rating (high, moderate, low, or very low quality) based on five domains; (1) risk of bias in the individual included studies, (2) inconsistency, (3) indirectness of treatment estimate effects, (4) imprecision, and (5) publication bias (Evidence Grading Supplementary).

Results

Selection of studies

In the initial search, 952 studies were obtained from databases and supplementary grey literature sources. First, 409 studies were excluded because of duplication. Then, of the 543 studies, 543 were screened using titles and abstracts, and 487 were removed. Finally, the full texts of 56 studies were assessed for eligibility (2, 6, 8-12, 16, 26-73). Of the 56 studies, 39

were excluded due to inconsistent results, and 6 were protocol RCTs. Finally, 11 eligible studies were used in the final analysis of the current systematic review and meta-analysis (2, 6, 8, 10-12, 16, 27-30) see details in figure 1.

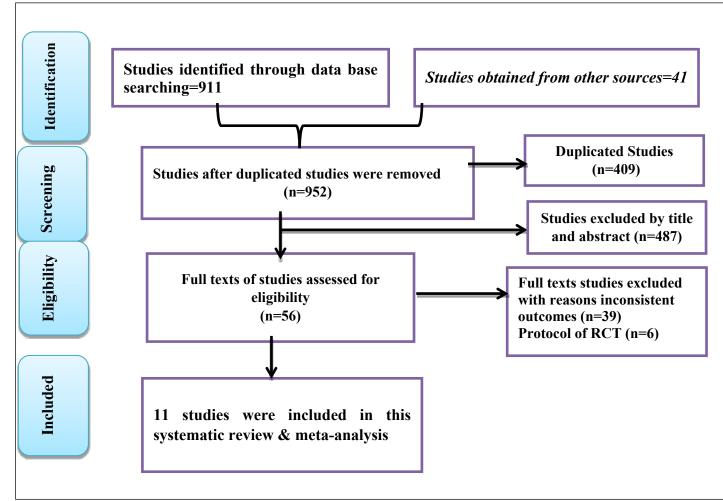


Figure 1: PRISMA flow chart showing the study selection process

Study Characteristics

The study included 11 studies, involving data from over 21,916 households, 1,145,035 people in core and buffer areas, and 34,327 children across all of the studies reporting sample size were included in the final analysis, and all identified and retrieved studies were from Africa content only. Of these studies the majority six from Tanzania (6, 8, 12, 16, 28, 29), and the rest were two equally from Benin (10, 11), and Uganda (2, 30), and one from Kenya (27) respectively.

In summary, these studies were conducted in 4 African countries, and all studies were cluster randomized control trials or randomized control trials. Critical appraisal of randomized control trials revealed that 100% of the studies scored high quality, and Cochrane methodology was used to assess the risk of bias and evaluate evidence quality, which was graded as high. This

research provides a very good indication of the likely effect. The likelihood that the effect will be substantially different is low (Evidence Grading Supplementary).

Pooled baseline Malaria infection prevalence in selected children using different longlasting insecticidal nets (LLINs) as malaria control in Africa

Pooled effectiveness and efficacy of Pyriproxyfen long-lasting insecticidal nets (LLINs) versus pyrethroid-only LLINs malaria infection reduction

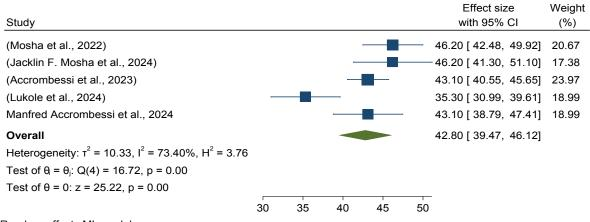
Forest plots showed that malaria infection risk reduction among children using the Pyriproxyfen intervention group versus pyrethroid-only long-lasting insecticidal nets (LLINs) standard treatment revealed no significant difference (RR = -0.00 with 95%CI -0.04, 0.03). Figure 1 reveals that there is no significant difference in malaria prevalence reduction between treatment and control groups. Furthermore, the included studies were homogeneous, with an I2 of 0.00. See details in Figure 2.

Study	Treat Yes		Con Yes				Risk diff. with 95% Cl	Weight (%)
(Mosha et al., 2022)	46	2	46	2			 0.00 [-0.08, 0.08]	21.04
(Jacklin F. Mosha et al., 2024)	46	3	60	3	·	-	 -0.01 [-0.09, 0.07]	20.59
(Accrombessi et al., 2023)	43	1	47	1			 -0.00 [-0.07, 0.07]	27.98
(Lukole et al., 2024)	35	2	41	2			 -0.01 [-0.11, 0.09]	12.86
Manfred Accrombessi et al., 2024	43	2	47	2		_	 -0.00 [-0.09, 0.08]	17.53
Overall Heterogeneity: $\tau^2 = 0.00$, $I^2 = 0.00\%$ Test of $\theta = \theta_i$: Q(4) = 0.05, p = 1.00 Test of $\theta = 0$: z = -0.24, p = 0.81	-	1.00			1	0	 -0.00 [-0.04, 0.03]	
Random-effects ML model						-		

Figure 2: Illustrates the effectiveness and efficacy of pyriproxyfen long-lasting insecticidal nets (LLINs) in malaria infection risk reduction among children compared to pyrethroid-only LLINs for malaria control in Africa 2024.

Pooled prevalence of malaria infection among children using pyriproxyfen long-lasting insecticidal nets (LLINs) versus pyrethroid-only LLINs

This randomized control trial meta-analysis found the estimated pooled prevalence of malaria infection among children using pyriproxyfen long-lasting insecticidal nets (LLINs) treatment groups were 42.8 per 100 children with (95% CI: 39.47–46.12%) and 47.80% (37.77%, 57.84%) in the pyrethroid-only LLINs control group (see details in Figure 3 and Figure 8).

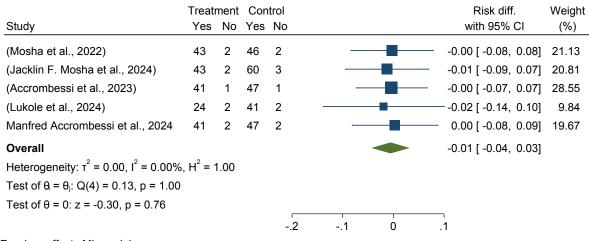


Random-effects ML model

Figure 3: Forest plots showed pooled prevalence of malaria among children using pyriproxyfen long-lasting insecticidal nets (LLINs) for malaria control in Africa in 2024.

Pooled effectiveness and efficacy of chlorfenapyr long-lasting insecticidal nets (LLINs) versus pyrethroid-only LLINs malaria infection reduction

Forest plots showed that malaria infection risk reduction among children using chlorfenapyr long-lasting insecticidal nets (LLINs) treatment groups reduced the risk of malaria infection by 1% compared to standard or pyrethroid-only LLINs (RR = -0.01 with a 95%CI of -0.04–0.03) see details in Figure 4.

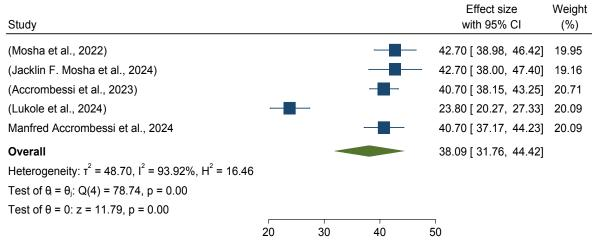


Random-effects ML model

Figure 4: illustrates the effectiveness and efficacy of chlorfenapyr long-lasting insecticidal nets (LLINs) in malaria infection risk reduction among children compared to pyrethroid-only LLINs for malaria control in Africa 2024.

Pooled prevalence of malaria infection among children using chlorfenapyr long lasting insecticidal nets (LLINs) versus pyrethroid-only LLINs

This meta-analysis of randomized control trials found that the pooled prevalence of malaria infection among children using chlorfenapyr long-lasting insecticidal nets was 38.09 per 100 with (95% CI: 39.47–46.12%), while pyrethroid-only LLINs had a nearly 50% (47.80 with 95% CI 37.77%, 57.84%) pooled prevalence malaria infection among children using pyrethroid-only long-lasting insecticidal nets (LLINs) (see details in Figure 5 and Figure 8).



Random-effects ML model

Figure 5: Forest plots showed pooled prevalence of malaria infection among children using chlorfenapyr long-lasting insecticidal nets (LLINs) for malaria control in Africa 2024.

Pooled effectiveness and efficacy of Piperonyl butoxide long-lasting insecticidal nets (LLINs) versus pyrethroid-only LLINs malaria infection reduction

Forest plots showed that malaria infection risk reduction among children using the Piperonyl butoxide treatment group versus pyrethroid-only long-lasting insecticidal nets (LLINs) standard treatment revealed no significant difference (RR = -0.00 with 95%CI -0.03, 0.02).

The study shows no significant difference in malaria prevalence reduction between treatment and control groups, and the included studies were homogeneous with an I² of 0.00. See details in Figure 6.

	Treat	ment	Cor	ntrol		Risk diff.	Weight
Study	Yes	No	Yes	No		with 95% CI	(%)
(Mosha et al., 2022)	42	2	46	2		-0.01 [-0.09, 0.08]	11.14
(Protopopoff et al., 2018)	61	2	68	2		-0.00 [-0.06, 0.06]	21.09
(Jacklin F. Mosha et al., 2024)	42	3	60	3		-0.02 [-0.11, 0.07]	10.51
(Protopopoff et al., 2023)	61	2	68	2		-0.00 [-0.06, 0.06]	21.07
Maiteki-Sebuguzi et al., 2023	24	2	18	2		0.01 [-0.15, 0.18]	2.83
(Staedke et al., 2020)	19	9	19	10 -		0.02 [-0.23, 0.26]	1.28
(Minakawa et al., 2021)	61	2	59	2		-0.00 [-0.06, 0.05]	24.92
(Lukole et al., 2024)	35	2	41	2		-0.01 [-0.12, 0.09]	7.17
Overall					•	-0.00 [-0.03, 0.02]	
Heterogeneity: $\tau^2 = 0.00$, $I^2 = 0.00$	00%, H	² = 1.	00				
Test of $\theta_i = \theta_i$: Q(7) = 0.26, p = 7	1.00						
Test of θ = 0: z = -0.30, p = 0.7	7						
				-	2 0 .2	.4	
Random-effects ML model							

Figure 6: Forest plot illustrates the effectiveness and efficacy of Piperonyl butoxide longlasting insecticidal nets (LLINs) in malaria infection risk reduction among children compared to pyrethroid-only LLINs for malaria control in Africa 2024

Pooled prevalence of malaria infection among children using Piperonyl butoxide long lasting insecticidal nets (LLINs) versus pyrethroid-only LLINs

This randomized control trial meta-analysis determined the estimated pooled prevalence of malaria infection among children using Piperonyl butoxide long-lasting insecticidal nets (LLINs) were 43.91 per 100 children with (95% CI: 33.43%, 54.39%), while pyrethroid-only LLINs had a nearly 50% (47.80 with 95% CI 37.77%, 57.84%) pooled prevalence malaria infection among children using pyrethroid-only long-lasting insecticidal nets (LLINs) (see details in Figure 7 and Figure 8).

					Effect siz		Weight
Study					with 95%	CI	(%)
(Mosha et al., 2022)			-	42	2.00 [38.08,	45.92]	12.94
(Protopopoff et al., 2018)					1.00 [56.88,	65.12]	12.91
(Jacklin F. Mosha et al., 2024)				42	2.00 [36.71,	47.29]	12.75
(Protopopoff et al., 2023)					1.10 [56.98,	65.22]	12.91
Maiteki-Sebuguzi et al., 2023		-		24	4.30 [20.18,	28.42]	12.91
(Staedke et al., 2020)		-		19	9.00 [1.75,	36.25]	9.71
(Minakawa et al., 2021)				- 6'	1.00 [57.86,	64.14]	13.02
(Lukole et al., 2024)			-	34	4.50 [29.80,	39.20]	12.84
Overall				- 43	3.91 [33.43,	54.39]	
Heterogeneity: τ^2 = 217.03, I^2 = 97.73%, H^2 = 44.10							
Test of $\theta_i = \theta_j$: Q(7) = 326.85, p = 0.00							
Test of θ = 0: z = 8.21, p = 0.00							
	0	20	40	60			
Random-effects ML model							

Figure 7: Forest plots showed pooled prevalence of malaria infection among children using c Piperonyl butoxide long-lasting insecticidal nets (LLINs) for malaria control in Africa 2024.

Pooled prevalence of malaria infection among children using Pyrethroid-only long lasting insecticidal nets (LLINs)

This randomized control trial meta-analysis determined the estimated pooled prevalence of malaria infection among children using pyrethroid-only long-lasting insecticidal nets (LLINs) control group were 47.80 per 100 children with (95% CI: 37.77%, 57.84%) in Africa (See details Figure 8).

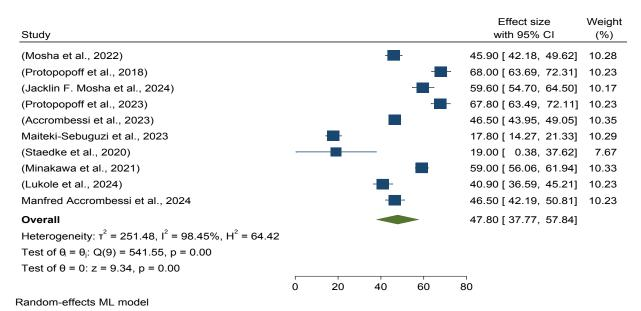


Figure 7: Forest plots showed pooled prevalence of malaria infection among children using pyrethroid-only long-lasting insecticidal nets (LLINs) for malaria control in Africa 2024

This funnel plot indicates as there is no publication bias among included studies as it is symmetrical distributed. Hence, the funnel plot seemed symmetric and the Egger's regression test (PV=0.1460), which confirmed no publication bias among included studies (Figure 8).

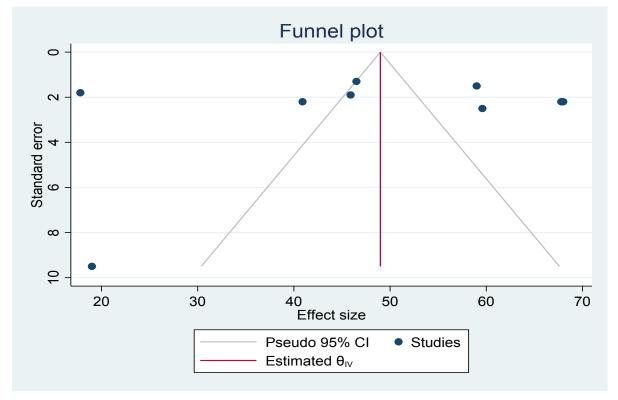


Figure 8: Funnel plot showing the distribution of included studies pooled malaria infection risk reduction among children using pyrethroid-only long-lasting insecticidal nets (LLINs) for malaria control in Africa in 2024.

Pooled baseline Anaemia prevalence in children aged 6 months to 4 years using different long-lasting insecticidal nets (LLINs) as malaria control in Africa

Pooled effectiveness and efficacy of Pyriproxyfen long-lasting insecticidal nets (LLINs) versus pyrethroid-only LLINs for anaemia reduction in children

Forest plots showed that no difference in anaemia risk reduction among children aged 6 months to 4 years using pyriproxyfen long-lasting insecticidal nets versus pyrethroid-only LLINs standard treatment, with the included studies were homogeneous(I2 = 0.01%). See details in Figure 9.

	Treat	ment	Cor	trol				Risk diff. Weig	ght
Study	Yes	No	Yes	No				with 95% CI (%)
(Mosha et al., 2022)	6	1	6	1	 	-		0.01 [-0.33, 0.32] 2.1	11
(Jacklin F. Mosha et al., 2024)	5	0	6	0		-		-0.00 [-0.23, 0.23] 4.1	18
(Accrombessi et al., 2023)	53	2	50	2		-		0.00 [-0.06, 0.07] 50.9	92
Manfred Accrombessi et al., 2024	53	2	50	2		-		0.00 [-0.07, 0.07] 42.7	79
Overall						•		0.00 [-0.05, 0.05]	
Heterogeneity: $\tau^2 = 0.00$, $I^2 = 0.01\%$	$H^2 = 1$	1.00							
Test of $\theta_i = \theta_j$: Q(3) = 0.00, p = 1.00	1								
Test of θ = 0: z = 0.07, p = 0.95									
				4	2	0	.2	.4	
Random-effects ML model									

Figure 9: illustrates the effectiveness and efficacy of pyriproxyfen long-lasting insecticidal nets (LLINs) with no difference in anaemia risk reduction among children aged 6 months to 4 years compared to pyrethroid-only LLINs in Africa in 2024.

Pooled baseline anaemia prevalence in children aged 6 months to 4 years using pyriproxyfen long-lasting insecticidal nets (LLINs) versus pyrethroid-only LLINs

This randomized control trial meta-analysis found the estimated pooled prevalence of Anaemia among children aged 6 months to 4 years using pyriproxyfen long-lasting insecticidal nets (LLINs) treatment groups were 29.28 per 100 children with (95% CI: 5.81-52.75%) and 25.18% (12.78%, 37.58%) in the pyrethroid-only LLINs control group (see details in Figure 10 and Figure 15).

Study					Effect si with 95%		Weight (%)
(Mosha et al., 2022)					5.60 [4.35	, 6.85]	25.06
(Jacklin F. Mosha et al., 2024)					5.20 [4.73	, 5.67]	25.08
(Accrombessi et al., 2023)				-	53.30 [50.01	, 56.59]	24.96
Manfred Accrombessi et al., 2024				-	53.30 [49.30	, 57.30]	24.90
Overall					29.28 [5.81	, 52.75]	
Heterogeneity: τ^2 = 571.76, I^2 = 99.90%, H^2 = 1014.71							
Test of $\theta_i = \theta_j$: Q(3) = 1333.18, p = 0.00							
Test of θ = 0: z = 2.45, p = 0.01							
	0	20	40	6	י 60		

Random-effects ML model

Figure 10: Forest plots showed pooled prevalence of anaemia among children aged 6 months to 4 years using pyriproxyfen long-lasting insecticidal nets (LLINs) for malaria control in Africa in 2024.

Pooled effectiveness and efficacy of chlorfenapyr long-lasting insecticidal nets (LLINs)

versus pyrethroid-only LLINs for anaemia reduction in children

Forest plots showed that anaemia risk reduction among children aged 6 months to 4 years using chlorfenapyr long-lasting insecticidal nets (LLINs) treatment groups was reduced by 1%

compared to standard or pyrethroid-only LLINs (RR = -0.01 with a 95%CI of -0.05–0.03).see details in Figure 11.

	Treat	ment	Con	trol		Risk diff.	Weight
Study	Yes	No	Yes	No		with 95% Cl	(%)
(Mosha et al., 2022)	43	2	46	2	_	-0.00 [-0.08, 0.08]	26.30
(Jacklin F. Mosha et al., 2024)	43	2	60	3		-0.01 [-0.09, 0.07]	25.90
(Accrombessi et al., 2023)	41	1	47	1		-0.00 [-0.07, 0.07]	35.54
(Lukole et al., 2024)	24	2	41	2		0.02 [-0.14, 0.10]	12.25
Overall						-0.01 [-0.05, 0.03]	
Heterogeneity: $\tau^2 = 0.00$, $I^2 = 0.00$	00%, H	² = 1.	00				
Test of $\theta_i = \theta_j$: Q(3) = 0.08, p = 0).99						
Test of θ = 0: z = -0.37, p = 0.7	1						
				2	1 0 .	ר .1	

Random-effects ML model

Figure 11: Forest plot shows the effectiveness and efficacy of chlorfenapyr long-lasting insecticidal nets (LLINs) in anaemia risk reduction among children aged 6 months to 4 years compared to pyrethroid-only LLINs in Africa in 2024.

Pooled prevalence of anaemia among children using chlorfenapyr long lasting insecticidal nets (LLINs) versus pyrethroid-only LLINs

The study found that the pooled prevalence of anaemia among children aged 6 months to 4 years using chlorfenapyr long-lasting insecticidal nets was 29.36 per 100 children, compared to 25.18% in the control/pyrethroid-only group (see details in Figures 12 and 15).

Study					ffect size h 95% Cl	Weight (%)
(Mosha et al., 2022)				5.50 [4.23, 6.7	77] 25.06
(Jacklin F. Mosha et al., 2024)				5.50 [5.01, 5.9	99] 25.08
(Accrombessi et al., 2023)				- 53.40 [50.11, 56.6	69] 24.96
Manfred Accrombessi et al., 2024			-	53.30 [49.30, 57.3	30] 24.90
Overall	_			- 29.36 [5.91, 52.8	30]
Heterogeneity: τ^2 = 570.54, I^2 = 99.90%, H^2 = 981.43						
Test of $\theta_i = \theta_j$: Q(3) = 1319.25, p = 0.00						
Test of θ = 0: z = 2.45, p = 0.01						
	0	20	40	60		

Random-effects ML model

Figure 12: Forest plots showed a pooled prevalence of anaemia among children using chlorfenapyr long-lasting insecticidal nets (LLINs) for malaria control in Africa in 2024.

Pooled effectiveness and efficacy of Piperonyl butoxide long-lasting insecticidal nets (LLINs) versus pyrethroid-only LLINs for anaemia reduction in children

Forest plots showed that anaemia risk reduction among children aged 6 months to 4 years using Piperonyl butoxide long-lasting insecticidal nets (LLINs) treatment groups was reduced by 2% compared to standard or pyrethroid-only LLINs (RR = -0.02 with a 95%CI of -0.07, 0.04).see details in Figure 13.

	Treat	ment	Con	itrol		Risk diff.	Weight
Study	Yes	No	Yes	No		with 95% CI	(%)
(Mosha et al., 2022)	4	1	46	1 -		-0.11 [-0.40, 0.19]	3.87
(Protopopoff et al., 2018)	11	1	68	1	_	-0.07 [-0.23, 0.09]	13.19
(Jacklin F. Mosha et al., 2024)	4	0	60	0		-0.05 [-0.25, 0.16]	8.14
Maiteki-Sebuguzi et al., 2023	29	1	18	1		0.01 [-0.09, 0.12]	29.98
(Staedke et al., 2020)	28	1	19	1		0.01 [-0.09, 0.11]	33.85
(Minakawa et al., 2021)	10	1	59	1	_	-0.08 [-0.25, 0.10]	10.96
Overall					•	-0.02 [-0.07, 0.04]	
Heterogeneity: $\tau^2 = 0.00$, $I^2 = 0.00$	01%, H ⁱ	² = 1.	00				
Test of $\theta_i = \theta_j$: Q(5) = 2.01, p = 0	.85						
Test of θ = 0: z = -0.55, p = 0.58	3						
				- 2	2 0 .	.2	

Random-effects ML model

Figure 13: Forest lot shows the effectiveness and efficacy of Piperonyl butoxide long-lasting insecticidal nets (LLINs) in anaemia risk reduction among children aged 6 months to 4 years compared to pyrethroid-only LLINs in Africa in 2024.

Pooled prevalence of anaemia among children using piperonyl butoxide long lasting insecticidal nets (LLINs) versus pyrethroid-only LLINs

The study found that the pooled prevalence of anaemia among children aged 6 months to 4 years using piperonyl butoxide long-lasting insecticidal nets was 14.31 per 100 children, compared to 25.18% in the control/pyrethroid-only group (see details in Figures 14 and 15).

Study				Effect size with 95% CI	Weight (%)
(Mosha et al., 2022)				4.20 [3.06, 5	5.34] 16.70
(Protopopoff et al., 2018)				10.60 [8.78, 12	2.42] 16.62
(Jacklin F. Mosha et al., 2024)				4.20 [3.77, 4	.63] 16.75
Maiteki-Sebuguzi et al., 2023).17] 16.67
(Staedke et al., 2020)				- 28.00 [26.69, 29	9.31] 16.69
(Minakawa et al., 2021)		-		10.20 [8.06, 12	2.34] 16.57
Overall				14.31 [6.11, 22	2.52]
Heterogeneity: τ^2 = 104.64, I^2 = 99.67%, H^2 = 306.38					
Test of $\theta_i = \theta_j$: Q(5) = 2005.55, p = 0.00					
Test of θ = 0: z = 3.42, p = 0.00					
	0	10	20	30	
Random-effects ML model					

Figure 14: Forest plots showed a pooled prevalence of anaemia among children using piperonyl butoxide long-lasting insecticidal nets (LLINs) for malaria control in Africa in 2024.

Pooled prevalence of anaemia among children using Pyrethroid-only long lasting insecticidal nets (LLINs)

The study found that the pooled prevalence of anaemia among children aged 6 months to 4 years using pyrethroid-only long lasting insecticidal nets (LLINs) nets was 25.18 per 100 children with (95% CI: 12.78%, 37.58%) in Africa 2024 (See details in Figure 15).

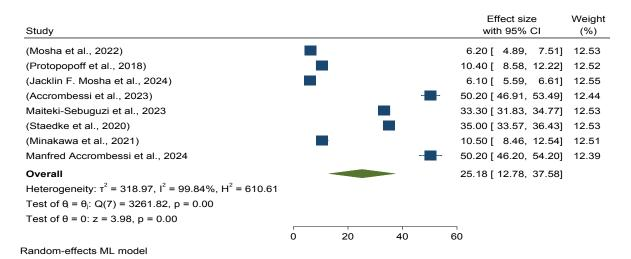
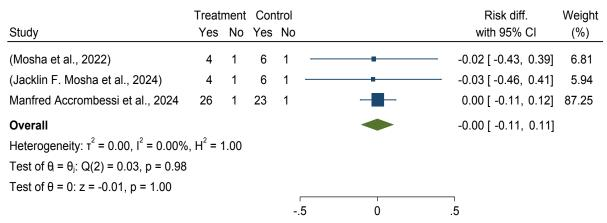


Figure 15: Forest plots showed a pooled prevalence of anaemia among children using pyrethroid-only long lasting insecticidal nets (LLINs) for malaria control in Africa in 2024.

Baseline pooled mean indoor vectors density per household per night

This meta-analysis determined entomological outcomes effectiveness and efficacy in terms of mean indoor vector density per household per night reduction by using different long-lasting insecticidal nets (LLINs) as malaria control in Africa.

Forest plots showed that no difference in mean indoor vector density per household per night reduction using pyriproxyfen long-lasting insecticidal nets versus pyrethroid-only LLINs standard treatment, with the included studies were homogeneous (I2 = 0.00%). This indicates no additional effectiveness or efficacy in the mean indoor vector density in the study area. See details in Figure 16.

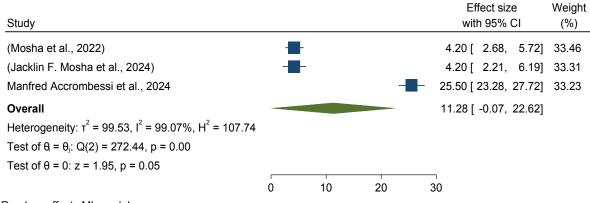


Random-effects ML model

Figure 16: Forest plot shows the effectiveness and efficacy of pyriproxyfen long-lasting insecticidal nets (LLINs) with no difference in reducing mean indoor vector density per household per night compared to pyrethroid-only LLINs in Africa in 2024.

Pooled prevalence of mean indoor vectors density per household per night using pyriproxyfen long lasting insecticidal nets (LLINs)

This meta-analysis found that pyriproxyfen long-lasting insecticidal nets (LLINs) did not significantly reduce indoor vector density per household per night compared to the standard/control group. The pooled prevalence of mean indoor vector density was 11.28 per household per night in pyriproxyfen LLINs, compared to 12.78 per household per night in pyrethroid-only LLINs (see details in Figures 17 and 22).



Random-effects ML model

Figure 17: Forest plots showed baseline pooled mean indoor vectors density per household per night using pyriproxyfen long lasting insecticidal nets (LLINs) for malaria control in Africa in 2024.

Pooled prevalence of mean indoor vectors density per household per night using chlorfenapyr long lasting insecticidal nets (LLINs)

Figure 18 Forest plot shows the effectiveness and efficacy of chlorfenapyr long-lasting insecticidal nets (LLINs) intervention decreases the risk of mean indoor vector density per household per night by 2% when controlled with the standard care/pyrethroid-only LLINs in Africa in 2024. Therefore, it effective intervention which have potential bring down the risk of malaria by 2%.

	Treat					Risk diff.	Weight
Study	Yes	No	Yes	No		with 95% Cl	(%)
(Mosha et al., 2022)	3	1	6	1	·	0.05 [-0.54, 0.43]	7.93
(Jacklin F. Mosha et al., 2024)	3	1	6	1	·	0.05 [-0.56, 0.46]	7.13
Manfred Accrombessi et al., 2024	14	1	23	1		0.01 [-0.16, 0.13]	84.94
Overall Heterogeneity: $\tau^2 = 0.00$, $I^2 = 0.00\%$ Test of $\theta = \theta_j$: Q(2) = 0.04, p = 0.98 Test of $\theta = 0$: z = -0.30, p = 0.77		1.00			5 0 .5	0.02 [-0.16, 0.12]	

Random-effects ML model

Figure 18: Forest plot shows the effectiveness and efficacy of *chlorfenapyr* long-lasting insecticidal nets (LLINs) with no difference in reducing mean indoor vector density per household per night compared to pyrethroid-only LLINs in Africa in 2024

Pooled prevalence of mean indoor vectors density per household per night using chlorfenapyr long lasting insecticidal nets (LLINs)

The pooled prevalence of mean indoor vector density was 6.51per household per night in chlorfenapyr LLINs, compared to 12.78 per household per night in pyrethroid-only LLINs (see details in Figures 19 and 22).

					Ef	fect siz	e	Weight
Study					wit	h 95%	CI	(%)
(Mosha et al., 2022)		 _			2.80 [1.55,	4.05]	33.59
(Jacklin F. Mosha et al., 2024)		 _			2.80 [1.23,	4.37]	33.31
Manfred Accrombessi et al., 2024					14.00 [12.23,	15.77]	33.10
Overall	_			-	6.51 [0.55,	12.46]	
Heterogeneity: τ^2 = 27.06, I^2 = 97.84%, H^2 = 46.28								
Test of $\theta_i = \theta_j$: Q(2) = 117.79, p = 0.00								
Test of θ = 0: z = 2.14, p = 0.03								
	0	5	10	15				
Random-effects ML model								

Figure 19: Forest plots showed baseline pooled mean indoor vectors density per household per night using chlorfenapyr LLINs for malaria control in Africa in 2024.

Effectiveness and efficacy of *piperonyl butoxide* long-lasting insecticidal nets (LLINs) with no difference in reducing mean indoor vector density per household per night compared to pyrethroid-only LLINs

The Forest plot demonstrates that piperonyl butoxide LLINs significantly reduce mean indoor vector density in Africa by 2% compared to standard care/pyrethroid-only LLINs in 2024.

	Treat	ment	Con	trol		Risk diff.	Weight
Study	Yes	No	Yes	No		with 95% CI	(%)
(Mosha et al., 2022)	2	1	6	1		— -0.09 [-0.67, 0.49]	5.88
(Protopopoff et al., 2018)	37	2	17	2		0.04 [-0.11, 0.19]	88.78
(Jacklin F. Mosha et al., 2024)	2	1	6	1		— -0.12 [-0.72, 0.49]	5.35
Overall Heterogeneity: $\tau^2 = 0.00$, $I^2 = 0.0$ Test of $\theta_i = \theta_i$: Q(2) = 0.39, p = 0).82	² = 1 .	00		•	0.02 [-0.12, 0.16]	
Test of θ = 0: z = 0.33, p = 0.74				-1	5 0	.5	

Random-effects ML model

Figure 20: Forest plot shows the effectiveness and efficacy of piperonyl butoxide LLINs in reducing mean indoor vector density per household per night compared to pyrethroid-only LLINs in Africa in 2024

Pooled prevalence of mean indoor vectors density per household per night using piperonyl butoxide LLINs

The pooled prevalence of mean indoor vector density was 13.49 per household per night in piperonyl butoxide LLINs compared to 12.78 per household per night in pyrethroid-only LLINs (see details in Figures 21 and 22).

Study						Effect siz with 95%		Weight (%)
(Mosha et al., 2022)					1	.90 [0.84,	2.96]	
(Protopopoff et al., 2018)					37	.00 [32.91,	41.09]	33.01
(Jacklin F. Mosha et al., 2024)					1	.90 [0.43,	3.37]	33.48
Overall					13	.49 [-5.15,	32.12]	
Heterogeneity: τ^2 = 269.40, I^2 = 99.72%, H^2 = 363.01								
Test of $\theta_i = \theta_j$: Q(2) = 270.35, p = 0.00								
Test of θ = 0: z = 1.42, p = 0.16								
	0	10	20	30	40			
Random-effects ML model								

Figure 21: Forest plots showed baseline pooled mean indoor vectors density per household per night using piperonyl butoxide LLINs for malaria control in Africa in 2024.

Pooled prevalence of mean indoor vectors density per household per night using pyrethroid-only LLINs

The study found that the pooled prevalence of mean indoor vector density using pyrethroidonly long lasting insecticidal nets (LLINs) nets was 12.78 per household per night with (95% CI: 5.69, 19.87%) in Africa 2024 (See details in Figure 22).

Study					Effect size with 95% (-	Weight (%)
(Mosha et al., 2022)	_	-			5.90 [4.13,	7.67]	25.38
(Protopopoff et al., 2018)				—	17.00 [13.58,	20.42]	24.33
(Jacklin F. Mosha et al., 2024)		-			5.90 [3.57,	8.23]	25.09
Manfred Accrombessi et al., 2024				_	— 22.50 [20.38,	24.62]	25.20
Overall	_				12.78 [5.69,	19.87]	
Heterogeneity: $r^2 = 50.74$, $l^2 = 97.39\%$, $H^2 = 38.30$							
Test of $\theta_i = \theta_j$: Q(3) = 173.82, p = 0.00							
Test of θ = 0: z = 3.53, p = 0.00							
	5	10	15	20	25		

Random-effects ML model

Figure 22: Forest plots showed baseline pooled mean indoor vectors density per household per night using pyrethroid-only LLINs for malaria control in Africa in 2024.

medRxiv preprint doi: https://doi.org/10.1101/2024.07.31.24311306; this version posted August 1, 2024. The copyright holder for this preprint doi: https://doi.org/10.1101/2024.07.31.24311300, this version posted August 1, 2024. The dopyngin no.doi: https://doi.org/10.1101/2024.07.31.24311300, this version posted August 1, 2024. The dopyngin no.doi: https://doi.org/10.1101/2024.07.31.24311300, this version posted August 1, 2024. The dopyngin no.doi: https://doi.org/10.1101/2024.07.31.24311300, this version posted August 1, 2024. The dopyngin no.doi: https://doi.org/10.1101/2024.07.31.24311300, this version posted August 1, 2024. The dopyngin no.doi: https://doi.org/10.1101/2024.07.31.24311300, this version posted August 1, 2024. The dopyngin no.doi: https://doi.org/10.1101/2024.07.31.24311300, this version posted August 1, 2024. The dopyngin no.doi: https://doi.org/10.1101/2024.07.31.24311300, this version posted August 1, 2024. The dopyngin no.doi: https://doi.org/10.1101/2024.07.31.24311300, this version posted August 1, 2024. The dopyngin no.doi: https://doi.org/10.1101/2024.07.31.24311300, this version posted August 1, 2024. The dopyngin no.doi: https://doi.org/10.1101/2024.07.31.24311300, this version posted August 1, 2024. The dopyngin no.doi: https://doi.org/10.1101/2024.07.31.24311300, this version posted August 1, 2024. The dopyngin no.doi: https://doi.org/10.1101/2024.07.31.24311300, this version posted August 1, 2024. The dopyngin no.doi: https://doi.org/10.1101/2024.07.31.24311300, this version posted August 1, 2024. The dopyngin no.doi: https://doi.org/10.1101/2024.07.31.24311300, this version posted August 1, 2024. The dopyngin no.doi: https://doi.org/10.1101/2024.07.31.24311300, this version posted August 1, 2024. The dopyngin no.doi: https://doi.org/10.1101/2024.07.

Baseline sporozoite rate is the proportion of vectors infected with malaria parasite

Pooled effectiveness and efficacy of pyriproxyfen long-lasting insecticidal nets (LLINs) versus pyrethroid-only LLINs for sporozoite rate reduction

Forest plots showed that pyriproxyfen intervention effectively reduces the sporozoite rate by 2% compared to standard or pyrethroid-only LLINs (RR = -0.02 with a 95%CI of -0.37, 0.33). See details in Figure 23.

	Treat	ment	Con	ntrol		Risk diff.	Weight
Study	Yes	No	Yes	No		with 95% CI	(%)
(Mosha et al., 2022)	3	1	4	1		-0.02 [-0.50, 0.46]	53.02
(Jacklin F. Mosha et al., 2024)	3	1	4	1		-0.02 [-0.54, 0.49]	46.98
Overall						-0.02 [-0.37, 0.33]	
Heterogeneity: $\tau^2 = 0.00$, $I^2 = 0.00$	ю%, Н ^і	² = 1.	00				
Test of $\theta_i = \theta_j$: Q(1) = 0.00, p = 0	.99						
Test of θ = 0: z = -0.13, p = 0.90)						
					5 0 .5	5	
Random-effects ML model							

Figure 23: Forest plot shows the effectiveness and efficacy of pyriproxyfen long-lasting insecticidal nets (LLINs) in sporozoite rate reduction compared to pyrethroid-only LLINs in Africa in 2024.

Pooled prevalence of sporozoite rate among pyriproxyfen LLINs intervention

The pooled prevalence of sporozoite rate was 3.30 in pyriproxyfen LLIN intervention use

compared to 4.57 in pyrethroid-only LLINs standard. (See details in Figures 24 and 28).

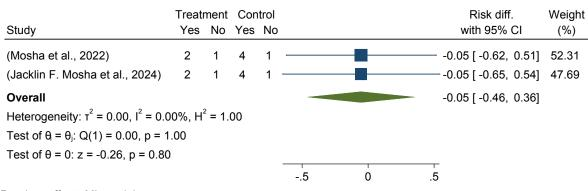
Study					Effect size with 95% CI	Weight (%)
(Mosha et al., 2022)		. <u> </u>			— 3.30 [1.94, 4.66] 63.10
(Jacklin F. Mosha et al., 2024)] 36.90
Overall		_			3.30 [2.22, 4.38]
Heterogeneity: $\tau^2 = 0.00$, $I^2 = 0.00\%$, $H^2 = 1.00$						
Test of $\theta_i = \theta_j$: Q(1) = -0.00, p = 1.00						
Test of θ = 0: z = 6.01, p = 0.00						
	1	2	3	4	5	
Random-effects ML model						

Figure 24: Forest plots showed baseline pooled sporozoite rate among pyriproxyfen LLINs intervention for malaria control in Africa in 2024.

Pooled effectiveness and efficacy of chlorfenapyr long-lasting insecticidal nets (LLINs)

versus pyrethroid-only LLINs for sporozoite rate reduction

This study found that chlorfenapyr intervention effectively reduces the sporozoite rate by 5% as compared to standard or pyrethroid-only LLINs, as shown in Figure 25.



Random-effects ML model

Figure 25: Forest plot shows the effectiveness and efficacy of chlorfenapyr long-lasting insecticidal nets (LLINs) in sporozoite rate reduction compared to pyrethroid-only LLINs in Africa in 2024.

Pooled prevalence of sporozoite rate among chlorfenapyr LLINs intervention

The pooled prevalence of sporozoite rate was 2.20 in chlorfenapyr LLIN intervention use compared to 4.57 in pyrethroid-only LLINs standard. (See details in Figures 26 and 28).

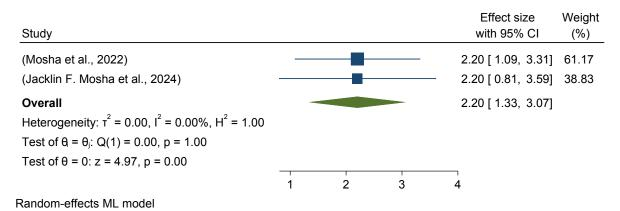
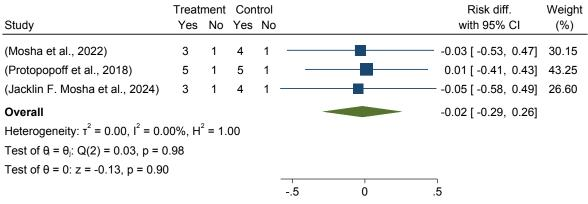


Figure 26: Forest plots showed baseline pooled sporozoite rate among chlorfenapyr LLINs intervention for malaria control in Africa in 2024.

Pooled prevalence of sporozoite rate among Piperonyl butoxide LLINs intervention

This study found that Piperonyl butoxide intervention effectively reduces the sporozoite rate by 2% as compared to standard or pyrethroid-only LLINs, as shown in Figure 26.

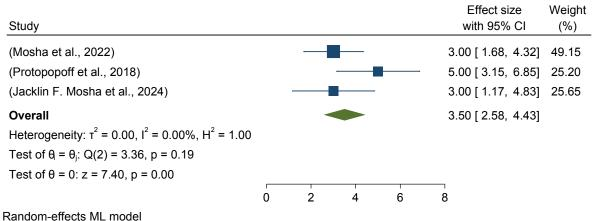


Random-effects ML model

Figure 27: Forest plot shows the effectiveness and efficacy of Piperonyl butoxide long-lasting insecticidal nets (LLINs) in sporozoite rate reduction compared to pyrethroid-only LLINs in Africa in 2024.

Pooled prevalence of sporozoite rate among Piperonyl butoxide LLINs intervention

The pooled prevalence of sporozoite rate was 3.50 in Piperonyl butoxide LLIN intervention use compared to 4.57 in pyrethroid-only LLINs standard. (See details in Figures 27 and 29).

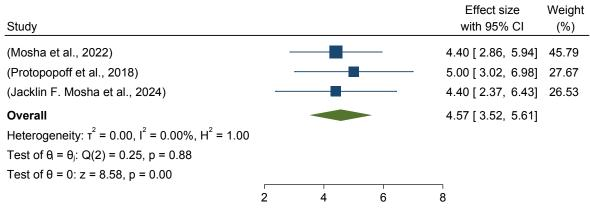


Random-effects ML model

Figure 28: Forest plots showed baseline pooled sporozoite rate among Piperonyl butoxide LLINs intervention for malaria control in Africa in 2024.

Pooled prevalence of sporozoite rate among Pyrethroid-only LLINs intervention

The pooled prevalence of sporozoite rate was 4.57 in pyrethroid-only LLINs standard. (See details in Figure 29).

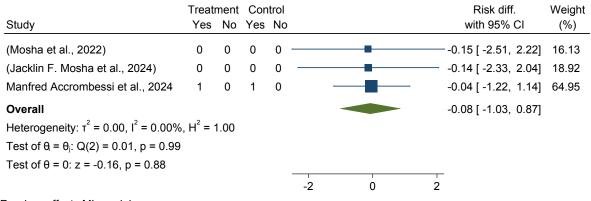


Random-effects ML model

Figure 29: Forest plots showed baseline pooled sporozoite rate among Pyrethroid-only LLINs intervention for malaria control in Africa in 2024.

Mean entomological inoculation rate per household per night (MEIR)

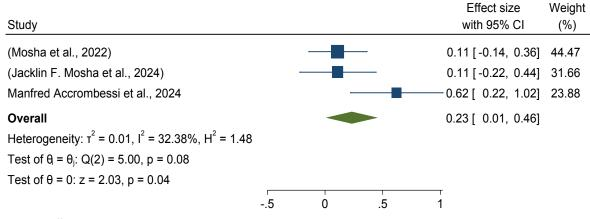
This meta-analysis determined entomological outcomes effectiveness and efficacy interterms of mean entomological inoculation rate per household per night (MEIR) reduction and reported that the Pyriproxyfen LLINs intervention was reduced by 8% as compared to the standard or control of the Pyrethroid-only group (AOR = -0.08, 95% CI = -1.03, 0.87). See details in Figure 30.



Random-effects ML model

Figure 30: Forest plot shows the effectiveness and efficacy of *Pyriproxyfen* long-lasting insecticidal nets (LLINs) in mean entomological inoculation rate per household per night (MEIR) reduction compared to pyrethroid-only LLINs in Africa in 2024.

This study determined the pooled mean entomological inoculation rate per night (23 per 100 households per night with a 95% CI of 0.01, 0.48) in the Pyriproxyfen LLINs intervention versus 56 per 100 households per night in the Pyrethroid-only group with a 95% CI of 0.23, 0.88). (See details in Figures 31 and 36).



Random-effects ML model

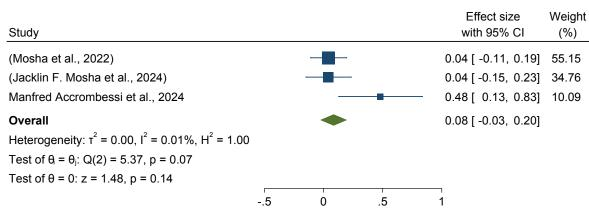
Figure 31: Forest plots showed baseline pooled mean entomological inoculation rate per household per night (MEIR) among Pyriproxyfen long-lasting insecticidal nets (LLINs) intervention for malaria control in Africa in 2024.

This meta-analysis determined entomological outcomes effectiveness and efficacy in terms of mean per household per night inoculation rate reduction and reported that the chlorfenapyr group was reduced by 12% as compared to the standard or control of the pyrethroid-only group (AOR = -.12, 95% CI = -1.21, 0.97). See details in Figure 32.

	Treat	ment	Cor	ntrol				Risk diff.	Weight
Study	Yes	No	Yes	No				with 95% CI	(%)
(Mosha et al., 2022)	0	0	0	0		-		-0.27 [-3.26, 2.73]	13.18
(Jacklin F. Mosha et al., 2024)	0	0	0	0		-		-0.25 [-2.94, 2.45]	16.28
Manfred Accrombessi et al., 2024	0	0	1	0	-			-0.06 [-1.36, 1.23]	70.54
Overall								-0.12 [-1.21, 0.97]	
Heterogeneity: $\tau^2 = 0.00$, $I^2 = 0.00\%$	$H^2 = 1$	1.00							
Test of $\theta_i = \theta_j$: Q(2) = 0.02, p = 0.99)								
Test of θ = 0: z = -0.22, p = 0.83									
				-4	-2	Ó	2	_	
Random-effects ML model									

Figure 32: Forest plot shows the effectiveness and efficacy of *chlorfenapyr* long-lasting insecticidal nets (LLINs) in mean entomological inoculation rate per household per night (MEIR) reduction compared to pyrethroid-only LLINs in Africa in 2024.

This study determined the pooled mean entomological inoculation rate per night (8 per 100 households per night with a 95% CI of (-0.03, 0.20) in the chlorfenapyr LLINs intervention versus 56 per 100 households per night in the Pyrethroid-only group with a 95% CI of 0.23, 0.88). (See details in Figures 33 and 36).



Random-effects ML model

Figure 33: Forest plots showed baseline pooled mean entomological inoculation rate per household per night (MEIR) among Pyriproxyfen long-lasting insecticidal nets (LLINs) intervention for malaria control in Africa in 2024.

This meta-analysis determined entomological outcomes effectiveness and efficacy in terms of mean per household per night inoculation rate reduction and reported that the Piperonyl butoxide group was reduced by 21% as compared to the standard or control of the pyrethroid-only group (AOR = -.21, 95% CI = -1.95, 1.53). See details in Figure 34.

	Treat	ment	Con	itrol				Risk diff.	Weight
Study	Yes	No	Yes	No				with 95% Cl	(%)
(Mosha et al., 2022)	0	0	0	0		_		0.21 [-2.83, 2.41]	44.03
(Jacklin F. Mosha et al., 2024)	0	0	0	0		-		0.21 [-2.54, 2.11]	55.97
Overall							-	0.21 [-1.95, 1.53]	
Heterogeneity: $\tau^2 = 0.00$, $I^2 = 0.00$	00%, H	² = 1.	00						
Test of $\theta_i = \theta_j$: Q(1) = 0.00, p = 1	00.1								
Test of θ = 0: z = -0.24, p = 0.81	1								
				-4	-2	0	2		
Random-effects ML model									

Figure 34: Forest plots showed baseline pooled mean entomological inoculation rate per household per night (MEIR) among *Piperonyl butoxide* long-lasting insecticidal nets (LLINs) intervention for malaria control in Africa in 2024

This study determined the pooled mean entomological inoculation rate per night (7 per 100 households per night with a 95% CI of (-0.10, 0.24) in the Piperonyl butoxide LLINs intervention versus 56 per 100 households per night in the Pyrethroid-only group with a 95% CI of 0.23, 0.88). (See details in Figures 35 and 36).

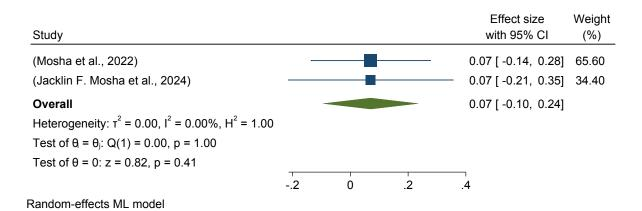


Figure 35: Forest plots showed baseline pooled mean entomological inoculation rate per household per night (MEIR) among *Piperonyl butoxide* long-lasting insecticidal nets (LLINs) intervention for malaria control in Africa in 2024.

This study determined the pooled mean entomological inoculation rate per night (56 per 100 households per night in the standard or control of the pyrethroid-only group with a 95% CI of 0.23, 0.88). (See details in Figure 36).

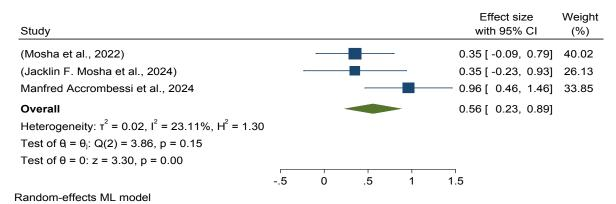


Figure 36: Forest plots showed baseline pooled mean entomological inoculation rate per household per night (MEIR) among *pyrethroid-only* long-lasting insecticidal nets (LLINs) intervention for malaria control in Africa in 2024.

Pooled post-intervention effectiveness and efficacy of Pyriproxyfen long-lasting insecticidal nets (LLINs) versus pyrethroid-only LLINs malaria infection reduction in Africa

This study evaluated the post-intervention effectiveness and efficacy of Pyriproxyfen longlasting insecticidal nets (LLINs) in malaria infection risk reduction in children over different durations (6, 12, 18, 24, and 36 months) as compared placebo/standard pyrethroid-only LLINs revealed that had no difference in reducing risk of infection with (RR = -0.00 with 95%CI -0.03,0.02). See details in Figure 37.

Study	Treati Yes		Con Yes			Risk diff. with 95% Cl	Weight (%)
(Mosha et al., 2022) at 12 months	22	1	31	1	_	-0.01 [-0.13, 0.10]	6.19
(Mosha et al., 2022) at 18 months	51	1	52	1		-0.00 [-0.06, 0.06]	21.58
(Mosha et al., 2022) at 24 months	38	1	45	1		-0.00 [-0.08, 0.07]	14.39
(Jacklin F. Mosha et al., 2024) at 30 months	42	2	53	2		-0.01 [-0.08, 0.06]	16.66
(Jacklin F. Mosha et al., 2024) at 36 months	29	1	37	1		-0.01 [-0.10, 0.09]	9.07
(Accrombessi et al., 2023) at 6 months	27	1	28	1	_	-0.00 [-0.10, 0.10]	7.95
(Accrombessi et al., 2023) at 18 months	38	1	39	1	_	-0.00 [-0.08, 0.08]	14.01
(Lukole et al., 2024) at 36 months	28	2	34	2 ·		-0.02 [-0.14, 0.10]	5.60
Manfred Accrombessi et al., 2024 at 36 months	28	2	26	2		-0.00 [-0.14, 0.13]	4.56
Overall Heterogeneity: $r^2 = 0.00$, $l^2 = 0.01\%$, $H^2 = 1.00$ Test of $\theta = \theta_j$: Q(8) = 0.10, p = 1.00 Test of $\theta = 0$: z = -0.33, p = 0.74					1 0 .1	-0.00 [-0.03, 0.02] 2	

Random-effects ML model

Figure 37: Forest plots shows Pooled post-intervention effectiveness and efficacy of Pyriproxyfen long-lasting insecticidal nets (LLINs) versus pyrethroid-only LLINs malaria infection reduction in Africa 2024.

The Subgroup analysis of post-intervention follow up effectiveness and efficacy of pyriproxyfen long-lasting insecticidal nets (LLINs) showed a significant reduction in malaria infection among children over different durations, with a 1% reduction at twelve months and 1% at 36 months post-distribution of LLINs, compared to pyrethroid-only LLINs (ARR = -0.01, 95% CI = -0.08, 0.08), but has no difference in overall effectives and efficacy. See details in Figure 38

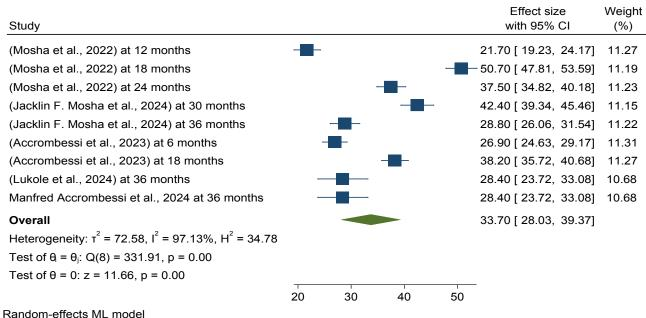
Study	Treat Yes		Cor Yes			Risk diff. with 95% Cl	Weight (%)
6				-			
(Accrombessi et al., 2023) at 6 months	27	1	28	1		-0.00 [-0.10, 0.10]	7.95
Heterogeneity: $\tau^2 = 0.00$, $I^2 = .\%$, $H^2 = .$						-0.00 [-0.10, 0.10]	
Test of $\theta_i = \theta_j$: Q(0) = 0.00, p = .							
12							
(Mosha et al., 2022) at 12 months	22	1	31	1		-0.01 [-0.13, 0.10]	6.19
Heterogeneity: $\tau^2 = 0.00$, $I^2 = .\%$, $H^2 = .$						-0.01 [-0.13, 0.10]	
Test of $\theta_i = \theta_j$: Q(0) = 0.00, p = .							
18							
(Mosha et al., 2022) at 18 months	51	1	52	1		-0.00 [-0.06, 0.06]	21.58
(Accrombessi et al., 2023) at 18 months	38	1	39	1		-0.00 [-0.08, 0.08]	14.01
Heterogeneity: $\tau^2 = 0.00$, $I^2 = 0.00\%$, $H^2 = 1.00$						-0.00 [-0.05, 0.05]	
Test of $\theta_{i} = \theta_{j}$: Q(1) = 0.00, p = 0.98							
24							
(Mosha et al., 2022) at 24 months	38	1	45	1		-0.00 [-0.08, 0.07]	14.39
Heterogeneity: $\tau^2 = 0.00$, $I^2 = .\%$, $H^2 = .$						-0.00 [-0.08, 0.07]	
Test of $\theta_i = \theta_j$: Q(0) = -0.00, p = .							
30							
(Jacklin F. Mosha et al., 2024) at 30 months	42	2	53	2		-0.01 [-0.08, 0.06]	16.66
Heterogeneity: $\tau^2 = 0.00$, $I^2 = .\%$, $H^2 = .$						-0.01 [-0.08, 0.06]	
Test of $\theta_i = \theta_j$: Q(0) = 0.00, p = .							
36							
(Jacklin F. Mosha et al., 2024) at 36 months	29	1	37	1	·	-0.01 [-0.10, 0.09]	9.07
(Lukole et al., 2024) at 36 months	28	2	34	2		-0.02 [-0.14, 0.10]	5.60
Manfred Accrombessi et al., 2024 at 36 months	28	2	26	2		-0.00 [-0.14, 0.13]	4.56
Heterogeneity: $\tau^2 = 0.00$, $I^2 = 0.01\%$, $H^2 = 1.00$						-0.01 [-0.08, 0.06]	
Test of $\theta_i = \theta_j$: Q(2) = 0.03, p = 0.98							
Overall					•	-0.00 [-0.03, 0.02]	
Heterogeneity: $\tau^2 = 0.00$, $I^2 = 0.01\%$, $H^2 = 1.00$							
Test of $\theta_i = \theta_j$: Q(8) = 0.10, p = 1.00							
Test of group differences: $Q_b(5) = 0.07$, p = 1.00						1	
					1 0 .1	.2	
Random-effects ML model							

Figure 38: Forest plots shows subgroup analysis of post-intervention follow up effectiveness and efficacy of Pyriproxyfen long-lasting insecticidal nets (LLINs) versus pyrethroid-only LLINs malaria infection reduction in Africa 2024.

Pooled post-intervention Malaria infection prevalence in selected children using different long-lasting insecticidal nets (LLINs) as malaria control in Africa

This randomized control trial meta-analysis found that the pooled prevalence of postintervention malaria infection among children using pyriproxyfen long-lasting insecticidal nets (LLINs) over different durations (6, 12, 18, 24, and 36 months) was 33.70 per 100 children (95% CI: 28.03–39.37%), while it was higher in the control group/pyrethroid-only LLINs

(40.84% per 100 children) (95% CI: 32.45%, 49.22%) in Africa (see details in Figure 38 and Figure 49).



Random-effects ML model

Figure 39: Forest plots shows *Pooled post-intervention malaria infection prevalence in* selected children using pyriproxyfen long-lasting insecticidal nets (LLINs) as malaria control in Africa 2024

Publication bias was checked using funnel plots looking at symmetrical distribution, and it was objectively verified using Egger's regression test, which revealed that there was no publication bias (p < 0.174) (Figure 40).

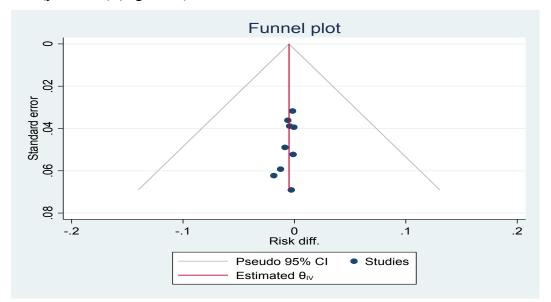


Figure 40: Funnel plot showing the distribution of included studies pooled malaria infection risk reduction among children using Pyriproxyfen long-lasting insecticidal nets (LLINs) versus pyrethroid-only LLINs for malaria control in Africa in 2024.

Pooled post-intervention effectiveness and efficacy of chlorfenapyr long-lasting insecticidal nets (LLINs) versus pyrethroid-only LLINs malaria infection reduction in Africa

This study determined that post intervention effectiveness and efficacy of chlorfenapyr longlasting insecticidal nets (LLINs) in malaria infection risk reduction in children over different durations (6, 12, 18, 24, and 36 months) was reduced by 1% as compared to the standard or control of the pyrethroid-only group (ARR = -0.01, 95% CI = -0.04, 0.02). See details in Figure 41.

Study	Treati Yes		Con Yes			Risk diff. with 95% CI	Weight (%)
(Mosha et al., 2022) at 12 months	16	1	31	1		-0.02 [-0.16, 0.11]	5.65
(Mosha et al., 2022) at 18 months	41	1	52	1		-0.01 [-0.08, 0.06]	22.35
(Mosha et al., 2022) at 24 months	26	1	45	1		-0.01 [-0.11, 0.08]	12.20
(Jacklin F. Mosha et al., 2024) at 30 months	42	2	53	2	·	-0.01 [-0.08, 0.07]	21.01
(Jacklin F. Mosha et al., 2024) at 36 months	23	1	37	1		-0.01 [-0.12, 0.09]	9.29
(Accrombessi et al., 2023) at 6 months	16	1	28	1		-0.02 [-0.15, 0.12]	6.07
(Accrombessi et al., 2023) at 18 months	28	1	39	1		-0.01 [-0.10, 0.08]	13.20
(Lukole et al., 2024) at 36 months	18	2	34	2		-0.03 [-0.18, 0.12]	4.87
Manfred Accrombessi et al., 2024 at 36 months	23	2	26	2		0.00 [-0.14, 0.15]	5.37
Overall					•	-0.01 [-0.04, 0.02]	
Heterogeneity: $\tau^2 = 0.00$, $I^2 = 0.01\%$, $H^2 = 1.00$							
Test of $\theta_i = \theta_j$: Q(8) = 0.18, p = 1.00							
Test of θ = 0: z = -0.62, p = 0.54							
				2	1 0 .1	.2	
Random-effects ML model							

Figure 41: Forest plots shows Pooled post-intervention effectiveness and efficacy of chlorfenapyr long-lasting insecticidal nets (LLINs) versus pyrethroid-only LLINs malaria infection reduction in Africa 2024

The Subgroup analysis of post-intervention follow up effectiveness and efficacy of chlorfenapyr long-lasting insecticidal nets (LLINs) showed a significant reduction in malaria infection among children over different durations, with a 2% reduction at twelve months and 1% at 36 months post-distribution of LLINs, compared to pyrethroid-only LLINs (ARR = -0.01, 95% CI = -0.04, 0.02). See details in Figure 42.

Study	Treat Yes		Cor Yes			Risk diff. with 95% Cl	Weight (%)
6							. ,
(Accrombessi et al., 2023) at 6 months	16	1	28	1	_	-0.02 [-0.15, 0.12]	6.07
Heterogeneity: $\tau^2 = 0.00$, $I^2 = .\%$, $H^2 = .$						-0.02 [-0.15, 0.12]	
Test of $\theta_{j} = \theta_{j}$: Q(0) = 0.00, p = .							
12							
(Mosha et al., 2022) at 12 months	16	1	31	1		-0.02 [-0.16, 0.11]	5.65
Heterogeneity: $\tau^2 = 0.00$, $I^2 = .\%$, $H^2 = .$						-0.02 [-0.16, 0.11]	
Test of $\theta_j = \theta_j$: Q(0) = 0.00, p = .							
18							
(Mosha et al., 2022) at 18 months	41	1	52	1		-0.01 [-0.08, 0.06]	22.35
(Accrombessi et al., 2023) at 18 months	28	1	39	1		-0.01 [-0.10, 0.08]	13.20
Heterogeneity: $\tau^2 = 0.00$, $I^2 = 0.00\%$, $H^2 = 1.00$					-	-0.01 [-0.06, 0.05]	
Test of $\theta_j = \theta_j$: Q(1) = 0.00, p = 0.97							
24							
(Mosha et al., 2022) at 24 months	26	1	45	1	_	-0.01 [-0.11, 0.08]	12.20
Heterogeneity: $\tau^2 = 0.00$, $I^2 = .\%$, $H^2 = .$						-0.01 [-0.11, 0.08]	
Test of $\theta_i = \theta_i$: Q(0) = 0.00, p = .							
30							
(Jacklin F. Mosha et al., 2024) at 30 months	42	2	53	2		-0.01 [-0.08, 0.07]	21.01
Heterogeneity: $\tau^2 = 0.00$, $I^2 = .\%$, $H^2 = .$						-0.01 [-0.08, 0.07]	
Test of $\theta_i = \theta_i$: Q(0) = 0.00, p = .							
36							
(Jacklin F. Mosha et al., 2024) at 36 months	23	1	37	1	_	-0.01 [-0.12, 0.09]	9.29
(Lukole et al., 2024) at 36 months	18	2	34	2		-0.03 [-0.18, 0.12]	4.87
Manfred Accrombessi et al., 2024 at 36 months	23	2	26	2		0.00 [-0.14, 0.15]	5.37
Heterogeneity: $\tau^2 = 0.00$, $I^2 = 0.00\%$, $H^2 = 1.00$						-0.01 [-0.09, 0.06]	
Test of $\theta_i = \theta_j$: Q(2) = 0.10, p = 0.95							
Overall					•	-0.01 [-0.04, 0.02]	
Heterogeneity: $\tau^2 = 0.00$, $I^2 = 0.01\%$, $H^2 = 1.00$							
Test of $\theta_i = \theta_j$: Q(8) = 0.18, p = 1.00							
Test of group differences: $Q_0(5) = 0.08$, p = 1.00				-		_	
				2	21 0 .1	.2	
Random-effects ML model							

Figure 42: Forest plots shows subgroup analysis of post-intervention follow up effectiveness and efficacy of chlorfenapyr long-lasting insecticidal nets (LLINs) versus pyrethroid-only LLINs malaria infection reduction in Africa 2024.

Pooled post-intervention malaria infection prevalence in selected children using chlorfenapyr long-lasting insecticidal nets (LLINs) as malaria control in Africa

This randomized control trial meta-analysis found that the pooled prevalence of postintervention malaria infection among children using chlorfenapyr long-lasting insecticidal nets (LLINs) over different durations (6, 12, 18, 24, and 36 months) was 25.58 per 100 children (95% CI: 19.52–31.64%), while it was doubled in the control group/pyrethroid-only LLINs

(40.84% per 100 children) (95% CI: 32.45%, 49.22%) in Africa (see details in Figure 43 and Figure 49).

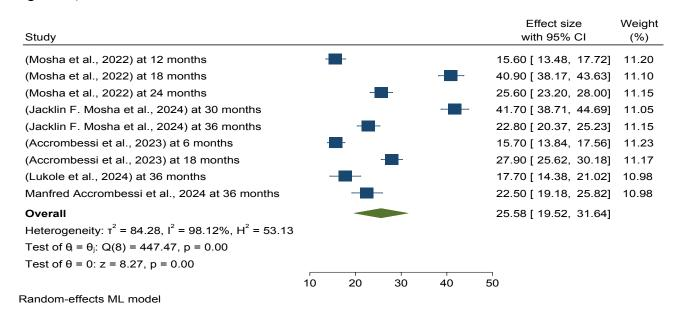


Figure 43: Forest plots shows *Pooled post-intervention malaria infection prevalence in selected children using chlorfenapyr long-lasting insecticidal nets (LLINs) as malaria control in Africa 2024*

Publication bias was checked using funnel plots looking at symmetrical distribution, and it was objectively verified using Egger's regression test, which revealed that there was no publication bias (p < 0.9125) (Figure 44).

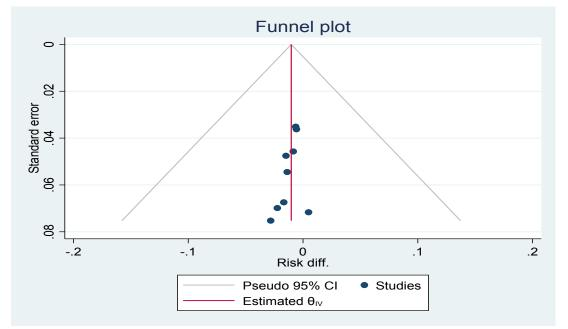


Figure 44: Funnel plot showing the distribution of included studies pooled malaria infection risk reduction among children using chlorfenapyr long-lasting insecticidal nets (LLINs) versus pyrethroid-only LLINs for malaria control in Africa in 2024.

medRxiv preprint doi: https://doi.org/10.1101/2024.07.31.24311306; this version posted August 1, 2024. The copyright holder for this preprint (which was not certified by peer review) is the author/funder, who has granted medRxiv a license to display the preprint in perpetuity.

perpetuity. It is made available under a CC-BY 4.0 International license .

Pooled post-intervention effectiveness and efficacy of Piperonyl butoxide long-lasting insecticidal nets (LLINs) versus pyrethroid-only LLINs malaria infection reduction in Africa

This study determined that post intervention effectiveness and efficacy of piperonyl butoxide long-lasting insecticidal nets (LLINs) in malaria infection risk reduction in children over different durations (6, 12, 18, 24, and 36 months) was reduced by 1% as compared to the standard or control of the pyrethroid-only group (ARR = -0.01, 95% CI = -0.02, 0.01). See details in Figure 45.

Study	Treat Yes		Cor Yes			Risk diff. with 95% Cl	Weight (%)
(Mosha et al., 2022) at 12 months	19	1	31	1		-0.02 [-0.14, 0.11]	2.04
(Mosha et al., 2022) at 18 months	43	1	52	1		-0.01 [-0.07, 0.06]	6.85
(Mosha et al., 2022) at 24 months	41	1	45	1		-0.00 [-0.08, 0.07]	5.82
(Protopopoff et al., 2018) at 4 months	46	2	55	2		-0.01 [-0.07, 0.06]	6.99
(Protopopoff et al., 2018) at 9 months	31	2	55	2		-0.02 [-0.10, 0.07]	4.29
(Protopopoff et al., 2018) at 16 months	35	2	53	2		-0.01 [-0.09, 0.07]	5.07
(Protopopoff et al., 2018) at 21 months	46	2	68	1		-0.01 [-0.07, 0.05]	8.28
(Jacklin F. Mosha et al., 2024) at 30 months	49	2	53	2		-0.00 [-0.07, 0.06]	7.23
(Jacklin F. Mosha et al., 2024) at 36 months	32	1	37	1		-0.01 [-0.10, 0.09]	3.77
(Protopopoff et al., 2023) at 28 months	69	1	81	1		-0.00 [-0.04, 0.03]	23.68
(Protopopoff et al., 2023) at 33 months	50	1	59	1	— — —	-0.00 [-0.06, 0.05]	10.66
Maiteki-Sebuguzi et al., 2023 at 6 months	13	1	15	1		-0.01 [-0.15, 0.14]	1.44
Maiteki-Sebuguzi et al., 2023 at 25 months	17	1	20	1		-0.01 [-0.12, 0.11]	2.22
(Staedke et al., 2020) at 6 months	11	1	14	1		-0.01 [-0.16, 0.15]	1.31
(Staedke et al., 2020) at 12 months	11	0	13	1	_	-0.00 [-0.16, 0.15]	1.25
(Staedke et al., 2020) at 18 months	12	1	14	1		-0.00 [-0.15, 0.14]	1.43
(Minakawa et al., 2021) at 5 months	31	2	45	2	_	-0.01 [-0.12, 0.09]	2.81
(Minakawa et al., 2021) at 12 months	35	2	47	3		-0.01 [-0.11, 0.09]	3.12
(Lukole et al., 2024) at 36 months	24	2	34	2		-0.03 [-0.17, 0.10]	1.74
Overall					•	-0.01 [-0.02, 0.01]	
Heterogeneity: $\tau^2 = 0.00$, $I^2 = 0.02\%$, $H^2 = 1.00$							
Test of $\theta_i = \theta_j$: Q(18) = 0.39, p = 1.00							
Test of θ = 0: z = -0.81, p = 0.42							
-					21 0 .1	.2	
Random-effects MI model					•		

Random-effects ML model

Figure 45: Forest plots shows Pooled post-intervention effectiveness and efficacy of Piperonyl butoxide long-lasting insecticidal nets (LLINs) versus pyrethroid-only LLINs malaria infection reduction in Africa 2024

The Subgroup analysis of post-intervention follow up effectiveness and efficacy of Piperonyl butoxide long-lasting insecticidal nets (LLINs) showed a significant reduction in malaria infection among children over different durations, with a 2% reduction at nine months and 1% at 36 months post-distribution of LLINs, compared to pyrethroid-only LLINs (ARR = -0.01, 95% CI = -0.02, 0.01). See details in Figure 46.

4 (Protopopoff et al., 2018) at 4 months Heterogeneity: $τ^2 = 0.00$, $l^2 = .%$, $H^2 = .$ Fest of $θ_i = θ_i$: Q(0) = 0.00, p = . 5 (Minakawa et al., 2021) at 5 months Heterogeneity: $τ^2 = 0.00$, $l^2 = .%$, $H^2 = .$ Fest of $θ_i = θ_i$: Q(0) = -0.00, p = .	46 31	2	55	2		-0.01 [-0.07, 0.06]	6.99
Minakawa et al., 2021) at 5 months Heterogeneity: τ² = 0.00, I² = .%, H² = .	31					-0.01 [-0.07, 0.06]	
	51	2	45	2		-0.01 [-0.12, 0.09] -0.01 [-0.12, 0.09]	2.81
3							
Maiteki-Sebuguzi et al., 2023 at 6 months Staedke et al., 2020) at 6 months Heterogeneity: $\tau^2 = 0.00$, $I^2 = 0.00$ %, $H^2 = 1.00$ Fost of $\theta_i = \theta_i$: Q(1) = 0.00, p = 0.99	13 11	1 1	15 14	1 1		-0.01 [-0.15, 0.14] -0.01 [-0.16, 0.15] -0.01 [-0.11, 0.10]	1.44 1.31
Protopopoff et al., 2018) at 9 months Heterogeneity: $r^2 = 0.00$, $l^2 = .%$, $H^2 = .$ Fest of θ = θ _j : Q(0) = 0.00, p = .	31	2	55	2		-0.02 [-0.10, 0.07] -0.02 [-0.10, 0.07]	4.29
12							
Mosha et al., 2022) at 12 months Staedke et al., 2020) at 12 months	19 11	1 0	31 13	1 1		-0.02 [-0.14, 0.11] -0.00 [-0.16, 0.15]	2.04 1.25
Hinakawa et al., 2021) at 12 months Heterogeneity: $\tau^2 = 0.00$, $l^2 = 0.00\%$, $H^2 = 1.00$ Fest of $\theta_i = \theta_j$: Q(2) = 0.02, p = 0.99	35	2	47	3		-0.01 [-0.11, 0.09] -0.01 [-0.08, 0.06]	3.12
16							
Protopopoff et al., 2018) at 16 months Heterogeneity: $\tau^2 = 0.00$, $t^2 = .%$, $H^2 = .$ Fest of $\theta_t = \theta_t$: Q(0) = -0.00, p = .	35	2	53	2		-0.01 [-0.09, 0.07] -0.01 [-0.09, 0.07]	5.07
18							
Mosha et al., 2022) at 18 months Staedke et al., 2020) at 18 months Heterogeneity: $\tau^2 = 0.00$, $I^2 = 0.01\%$, $H^2 = 1.00$ Fost of $\theta = \theta_i$: Q(1) = 0.00, p = 0.98	43 12	1 1	52 14	1	•	-0.01 [-0.07, 0.06] -0.00 [-0.15, 0.14] -0.01 [-0.07, 0.06]	6.85 1.43
21 Protopopoff et al., 2018) at 21 months Heterogeneity: $τ^2 = 0.00$, $1^2 = .%$, $H^2 = .$ Γest of θ = θ _j : Q(0) = 0.00, p = .	46	2	68	1	•	-0.01 [-0.07, 0.05] -0.01 [-0.07, 0.05]	8.28
24 Mosha et al., 2022) at 24 months Heterogeneity: $τ^2 = 0.00$, $1^2 = .%$, $H^2 = .Γest of θi = θi: Q(0) = 0.00, p = .$	41	1	45	1		-0.00 [-0.08, 0.07] -0.00 [-0.08, 0.07]	5.82
25							
Maiteki-Sebuguzi et al., 2023 at 25 months Heterogeneity: $\tau^2 = 0.00$, $t^2 = .%$, $H^2 = .$ Fest of $\theta_t = \theta_t$: Q(0) = 0.00, p = .	17	1	20	1		-0.01 [-0.12, 0.11] -0.01 [-0.12, 0.11]	2.22
28 Protopopoff et al., 2023) at 28 months Heterogeneity: $τ^2 = 0.00$, $1^2 = .%$, $H^2 = .$ Γest of θ = θ _j : Q(0) = -0.00, p = .	69	1	81	1	-	-0.00 [-0.04, 0.03] -0.00 [-0.04, 0.03]	23.68
30 (Jacklin F. Mosha et al., 2024) at 30 months Heterogeneity: $τ^2 = 0.00$, $1^2 = .%$, $H^2 = .$ Γest of θ _i = θ _i : Q(0) = 0.00, p = .	49	2	53	2		-0.00 [-0.07, 0.06] -0.00 [-0.07, 0.06]	7.23
33 Protopopoff et al., 2023) at 33 months Heterogeneity: $τ^2 = 0.00$, $I^2 = .%$, $H^2 = .$ Γest of θ = θ _j : Q(0) = -0.00, p = .	50	1	59	1	•	-0.00 [-0.06, 0.05] -0.00 [-0.06, 0.05]	10.66
36							
Jacklin F. Mosha et al., 2024) at 36 months (Lukole et al., 2024) at 36 months Heterogeneity: $\tau^2 = 0.00$, $l^2 = 0.00\%$, $H^2 = 1.00$ Fest of $\theta_i = \theta_j$: Q(1) = 0.10, p = 0.75	32 24	1 2	37 34	1 2		-0.01 [-0.10, 0.09] -0.03 [-0.17, 0.10] -0.01 [-0.09, 0.06]	3.77 1.74
Dverall Heterogeneity: τ ² = 0.00, l ² = 0.02%, H ² = 1.00 Γest of θ = θ; Q(18) = 0.39, p = 1.00					•	-0.01 [-0.02, 0.01]	
Test of group differences: $Q_b(13) = 0.27$, p = 1.	00						

Figure 46: Forest plots shows subgroup analysis of post-intervention follow up effectiveness and efficacy of piperonyl butoxide long-lasting insecticidal nets (LLINs) versus pyrethroidonly LLINs malaria infection reduction in Africa 2024.

Pooled post-intervention malaria infection prevalence in selected children using piperonyl butoxide long-lasting insecticidal nets (LLINs) in Africa

This randomized control trial meta-analysis found that the pooled prevalence of postintervention malaria infection among children using piperonyl butoxide long-lasting insecticidal nets (LLINs) over different durations (6, 12, 18, 24, and 36 months) was 32.38 per 100 children (95% CI: 25.27-39.50%), while it was slightly higher in the control group/pyrethroid-only LLINs (40.84% per 100 children) (95% CI: 32.45%, 49.22%) in Africa (see details in Figure 47 and Figure 49).

Study							Effect s with 95%		Weight (%)
(Mosha et al., 2022) at 12 months						1	9.20 [16.84	, 21.56]	5.28
(Mosha et al., 2022) at 18 months						4	3.30 [40.45	, 46.15]	5.26
(Mosha et al., 2022) at 24 months						4	0.70 [37.99	, 43.41]	5.27
(Protopopoff et al., 2018) at 4 months						4	6.00 [42.87	, 49.13]	5.25
(Protopopoff et al., 2018) at 9 months			ŀ			3	1.00 [27.95	, 34.05]	5.26
(Protopopoff et al., 2018) at 16 months			·			3	5.00 [32.02	, 37.98]	5.26
(Protopopoff et al., 2018) at 21 months				-		4	6.00 [42.84	, 49.16]	5.25
(Jacklin F. Mosha et al., 2024) at 30 months				·		4	9.20 [46.09	, 52.31]	5.25
(Jacklin F. Mosha et al., 2024) at 36 months						3	2.20 [29.37	, 35.03]	5.26
(Protopopoff et al., 2023) at 28 months						6	9.30 [67.20	, 71.40]	5.28
(Protopopoff et al., 2023) at 33 months						4	9.90 [47.59	, 52.21]	5.28
Maiteki-Sebuguzi et al., 2023 at 6 months						1	2.80 [11.61	, 13.99]	5.30
Maiteki-Sebuguzi et al., 2023 at 25 months						1	7.10 [15.74	, 18.46]	5.30
(Staedke et al., 2020) at 6 months						1	1.00 [10.00	, 12.00]	5.30
(Staedke et al., 2020) at 12 months						1	1.00 [10.02	, 11.98]	5.30
(Staedke et al., 2020) at 18 months						1	2.00 [10.98	, 13.02]	5.30
(Minakawa et al., 2021) at 5 months			-			3	1.00 [26.75	, 35.25]	5.21
(Minakawa et al., 2021) at 12 months			-			3	5.00 [30.33	, 39.67]	5.19
(Lukole et al., 2024) at 36 months		-	-			2	4.10 [19.38	, 28.82]	5.19
Overall		•				3	2.38 [25.27	, 39.50]	
Heterogeneity: $r^2 = 248.20$, $I^2 = 99.64\%$, $H^2 = 277.77$									
Test of $\theta_i = \theta_i$: Q(18) = 5412.41, p = 0.00									
Test of θ = 0: z = 8.92, p = 0.00]			
Pandom offecto ML model	Ó	20	4(0	60	80			

Random-effects ML model

Figure 47: Forest plots shows Pooled post-intervention malaria infection prevalence in selected children using piperonyl butoxide long-lasting insecticidal nets (LLINs) in Africa 2024

Publication bias was checked using funnel plots looking at symmetrical distribution, and it was objectively verified using Egger's regression test, which revealed that there was no publication bias (p < 0.847) (Figure 48).

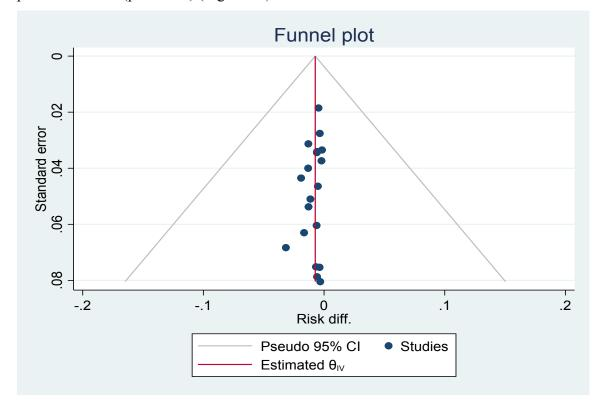


Figure 48: Funnel plot showing the distribution of included studies pooled malaria infection risk reduction among children using piperonyl butoxide long-lasting insecticidal nets (LLINs) versus pyrethroid-only LLINs for malaria control in Africa in 2024.

Pooled post-intervention malaria infection prevalence in selected children using pyrethroid-only **long-lasting insecticidal nets (LLINs) or** control group **in Africa**

This randomized control trial meta-analysis found that the pooled prevalence of postintervention malaria infection among children using pyrethroid-only LLINs or control group was 40.84% per 100 children) (95% CI: 32.45%, 49.22%) in Africa (see details in Figure 49).

Study				Effect size Weig with 95% CI (%
(Mosha et al., 2022) at 12 months	-			31.20 [28.49, 33.91] 5.0
(Mosha et al., 2022) at 18 months			-	52.30 [49.51, 55.09] 5.00
(Mosha et al., 2022) at 24 months		·		45.30 [42.48, 48.12] 5.00
(Protopopoff et al., 2018) at 4 months			-	55.00 [51.91, 58.09] 5.00
(Protopopoff et al., 2018) at 9 months			-	55.00 [51.81, 58.19] 5.00
(Protopopoff et al., 2018) at 16 months				53.00 [49.96, 56.04] 5.00
(Protopopoff et al., 2018) at 21 months			-	68.00 [65.17, 70.83] 5.0
(Jacklin F. Mosha et al., 2024) at 30 months				53.00 [49.84, 56.16] 5.00
(Jacklin F. Mosha et al., 2024) at 36 months		ł		37.40 [34.52, 40.28] 5.00
(Protopopoff et al., 2023) at 28 months				80.90 [79.19, 82.61] 5.02
(Protopopoff et al., 2023) at 33 months				58.60 [56.31, 60.89] 5.0
Maiteki-Sebuguzi et al., 2023 at 6 months				14.80 [13.63, 15.97] 5.03
Maiteki-Sebuguzi et al., 2023 at 25 months				19.80 [18.49, 21.11] 5.03
(Staedke et al., 2020) at 6 months				14.00 [12.91, 15.09] 5.03
(Staedke et al., 2020) at 12 months				13.00 [11.93, 14.07] 5.03
(Staedke et al., 2020) at 18 months				14.00 [12.92, 15.08] 5.03
(Minakawa et al., 2021) at 5 months				45.00 [40.11, 49.89] 4.9
(Minakawa et al., 2021) at 12 months		-	_	47.00 [41.90, 52.10] 4.94
(Lukole et al., 2024) at 36 months	-	-		33.70 [29.55, 37.85] 4.9
Manfred Accrombessi et al., 2024 at 36 months	-			26.20 [22.05, 30.35] 4.9
Overall				40.84 [32.45, 49.22]
Heterogeneity: r^2 = 363.46, I^2 = 99.73%, H^2 = 373.18				
Test of θ _i = θ _j : Q(19) = 9458.87, p = 0.00				
Test of θ = 0: z = 9.55, p = 0.00				
	20	40	60	80

Random-effects ML model

Figure 49: Forest plots shows pooled post-intervention malaria infection prevalence in selected children using pyrethroid-only long-lasting insecticidal nets (LLINs) or control group in Africa 2024

Publication bias was checked using funnel plots looking at symmetrical distribution, and it was objectively verified using Egger's regression test, which revealed that there was no publication bias (p < 0.066) (Figure 50).

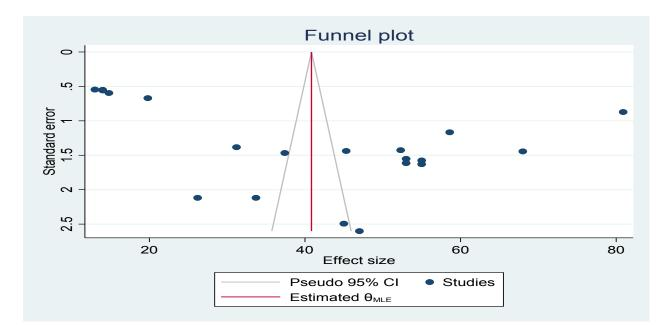


Figure 50: Funnel plot showing the distribution of included studies pooled malaria infection risk reduction among children using pyrethroid-only long-lasting insecticidal nets (LLINs) for malaria control in Africa in 2024

Pooled post-intervention effectiveness and efficacy of Pyriproxyfen long-lasting insecticidal nets (LLINs) versus pyrethroid-only LLINs Malaria case incidence reduction in children (aged 6 months to 10 years in Africa

The study assessed the post-intervention effectiveness and efficacy of Pyriproxyfen longlasting insecticidal nets (LLINs) in reducing malaria case incidence in children aged 6 months to 10 years over various durations compared to placebo/standard pyrethroid-only LLINs. Results showed no significant difference in reducing malaria case incidence (RR = -0.00). See details in Figure 51.

	Treat	ment	Con	itrol		Risk diff.	Weight
Study	Yes	No	Yes	No		with 95% CI	(%)
(Mosha et al., 2022) at 1Year	0	0	0	0		-0.01 [-1.43, 1.40]	0.70
(Mosha et al., 2022) at 2Years	1	0	1	0		-0.00 [-0.68, 0.67]	3.06
(Mosha et al., 2022) overall	0	0	0	0	·	-0.00 [-0.84, 0.83]	2.01
(Accrombessi et al., 2023) at 1Year	1	0	1	0		-0.01 [-0.67, 0.65]	3.23
(Accrombessi et al., 2023) at 2Year	1	0	1	0		0.01 [-0.29, 0.31]	15.50
(Accrombessi et al., 2023) overall	1	0	1	0		-0.00 [-0.30, 0.29]	15.97
(Lukole et al., 2024) overall at 36 monthss	0	0	0	0		-0.00 [-1.08, 1.07]	1.21
Manfred Accrombessi et al., 2024 at 36 months	1	0	1	0		0.00 [-0.32, 0.32]	13.79
Manfred Accrombessi et al., 2024 overall 36 months	1	0	1	0	-	0.01 [-0.17, 0.19]	44.53
Overall Heterogeneity: $\tau^2 = 0.00$, $I^2 = 0.00\%$, $H^2 = 1.00$ Test of $\theta_i = \theta_j$: Q(8) = 0.01, p = 1.00 Test of $\theta = 0$: z = 0.07, p = 0.95					*	0.00 [-0.11, 0.12]	
1000 - 0.2 - 0.07, p = 0.95				-2	-1 0 1	-	
Random-effects ML model				-2	-1 0 1		

Figure 51: Forest plots shows Pooled post-intervention effectiveness and efficacy of Pyriproxyfen long-lasting insecticidal nets (LLINs) versus pyrethroid-only LLINs Malaria case incidence reduction in children (aged 6 months to 10 years in Africa

Publication bias was checked using funnel plots looking at symmetrical distribution, and it was objectively verified using Egger's regression test, which revealed that there was no publication bias (p < 0.066) (Figure 52).

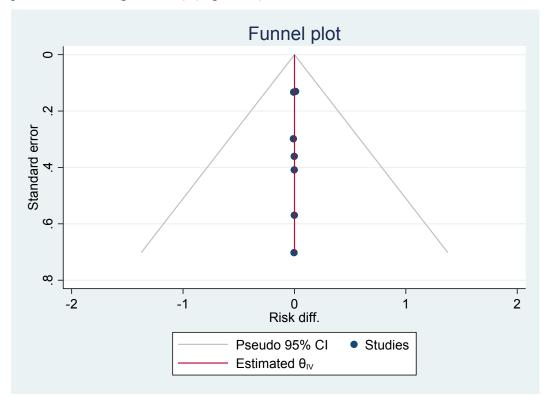
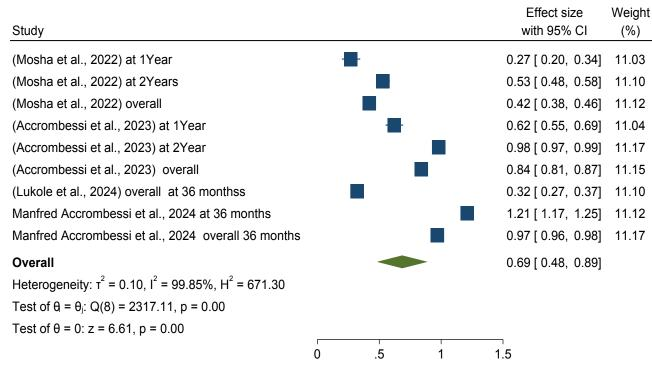


Figure 52: Funnel plot showing the distribution of included studies pooled effectiveness and efficacy of Pyriproxyfen long-lasting insecticidal nets (LLINs) versus pyrethroid-only LLINs Malaria case incidence reduction in children (aged 6 months to 10 years in Africa in 2024

Pooled post-intervention Malaria case incidence reduction in children (aged 6 months to 10 years using Pyriproxyfen long-lasting insecticidal nets (LLINs) versus pyrethroid-only LLINs in Africa

This randomized control trial meta-analysis found that the pooled post-intervention malaria case incidence among children (aged 6 months to 10 years using Pyriproxyfen long-lasting insecticidal nets (LLINs over different durations (12, 24, and 36 months) was 69 per 100 children years (95% CI: 0.46, 0.89), and in the control group/ pyrethroid-only LLINs was 46 per 100 children years) (95% CI: 0.28, 0.63) in Africa (see details in Figure 53 and Figure 57).



Random-effects ML model

Figure 53: Forest plots shows pooled post-intervention Malaria case incidence reduction in children (aged 6 months to 10 years using Pyriproxyfen long-lasting insecticidal nets (LLINs) versus pyrethroid-only LLINs in Africa 2024

Pooled post-intervention effectiveness and efficacy of chlorfenapyr long-lasting insecticidal nets (LLINs) versus pyrethroid-only LLINs malaria case incidence reduction in children aged 6 months to 10 years in Africa

This study evaluated the post-intervention effectiveness and efficacy of chlorfenapyr longlasting insecticidal nets (LLINs) in malaria case incidence reduction in children aged 6 months to 10 years over different durations, one year to 2 years, and overall reduction by 4% as compared to the standard or control of the pyrethroid-only group (ARR = -0.04, 95% CI = -0.33, 0.26). See details in Figure 54.

Study	Treati Yes		Con Yes			Risk diff. with 95% CI	Weight (%)
(Mosha et al., 2022) at 1Year	0	0	0	0		-0.13 [-2.35, 2.09]	1.81
(Mosha et al., 2022) at 2Years	0	0	1	0		-0.05 [-1.11, 1.02]	7.82
(Mosha et al., 2022) overall	0	0	0	0		-0.05 [-1.31, 1.21]	5.64
(Accrombessi et al., 2023) at 1Year	0	0	1	0		-0.07 [-1.10, 0.96]	8.40
(Accrombessi et al., 2023) at 2Year	1	0	1	0		-0.02 [-0.49, 0.46]	39.79
(Accrombessi et al., 2023) overall	1	0	1	0		-0.03 [-0.55, 0.48]	33.75
(Lukole et al., 2024) overall	0	0	0	0		-0.08 [-1.87, 1.70]	2.79
Overall					•	-0.04 [-0.33, 0.26]	
Heterogeneity: $\tau^2 = 0.00$, $I^2 = 0.00\%$,	$H^2 = 1.0$	00					
Test of $\theta_i = \theta_i$: Q(6) = 0.02, p = 1.00							
Test of θ = 0: z = -0.23, p = 0.81							
					-2 -1 0 1	2	
Random-effects ML model							

Figure 54: Forest plots shows pooled post-intervention effectiveness and efficacy of chlorfenapyr long-lasting insecticidal nets (LLINs) versus pyrethroid-only LLINs malaria case incidence reduction in children aged 6 months to 10 years in Africa 2024

This randomized control trial meta-analysis found that the pooled post-intervention malaria case incidence among children (aged 6 months to 10 years using chlorfenapyr long-lasting insecticidal nets (LLINs) and control group/pyrethroid-only LLINs over different durations (12, 24, and 36 months) was the same 46 per 100 children years (95% CI: 0.28, 0.63) in Africa (see details in Figure 55 and Figure 58).

Study			Effect size with 95% CI	Weight (%)
(Mosha et al., 2022) at 1Year			0.13 [0.06, 0.20]	11.01
(Mosha et al., 2022) at 2Years	-	-	0.31 [0.25, 0.37]	11.09
(Mosha et al., 2022) overall			0.23 [0.18, 0.28]	11.14
(Accrombessi et al., 2023) at 1Year	-		0.36 [0.28, 0.44]	10.95
(Accrombessi et al., 2023) at 2Year		-	0.69 [0.64, 0.74]	11.14
(Accrombessi et al., 2023) overall		- -	0.56 [0.52, 0.60]	11.15
(Lukole et al., 2024) overall at 36 monthss	-		0.16 [0.11, 0.21]	11.11
Manfred Accrombessi et al., 2024 at 36 months			0.96 [0.94, 0.98]	11.21
Manfred Accrombessi et al., 2024 overall 36 months			0.70 [0.68, 0.72]	11.20
Overall	-		0.46 [0.28, 0.63]	
Heterogeneity: $\tau^2 = 0.07$, $I^2 = 99.48\%$, $H^2 = 191.06$				
Test of θ _i = θ _i : Q(8) = 2158.12, p = 0.00				
Test of θ = 0: z = 5.07, p = 0.00				
	0	.5	1	
Random-effects ML model				

Figure 55: Forest plots shows pooled post-intervention Malaria case incidence reduction in children (aged 6 months to 10 years using chlorfenapyr long-lasting insecticidal nets (LLINs) for malaria control in Africa 2024

medRxiv preprint doi: https://doi.org/10.1101/2024.07.31.24311306; this version posted August 1, 2024. The copyright holder for this preprint (which was not certified by peer review) is the author/funder, who has granted medRxiv a license to display the preprint in

perpetuity. It is made available under a CC-BY 4.0 International license .

Pooled post-intervention effectiveness and efficacy of Piperonyl butoxide long-lasting insecticidal nets (LLINs) versus pyrethroid-only LLINs malaria case incidence reduction in children aged 6 months to 10 years in Africa

This study determined that post intervention effectiveness and efficacy of piperonyl butoxide long-lasting insecticidal nets (LLINs) in malaria case incidence reduction in children aged 6 months to 10 years over different durations, one year to 2 years, and overall reduced by 3% as compared to the standard or control of the pyrethroid-only group (ARR = -0.03, 95% CI = -0.57, 0.5). See details in Figure 56.

Chudu	Treat					Risk diff.	Weight
Study	Yes	NO	Yes	NO		with 95% CI	(%)
(Mosha et al., 2022) at 1Year	0	0	0	0		-0.15 [-2.37, 2.07]	5.79
(Mosha et al., 2022) at 2Years	0	0	1	0		-0.02 [-0.82, 0.77]	45.24
(Mosha et al., 2022) overall	0	0	0	0		-0.02 [-0.97, 0.94]	31.30
(Lukole et al., 2024) overall at 36 monthss	0	0	0	0		-0.04 [-1.31, 1.23]	17.67
Overall					-	-0.03 [-0.57, 0.50]	
Heterogeneity: $\tau^2 = 0.00$, $I^2 = 0.00\%$, $H^2 = 1.0$	00						
Test of $\theta_i = \theta_j$: Q(3) = 0.01, p = 1.00							
Test of θ = 0: z = -0.12, p = 0.91							
					-2 -1 0 1	2	
Pandom offacts MI model							

Random-effects ML model

Figure 56: Forest *plots shows pooled* post-intervention effectiveness and efficacy of Piperonyl butoxide long-lasting insecticidal nets (LLINs) versus pyrethroid-only LLINs malaria case incidence reduction in children aged 6 months to 10 years in Africa 2024

This randomized control trial meta-analysis found that the pooled post-intervention malaria case incidence among children (aged 6 months to 10 years using piperonyl butoxide longlasting insecticidal nets (LLINs) over different durations (12, 24, and 36 months) was 31per 100 children years (95% CI: 0.19, 0.43), and in the control group/ pyrethroid-only LLINs was 46 per 100 children years) (95% CI: 0.28, 0.63) in Africa (see details in Figure 57 and Figure 58).

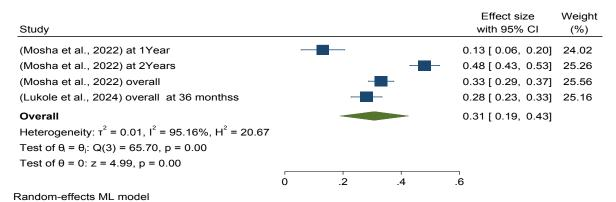


Figure 57: Forest plots shows pooled post-intervention Malaria case incidence reduction in children (aged 6 months to 10 years using piperonyl butoxide long-lasting insecticidal nets (LLINs) for malaria control in Africa 2024

This randomized control trial meta-analysis found that the pooled prevalence of postintervention malaria case incidence among children (aged 6 months to 10 years using pyrethroid-only LLINs or control standard care over different durations (12, 24, and 36 months) was 46 per 100 children years (95% CI: 0.28, 0.63) in Africa (see details in Figure 37).

Ottatu			Effect size	Weight
Study			with 95% CI	(%)
(Mosha et al., 2022) at 1Year			0.13 [0.06, 0.20	0] 11.01
(Mosha et al., 2022) at 2Years		-	0.31 [0.25, 0.37	7] 11.09
(Mosha et al., 2022) overall	•	ŀ	0.23 [0.18, 0.28	3] 11.14
(Accrombessi et al., 2023) at 1Year			0.36 [0.28, 0.44	4] 10.95
(Accrombessi et al., 2023) at 2Year		-	0.69 [0.64, 0.74	4] 11.14
(Accrombessi et al., 2023) overall		-	0.56 [0.52, 0.60)] 11.15
(Lukole et al., 2024) overall at 36 monthss	-		0.16 [0.11, 0.2 ²	1] 11.11
Manfred Accrombessi et al., 2024 at 36 months			0.96 [0.94, 0.98	3] 11.21
Manfred Accrombessi et al., 2024 overall 36 months			0.70 [0.68, 0.72	2] 11.20
Overall			0.46 [0.28, 0.63	3]
Heterogeneity: $\tau^2 = 0.07$, $I^2 = 99.48\%$, $H^2 = 191.06$				
Test of $\theta_i = \theta_j$: Q(8) = 2158.12, p = 0.00				
Test of θ = 0: z = 5.07, p = 0.00				
	0	.5	1	
Pandom offects ML model				

Random-effects ML model

Figure 58: Forest plots shows *pooled post-intervention Malaria case incidence reduction in children (aged 6 months to 10 years using pyrethroid-only long-lasting insecticidal nets (LLINs) for malaria control in Africa 2024*

Post-intervention: pooled mean indoor vector density per household per night

This meta-analysis determined entomological outcomes effectiveness and efficacy in terms of mean indoor vector density per household per night reduction by using different long-lasting insecticidal nets (LLINs) in Africa.

The forest plot demonstrates that pyriproxyfen long-lasting insecticidal nets significantly reduce pooled mean indoor vector density in Africa by 1% as compared to standard care/pyrethroid-only LLINs treatment in Africa (ARR = 0.01, 95% CI = -0.05, 0.08), with the included studies were homogeneous ($I^2 = 0.00\%$). See details in Figure 59.

medRxiv preprint doi: https://doi.org/10.1101/2024.07.31.24311306; this version posted August 1, 2024. The copyright holder for this preprint (which was not certified by peer review) is the author/funder, who has granted medRxiv a license to display the preprint in

perpetuity. It is made available under a CC-BY 4.0 International license .

	Treat	ment	Con	itrol		Risk diff.	Weight
Study	Yes	No	Yes	No		with 95% CI	(%)
Matowo NS, et al. 2023 at 1Year	1	0	2	1		0.09 [-1.06, 0.89]	0.43
Matowo NS, et al. 2023at 2Years	6	1	5	1		0.01 [-0.35, 0.37]	3.13
Matowo NS, et al. 2023at 3 Years	2	0	2	0		0.00 [-0.72, 0.72]	0.80
Matowo NS, et al. 2023 overall	3	0	3	0		-0.00 [-0.46, 0.46]	1.96
(Mosha et al., 2022) at 1 year	1	0	2	1		-0.07 [-0.88, 0.75]	0.62
(Mosha et al., 2022) at 2years	9	1	8	1		0.01 [-0.27, 0.29]	5.35
(Mosha et al., 2022) at overall	6	1	5	1		0.00 [-0.33, 0.34]	3.69
(Jacklin F. Mosha et al., 2024)	3	1	3	1		0.01 [-0.55, 0.57]	1.32
(Accrombessi et al., 2023) at I year	14	2	23	2		-0.03 [-0.22, 0.17]	10.86
(Accrombessi et al., 2023) at 2years	13	2	23	2		-0.03 [-0.24, 0.17]	9.92
(Accrombessi et al., 2023) overall	14	1	23	2		-0.02 [-0.20, 0.15]	13.36
Manfred Accrombessi et al., 2024 at 36 months	16	1	20	2		0.07 [-0.08, 0.22]	18.88
Manfred Accrombessi et al., 2024 at Overall (3 years combined)	15	0	22	1	-	0.04 [-0.08, 0.15]	29.69
Overall					•	0.01 [-0.05, 0.08]	
Heterogeneity: $\tau^2 = 0.00$, $I^2 = 0.00\%$, $H^2 = 1.00$							
Test of $\theta_i = \theta_i$: Q(12) = 1.33, p = 1.00							
Test of θ = 0: z = 0.45, p = 0.65							
					-15 0 .5	1	

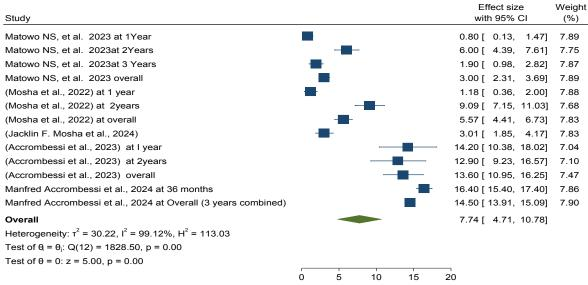
Random-effects ML model

Figure 59: Forest plot shows the effectiveness and efficacy of pyriproxyfen long-lasting insecticidal nets (LLINs) in pooled mean indoor vector density reduction compared to pyrethroid-only LLINs in Africa in 2024.

Post-intervention pooled mean indoor vector density per household per nights among

pyriproxyfen long-lasting insecticidal nets intervention

The study revealed that the pooled mean indoor vector density per household per night in the pyriproxyfen LLIN intervention was 7.74, which slightly lower than pyrethroid-only LLINs or control groups, with a mean of 8.04 per household per night as shown in Figures 60 and 68.



Random-effects ML model

Figure 60: Forest plot shows post-intervention pooled mean indoor vector density per household per nights among pyriproxyfen long-lasting insecticidal nets intervention in Africa 2024

Publication bias was checked using funnel plots looking at symmetrical distribution, and it was objectively verified using Egger's regression test, which revealed that there was no publication bias (p < 0.847) (Figure 61).

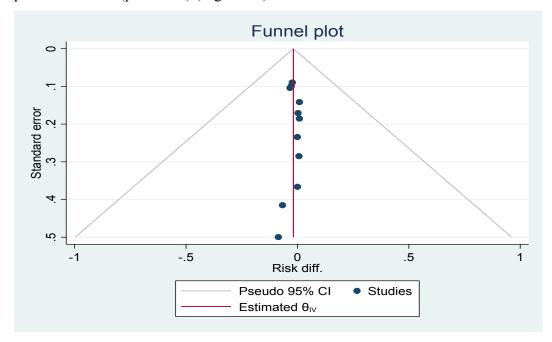


Figure 61: Funnel plot showing the distribution of included studies post-intervention pooled mean indoor vector density per household per nights among pyriproxyfen long-lasting insecticidal nets intervention in Africa 2024

This meta-analysis found that chlorfenapyr long-lasting insecticidal nets are effectively and efficiently reduced mean vector density per household per night by 4% compared to pyrethroid-only LLNs, demonstrating their effectiveness and efficacy over varying durations from one to three years post-distribution in Africa (Figure 62).

Study	Treatr Yes	ment No	Con Yes			Risk diff. with 95% Cl	Weight (%)
Matowo NS, et al. 2023 at 1Year	0	0	2	1	·	-0.25 [-1.93, 1.44]	0.40
Matowo NS, et al. 2023at 2Years	2	1	5	1	-	-0.05 [-0.57, 0.46]	4.23
Matowo NS, et al. 2023at 3 Years	1	0	2	0		-0.07 [-1.00, 0.86]	1.29
Matowo NS, et al. 2023 overall	1	0	3	0	_	-0.05 [-0.73, 0.63]	2.46
(Mosha et al., 2022) at 1 year	1	0	2	1	-	-0.13 [-1.16, 0.91]	1.05
(Mosha et al., 2022) at 2years	6	1	8	1		-0.01 [-0.33, 0.31]	10.99
(Mosha et al., 2022) at overall	4	0	5	1		-0.02 [-0.41, 0.37]	7.33
(Jacklin F. Mosha et al., 2024)	2	0	3	1		-0.02 [-0.66, 0.62]	2.78
(Accrombessi et al., 2023) at I year	11	2	23	2	-	-0.04 [-0.26, 0.17]	23.72
(Accrombessi et al., 2023) at 2years	9	2	23	2		-0.06 [-0.30, 0.19]	18.81
(Accrombessi et al., 2023) overall	10	1	23	2	-	-0.04 [-0.24, 0.17]	26.93
Overall					•	-0.04 [-0.15, 0.06]	
Heterogeneity: $\tau^2 = 0.00$, $I^2 = 0.00\%$, H	² = 1.00)					
Test of $\theta_i = \theta_i$: Q(10) = 0.16, p = 1.00							
Test of θ = 0: z = -0.77, p = 0.44							
				-	2 -1 0 1	2	

Random-effects ML model

Figure 62: Forest plot shows the effectiveness and efficacy of chlorfenapyr long-lasting insecticidal nets (LLINs) in pooled mean indoor vector density reduction compared to pyrethroid-only LLINs in Africa in 2024.

Post-intervention pooled mean indoor vector density per household per nights among chlorfenapyr long-lasting insecticidal nets

The study revealed that the pooled mean indoor vector density per household per night in the chlorfenapyr long-lasting insecticidal nets intervention was 5.53, which significantly lower than pyrethroid-only LLINs or control groups, with a mean of 8.04 per household per night as shown in Figures 63 and 68.

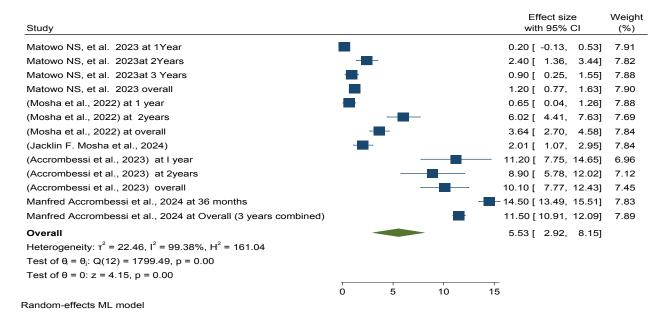


Figure 63: Forest plot shows post-intervention pooled mean indoor vector density per household per nights among chlorfenapy long-lasting insecticidal nets intervention in Africa 2024

Publication bias was checked using funnel plots looking at symmetrical distribution, and it was objectively verified using Egger's regression test, which revealed that there was no publication bias (p < 0.98) (Figure 64).

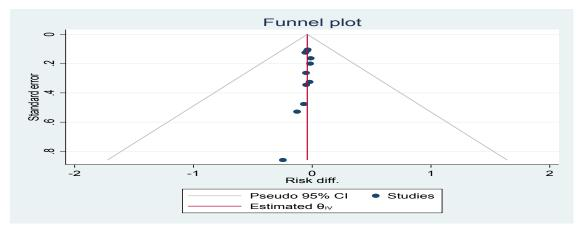


Figure 64: Funnel plot showing the distribution of included studies post-intervention pooled mean indoor vector density per household per nights among chlorfenapy long-lasting insecticidal nets intervention in Africa 2024

This meta-analysis determined entomological outcomes of Piperonyl butoxide long-lasting insecticidal nets are effectively and efficiently reduced mean vector density per household per night by 3% compared to pyrethroid-only LLNs, which demonstrating their effectiveness and efficacy over varying durations from one to three years post-distribution in Africa

Study	Treati Yes		Con Yes			Risk diff. with 95% CI	Weight (%)
Matowo NS, et al. 2023 at 1Year	0	0	2	1	_	-0.16 [-1.45, 1.13]	1.46
Matowo NS, et al. 2023at 2Years	2	0	5	1		-0.06 [-0.61, 0.49]	8.09
Matowo NS, et al. 2023at 3 Years	2	0	2	0		-0.02 [-0.79, 0.75]	4.05
Matowo NS, et al. 2023 overall	1	0	3	0		-0.04 [-0.67, 0.59]	6.12
(Mosha et al., 2022) at 1 year	1	0	2	1		-0.11 [-1.09, 0.87]	2.52
(Mosha et al., 2022) at 2years	5	1	8	1		-0.03 [-0.38, 0.33]	19.14
(Mosha et al., 2022) at overall	3	0	5	1		-0.03 [-0.46, 0.40]	13.03
(Protopopoff et al., 2018)at 1Year	2	1	3	1	_	-0.02 [-0.72, 0.68]	4.99
(Protopopoff et al., 2018) at 2Years	3	1	4	1		-0.03 [-0.60, 0.53]	7.53
(Jacklin F. Mosha et al., 2024)	2	0	3	1		-0.02 [-0.65, 0.61]	6.17
(Protopopoff et al., 2023) at 3rd years	5	1	5	1		0.00 [-0.33, 0.34]	21.66
(Staedke et al., 2020) at 6 months	0	0	1	0 -		-0.12 [-1.90, 1.66]	0.77
(Staedke et al., 2020) at 12 months	1	0	1	0		-0.06 [-1.23, 1.11]	1.76
(Staedke et al., 2020) at 18 months	1	0	2	1		-0.04 [-0.99, 0.90]	2.72
Overall					•	-0.03 [-0.19, 0.13]	
Heterogeneity: $\tau^2 = 0.00$, $I^2 = 0.00\%$, H^2	= 1.00						
Test of $\theta_i = \theta_i$: Q(13) = 0.13, p = 1.00							
Test of θ = 0: z = -0.38, p = 0.70							
-				-2	-1 0 1	2	
Random-effects ML model				-		_	

Figure 65: Forest plot shows the effectiveness and efficacy of Piperonyl butoxide long-lasting insecticidal nets (LLINs) in pooled mean indoor vector density reduction compared to pyrethroid-only LLINs in Africa in 2024.

The study revealed that the pooled mean indoor vector density per household per night in the Piperonyl butoxide long-lasting insecticidal nets intervention group was 1.9, which significantly lower than pyrethroid-only LLINs or control groups, with a mean of 8.04 per household per night as shown in Figures 65 and 68.

Study					Effect size with 95% CI	Weight (%)
Matowo NS, et al. 2023 at 1Year					0.40 [-0.07, 0.87]	7.73
Matowo NS, et al. 2023at 2Years	-	_			2.10 [1.14, 3.06]	7.07
Matowo NS, et al. 2023at 3 Years					1.50 [0.68, 2.32]	7.28
Matowo NS, et al. 2023 overall	-				1.40 [0.93, 1.87]	7.73
(Mosha et al., 2022) at 1 year		-			0.74 [0.09, 1.39]	7.53
(Mosha et al., 2022) at 2years					4.66 [3.23, 6.09]	6.21
(Mosha et al., 2022) at overall					2.92 [2.08, 3.76]	7.25
(Protopopoff et al., 2018)at 1Year		-			1.85 [0.69, 3.01]	6.72
(Protopopoff et al., 2018) at 2Years	-				2.68 [1.21, 4.15]	6.13
(Jacklin F. Mosha et al., 2024)	-				2.10 [1.14, 3.06]	7.07
(Protopopoff et al., 2023) at 3rd years					-5.48 [4.36, 6.60]	6.79
(Staedke et al., 2020) at 6 months	-				0.22 [-0.17, 0.61]	7.80
(Staedke et al., 2020) at 12 months		-			0.66 [-0.04, 1.37]	7.45
(Staedke et al., 2020) at 18 months		 			1.03 [0.17, 1.89]	7.22
Overall	-				1.90 [1.15, 2.66]	
Heterogeneity: τ^2 = 1.88, I^2 = 93.35%, H^2 = 15.04						
Test of $\theta_i = \theta_j$: Q(13) = 147.32, p = 0.00						
Test of θ = 0: z = 4.92, p = 0.00						
	0	2	4	6	=	
Random-effects ML model						

Figure 66: Forest plot shows post-intervention pooled mean indoor vector density per household per nights among Piperonyl butoxide long-lasting insecticidal nets intervention in Africa 2024

Publication bias was checked using funnel plots looking at symmetrical distribution, and it was objectively verified using Egger's regression test, which revealed that there was no publication bias (p < 0.148) (Figure 66).

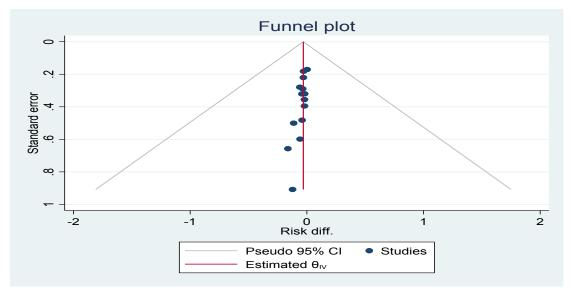


Figure 67: Funnel plot showing the distribution of included studies post-intervention pooled mean indoor vector density per household per nights among Piperonyl butoxide long-lasting insecticidal nets intervention in Africa 2024

This meta-analysis determined that the pooled mean indoor vector density per household per night in the pyrethroid-only long-lasting insecticidal nets or control group was 8.04 per household per night as shown in Figures 68.

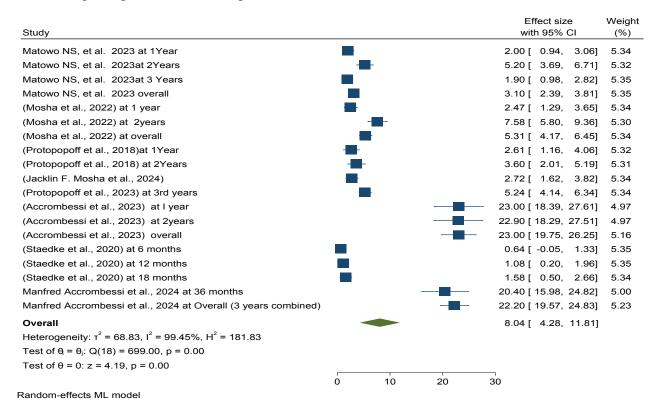


Figure 68: Forest plot shows post-intervention pooled mean indoor vector density per household per nights among pyrethroid-only long-lasting insecticidal nets intervention in Africa 2024

Post-intervention pooled effectiveness and efficacy of pyriproxyfen long-lasting insecticidal nets (LLINs) versus pyrethroid-only LLINs for sporozoite rate reduction

Forest plots showed that pyriproxyfen long-lasting insecticidal nets (LLINs) post-intervention effectively and efficiently reduces the sporozoite rate by 15% compared to standard or pyrethroid-only LLINs (RR = -0.02 with a 95%CI of -0.08, 0.37) which demonstrating their effectiveness and efficacy over varying durations from one to three years post-distribution in Africa See details in Figure 69.

Study	Treati Yes	ment No	Con Yes				Risk diff. with 95% Cl	Weight (%)
Matowo NS, et al. 2023 at 1Year	3	1	2	5		-	0.46 [-0.09, 1.02]	16.37
Matowo NS, et al. 2023at 2Years	2	1	3	4		-	0.27 [-0.37, 0.92]	12.04
Matowo NS, et al. 2023at 3 Years	1	0	2	4			0.44 [-0.31, 1.18]	9.08
Matowo NS, et al. 2023 overall	2	1	2	3			0.16 [-0.56, 0.87]	9.82
(Mosha et al., 2022) at 1 year	2	1	1	0			-0.01 [-0.81, 0.78]	7.95
(Mosha et al., 2022) at 2years	2	0	2	0		-	-0.02 [-0.69, 0.66]	11.10
(Mosha et al., 2022) at overall	2	0	2	0		-	-0.01 [-0.66, 0.63]	12.21
(Jacklin F. Mosha et al., 2024)	0	0	2	1			-0.45 [-5.81, 4.90]	0.17
(Accrombessi et al., 2023) at I year	1	0	2	0			-0.12 [-1.08, 0.84]	5.43
(Accrombessi et al., 2023) at 2years	1	0	1	0			-0.00 [-0.82, 0.81]	7.53
(Accrombessi et al., 2023) overall	1	0	2	0			-0.04 [-0.82, 0.73]	8.29
Overall Heterogeneity: $\tau^2 = 0.00$, $I^2 = 0.00\%$, \vdash	$l^2 = 1.00$)				*	0.15 [-0.08, 0.37]	
Test of $\theta_i = \theta_i$: Q(10) = 3.32, p = 0.97								
Test of θ = 0: z = 1.30, p = 0.19								
					-5	0	5	

Random-effects ML model

Figure 69: Forest plot shows post-intervention pooled effectiveness and efficacy of pyriproxyfen long-lasting insecticidal nets (LLINs) versus pyrethroid-only LLINs for sporozoite rate reduction in Africa 2024

Pooled prevalence of sporozoite rate among pyriproxyfen LLINs intervention

The pooled prevalence of sporozoite rate was 165 per 100 mosquitoes (95% CI 1.13-2.18) in pyriproxyfen long-lasting insecticidal nets (LLINs) versus 227 per 100 mosquitoes in pyrethroid-only LLINs (95% CI 1.59–2.95) in post-intervention over varying durations from one to three years post-distribution in Africa (see details in Figures 70 and 75).

Study			Effect size with 95% Cl	Weight (%)
Matowo NS, et al. 2023 at 1Year			2.80 [2.13, 3.47]	16.14
Matowo NS, et al. 2023at 2Years			2.10 [0.49, 3.71]	7.16
Matowo NS, et al. 2023at 3 Years			1.20 [0.28, 2.12]	13.04
Matowo NS, et al. 2023 overall			1.80 [1.11, 2.49]	15.89
(Mosha et al., 2022) at 1 year			1.90 [1.08, 2.72]	14.19
(Mosha et al., 2022) at 2years			1.60 [-0.34, 3.54]	5.47
(Mosha et al., 2022) at overall			1.70 [0.54, 2.86]	10.59
(Jacklin F. Mosha et al., 2024)			0.01 [-1.15, 1.17]	10.59
(Accrombessi et al., 2023) at I year			- 0.70 [-3.12, 4.52]	1.73
(Accrombessi et al., 2023) at 2years			— 1.40 [-2.27, 5.07]	1.87
(Accrombessi et al., 2023) overall			1.00 [-1.65, 3.65]	3.33
Overall		•	1.65 [1.13, 2.18]	
Heterogeneity: $\tau^2 = 0.33$, $I^2 = 49.97\%$, $H^2 = 2.00$				
Test of $\theta_i = \theta_j$: Q(10) = 20.45, p = 0.03				
Test of θ = 0: z = 6.18, p = 0.00				
	-5	0	5	
Random-effects ML model				

Figure 70: Forest plot shows post-intervention pooled prevalence of sporozoite rate among using pyriproxyfen long-lasting insecticidal nets (LLINs) versus pyrethroid-only LLINs for sporozoite rate reduction in Africa 2024

This meta-analysis determined entomological outcomes effectiveness and efficacy in terms of sporozoite rate reducing status reported that in the chlorfenapyr group 9% effective and efficacy in reducing as compared to standard/control of Pyrethroid-only group which demonstrating their effectiveness and efficacy over varying durations from one to three years post-distribution in Africa See details in Figure 71.

Study	Treatr Yes		Con Yes			Risk diff. with 95% CI	Weight (%)
Matowo NS, et al. 2023 at 1Year	2	1	2	5		0.37 [-0.28, 1.02]	14.80
Matowo NS, et al. 2023at 2Years	1	1	з	4		0.16 [-0.59, 0.91]	11.31
Matowo NS, et al. 2023at 3 Years	2	1	2	4	-	0.31 [-0.34, 0.96]	14.78
Matowo NS, et al. 2023 overall	2	1	2	3		0.13 [-0.61, 0.87]	11.56
(Mosha et al., 2022) at 1 year	1	0	1	0		-0.20 [-1.33, 0.92]	4.96
(Mosha et al., 2022) at 2years	1	0	2	0		-0.09 [-1.01, 0.82]	7.46
(Mosha et al., 2022) at overall	1	0	2	0		-0.09 [-1.00, 0.81]	7.71
(Jacklin F. Mosha et al., 2024)	0	0	2	1 .		-0.54 [-4.81, 3.74]	0.34
(Accrombessi et al., 2023) at I year	1	0	2	0		-0.08 [-0.96, 0.80]	8.13
(Accrombessi et al., 2023) at 2years	1	0	1	0		-0.02 [-0.88, 0.84]	8.51
(Accrombessi et al., 2023) overall	1	0	2	0		-0.04 [-0.82, 0.73]	10.43
Overall					•	0.09 [-0.16, 0.35]	
Heterogeneity: $\tau^2 = 0.00$, $I^2 = 0.00\%$, H	$I^2 = 1.00$)					
Test of $\theta_i = \theta_j$: Q(10) = 2.16, p = 0.99							
Test of θ = 0: z = 0.74, p = 0.46				_			
				-5	0	5	
Random-effects ML model							

Random-effects ML model

Figure 71: Forest plot shows post-intervention pooled effectiveness and efficacy of chlorfenapyr long-lasting insecticidal nets (LLINs) versus pyrethroid-only LLINs for sporozoite rate reduction in Africa 2024

The pooled prevalence of sporozoite rate was 79 per 100 mosquitoes (95% CI 0.49, 1.09) in chlorfenapyr long-lasting insecticidal nets (LLINs) versus 227 per 100 mosquitoes in pyrethroid-only LLINs (95% CI 1.59–2.95) in post-intervention over varying durations from one to three years post-distribution in Africa (see details in Figures 72 and 75).

Study		Effect size with 95% CI	Weight (%)
Matowo NS, et al. 2023 at 1Year		1.80 [-0.14, 3.74]	2.14
Matowo NS, et al. 2023at 2Years		1.30 [-0.64, 3.24]	2.14
Matowo NS, et al. 2023at 3 Years		1.90 [-0.04, 3.84]	2.14
Matowo NS, et al. 2023 overall		1.60 [-0.34, 3.54]	2.14
(Mosha et al., 2022) at 1 year		0.60 [-0.22, 1.42]	7.68
(Mosha et al., 2022) at 2years		0.80 [0.35, 1.25]	12.76
(Mosha et al., 2022) at overall		0.80 [0.39, 1.21]	13.40
(Jacklin F. Mosha et al., 2024)		0.01 [-0.05, 0.07]	17.69
(Accrombessi et al., 2023) at I year		0.80 [0.43, 1.17]	14.03
(Accrombessi et al., 2023) at 2years		1.20 [0.65, 1.75]	11.23
(Accrombessi et al., 2023) overall		1.00 [0.67, 1.33]	14.65
Overall	•	0.79 [0.49, 1.09]	
Heterogeneity: $\tau^2 = 0.13$, $I^2 = 76.06\%$, $H^2 = 4.18$			
Test of $\theta_i = \theta_j$: Q(10) = 97.84, p = 0.00			
Test of θ = 0: z = 5.13, p = 0.00			
	-2 0 2 4		
Random-effects ML model			

Figure 72: Forest plot shows post-intervention pooled prevalence of sporozoite rate among using chlorfenapyr long-lasting insecticidal nets (LLINs) versus pyrethroid-only LLINs for sporozoite rate reduction in Africa 2024

This meta-analysis determined entomological outcomes effectiveness and efficacy in terms of sporozoite rate reducing status reported that in the Piperonyl butoxide group 10% effective and efficacy in reducing as compared to standard/control of Pyrethroid-only group in post-intervention over varying durations from one to three years post-distribution in Africa (see details in Figures 73).

Study	Treatr Yes		Con Yes							Risk diff with 95%		Weight (%)
Matowo NS, et al. 2023 at 1Year	2	1	2	5					0.	34 [-0.34,		8.04
Matowo NS, et al. 2023at 2Years	3	1	3	4						35 [-0.21,	-	11.67
Matowo NS, et al. 2023at 3 Years	2	1	2	4					0.	36 [-0.24,	0.96]	10.25
Matowo NS, et al. 2023 overall	3	1	2	3					0.	24 [-0.40,	0.88]	9.06
(Mosha et al., 2022) at 1 year	1	1	1	0					-0.	08 [-0.97,	0.81]	4.67
(Mosha et al., 2022) at 2years	2	0	2	0					-0.	02 [-0.66,	0.62]	8.93
(Mosha et al., 2022) at overall	2	0	2	0					-0.	03 [-0.67,	0.61]	9.03
(Protopopoff et al., 2018)at 1Year	1	0	2	0					-0.	10 [-0.99,	0.79]	4.67
(Protopopoff et al., 2018) at 2Years	1	0	4	0					-0.	09 [-0.83,	0.65]	6.75
(Jacklin F. Mosha et al., 2024)	0	0	2	1					0.	45 [-4.26,	3.35]	0.26
(Protopopoff et al., 2023) at 3rd years	4	0	5	0			ł		-0.	02 [-0.39,	0.35]	26.68
Overall							٠		0.	10 [-0.09,	0.29]	
Heterogeneity: $\tau^2 = 0.00$, $I^2 = 0.00\%$, H^2	= 1.00											
Test of $\theta_i = \theta_j$: Q(10) = 3.53, p = 0.97												
Test of θ = 0: z = 1.04, p = 0.30												
					-4	-2	Ó	2	4			
Random-effects ML model												

Figure 73: Forest plot shows post-intervention pooled effectiveness and efficacy of Piperonyl butoxide long-lasting insecticidal nets (LLINs) versus pyrethroid-only LLINs for sporozoite rate reduction in Africa 2024

The pooled prevalence of sporozoite rate was 172 per 100 mosquitoes with 95% CI (1.06, 2.38) in Piperonyl butoxide long-lasting insecticidal nets (LLINs) versus 227 per 100 mosquitoes in pyrethroid-only LLINs (95% CI 1.59–2.95) in post-intervention over varying durations from one to three years post-distribution in Africa (see details in Figures 74 and 75).

Study				Effect size with 95% CI	Weight (%)
Matowo NS, et al. 2023 at 1Year				1.60 [-0.34, 3.54	4] 5.96
Matowo NS, et al. 2023at 2Years	-			3.10 [1.18, 5.02	2] 6.02
Matowo NS, et al. 2023at 3 Years				2.40 [0.46, 4.34	4] 5.96
Matowo NS, et al. 2023 overall				2.60 [0.66, 4.54	4] 5.96
(Mosha et al., 2022) at 1 year				1.30 [0.24, 2.36	6] 9.34
(Mosha et al., 2022) at 2years	-	-		1.90 [1.25, 2.55	5] 10.99
(Mosha et al., 2022) at overall	-	_		1.80 [1.23, 2.37	7] 11.26
(Protopopoff et al., 2018)at 1Year				1.00 [0.24, 1.76	6] 10.55
(Protopopoff et al., 2018) at 2Years		-		1.00 [0.55, 1.45	5] 11.62
(Jacklin F. Mosha et al., 2024)				0.02 [-0.06, 0.10)] 12.26
(Protopopoff et al., 2023) at 3rd years		-		3.80 [2.92, 4.68	3] 10.08
Overall	-			1.72 [1.06, 2.38	3]
Heterogeneity: $\tau^2 = 0.92$, $I^2 = 91.19\%$, $H^2 = 11.35$					
Test of $\theta_i = \theta_j$: Q(10) = 182.21, p = 0.00					
Test of θ = 0: z = 5.11, p = 0.00					
	0	2	4	6	
Random-effects ML model					

Figure 74: Forest plot shows post-intervention pooled prevalence of sporozoite rate among using Piperonyl butoxide long-lasting insecticidal nets (LLINs) versus pyrethroid-only LLINs for sporozoite rate reduction in Africa 2024

The pooled prevalence of sporozoite rate was 227 per 100 mosquitoes in pyrethroid-only longlasting insecticidal nets or control group (95% CI 1.59-2.95) in post-intervention over varying durations from one to three years post-distribution in Africa (see details in Figure 75).

Study						Effect si with 95%		Weight (%)
Matowo NS, et al. 2023 at 1Year	_		-			- 1.90 [-7.96,	11.76]	0.46
Matowo NS, et al. 2023at 2Years		·				2.60 [-4.81,	10.01]	0.79
Matowo NS, et al. 2023at 3 Years						2.40 [-6.38,	11.18]	0.57
Matowo NS, et al. 2023 overall						2.40 [-2.56,	7.36]	1.61
(Mosha et al., 2022) at 1 year						1.40 [0.67,	2.13]	9.57
(Mosha et al., 2022) at 2years						1.90 [1.35,	2.45]	10.03
(Mosha et al., 2022) at overall						1.80 [1.35,	2.25]	10.25
(Protopopoff et al., 2018)at 1Year						2.00 [1.12,	2.88]	9.10
(Protopopoff et al., 2018) at 2Years				-		4.00 [3.20,	4.80]	9.34
(Jacklin F. Mosha et al., 2024)			-			1.86 [0.88,	2.84]	8.78
(Protopopoff et al., 2023) at 3rd years						5.20 [4.24,	6.16]	8.85
(Accrombessi et al., 2023) at I year						2.00 [1.49,	2.51]	10.12
(Accrombessi et al., 2023) at 2years						1.30 [0.79,	1.81]	10.12
(Accrombessi et al., 2023) overall						1.60 [1.25,	1.95]	10.43
Overall			•			2.27 [1.59,	2.95]	
Heterogeneity: $\tau^2 = 1.13$, $I^2 = 89.81\%$, $H^2 = 9.81$						-	-	
Test of $\theta = \theta_{i}$: Q(13) = 81.83, p = 0.00								
Test of θ = 0: z = 6.52, p = 0.00								
	-10	-5	Ó	5	10	-		
Random-effects ML model								

Figure 75: Forest plot shows post-intervention pooled prevalence of sporozoite rate among using pyrethroid-only long-lasting insecticidal nets (LLINs) for sporozoite rate reduction in Africa 2024

Post-intervention entomological inoculation rate among different long-lasting

insecticidal nets

This meta-analysis determined entomological outcomes effectiveness and efficacy in inoculation rate terms of mean per household per night reduction reported that in the Pyriproxyfen group were in reduced in 7% as compared to standard/control of Pyrethroid-only group in post-intervention over varying durations from one to three years post-distribution in Africa (see details in Figure 76).

	Treat					Risk diff.	Weight
Study	Yes	No	Yes	NO		with 95% CI	(%)
Matowo NS, et al. 2023 at 1Year	0	0	0	0		-0.06 [-4.37, 4.26]	4.59
Matowo NS, et al. 2023at 2Years	0	0	0	0		0.01 [-3.07, 3.09]	8.99
Matowo NS, et al. 2023at 3 Years	0	0	0	0		-0.08 [-4.48, 4.32]	4.40
Matowo NS, et al. 2023 overall	0	0	0	0		-0.04 [-4.31, 4.23]	4.68
(Mosha et al., 2022) at 1 year	0	0	0	0		-0.06 [-4.40, 4.27]	4.54
(Mosha et al., 2022) at 2years	0	0	0	0		0.01 [-3.06, 3.09]	9.01
(Mosha et al., 2022) at overall	0	0	0	0		-0.05 [-3.83, 3.74]	5.96
(Jacklin F. Mosha et al., 2024)	0	0	0	0		-0.08 [-4.48, 4.32]	4.40
(Accrombessi et al., 2023) at I year	0	0	0	0		-0.14 [-2.46, 2.18]	15.89
(Accrombessi et al., 2023) at 2years	0	0	0	0		-0.08 [-2.04, 1.87]	22.31
(Accrombessi et al., 2023) overall	0	0	0	0		-0.11 [-2.48, 2.25]	15.24
Overall					•	-0.07 [-1.00, 0.85]	
Heterogeneity: $\tau^2 = 0.00$, $I^2 = 0.00\%$, H	² = 1.00)					
Test of $\theta_i = \theta_j$: Q(10) = 0.01, p = 1.00							
Test of θ = 0: z = -0.15, p = 0.88							
				-5	5 0	5	

Random-effects ML model

Figure 76: Forest plot shows post-intervention pooled effectiveness and efficacy of Pyriproxyfen long-lasting insecticidal nets (LLINs) versus pyrethroid-only LLINs for mean entomological inoculation rate reduction in Africa 2024

This meta-analysis determined pooled mean entomological inoculation rate per household per night was 4per 100 household per night with 95% CI (-0.00, 0.08) in the Pyriproxyfen group compared to 7per 100 household per night in Pyrethroid-only group with 95% CI 0.03,0.12) in post-intervention over varying durations from one to three years post-distribution in Africa (see details in Figure 77).

Study						Effect siz with 95%		Weight (%)
Matowo NS, et al. 2023 at 1Year			-		0.	02 [-0.08,	0.12]	16.14
Matowo NS, et al. 2023at 2Years	-	_		_	0.	10 [-0.12,	0.32]	3.34
Matowo NS, et al. 2023at 3 Years			-		0.	02 [-0.08,	0.12]	16.14
Matowo NS, et al. 2023 overall			_		0.	05 [-0.05,	0.15]	16.14
(Mosha et al., 2022) at 1 year			-		0.	02 [-0.08,	0.12]	16.14
(Mosha et al., 2022) at 2years	-			_	0.	10 [-0.12,	0.32]	3.34
(Mosha et al., 2022) at overall					0.	06 [-0.08,	0.20]	8.24
(Jacklin F. Mosha et al., 2024)			-		0.	02 [-0.08,	0.12]	16.14
(Accrombessi et al., 2023) at I year	·				0.	08 [-0.23,	0.39]	1.58
(Accrombessi et al., 2023) at 2years			-		<u> </u>	17 [-0.28,	0.62]	0.76
(Accrombessi et al., 2023) overall					0.	12 [-0.15,	0.39]	2.06
Overall Heterogeneity: $\tau^2 = 0.00$, $I^2 = 0.01\%$, $H^2 = 1.00$ Test of $\theta = \theta_j$: Q(10) = 2.05, p = 1.00		•			0.	04 [-0.00,	0.08]	
Test of θ = 0: z = 1.87, p = 0.06								
	2	0	.2	.4	.6			
Random-effects ML model								

Figure 77: Forest plot shows post-intervention pooled mean entomological inoculation rate per household per night among using the Pyriproxyfen long-lasting insecticidal nets (LLINs) for sporozoite rate reduction in Africa 2024.

Publication bias was checked using funnel plots looking at symmetrical distribution, and it was objectively verified using Egger's regression test, which revealed that there was no publication bias (p < 0.38) (Figure 78).

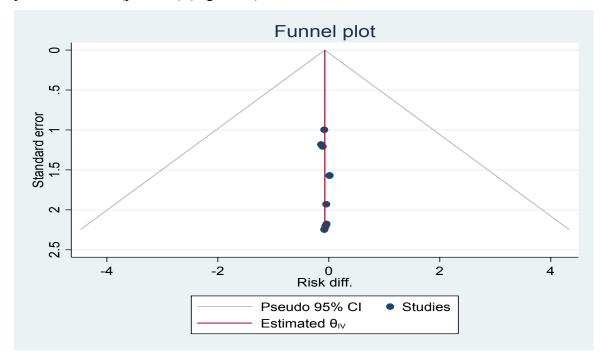


Figure 78: Funnel plot showing the distribution of included studies post-intervention pooled mean entomological inoculation rate per household per nights among using Pyriproxyfen longlasting insecticidal nets intervention in Africa 2024

This meta-analysis determined entomological outcomes effectiveness and efficacy in terms of mean per household per night inoculation rate reduction reported that in the chlorfenapyr group were in reduced in 23% as compared to standard/control of Pyrethroid-only group in post-intervention over varying durations from one to three years post-distribution in Africa (see details in Figure 79).

Study	Treatr Yes		Con Yes			Risk diff. with 95% CI	Weight (%)
Matowo NS, et al. 2023at 2Years	0	0	0	0		-0.18 [-4.19, 3.84]	5.37
Matowo NS, et al. 2023at 3 Years	0	0	0	0		-0.37 [-3.23, 2.49]	10.58
Matowo NS, et al. 2023 overall	0	0	0	0		-0.54 [-3.47, 2.39]	10.08
(Mosha et al., 2022) at 1 year	0	0	0	0		-0.35 [-3.10, 2.40]	11.44
(Mosha et al., 2022) at 2years	0	0	0	0		-0.13 [-4.50, 4.24]	4.53
(Mosha et al., 2022) at overall	0	0	0	0 -		0.26 [-5.25, 4.74]	3.47
(Jacklin F. Mosha et al., 2024)	0	0	0	0		-0.08 [-4.48, 4.32]	4.47
(Accrombessi et al., 2023) at I year	0	0	0	0		-0.14 [-2.46, 2.18]	16.15
(Accrombessi et al., 2023) at 2years	0	0	0	0		-0.11 [-2.18, 1.95]	20.37
(Accrombessi et al., 2023) overall	0	0	0	0		-0.14 [-2.67, 2.39]	13.53
Overall					•	-0.23 [-1.16, 0.70]	
Heterogeneity: $\tau^2 = 0.00$, $I^2 = 0.00\%$, H	² = 1.00)					
Test of $\theta_i = \theta_j$: Q(9) = 0.09, p = 1.00							
Test of θ = 0: z = -0.48, p = 0.63							
				-	5 0	5	

Random-effects ML model

Figure 79: Forest plot shows post-intervention pooled effectiveness and efficacy of chlorfenapyr long-lasting insecticidal nets (LLINs) versus pyrethroid-only LLINs for mean entomological inoculation rate reduction in Africa 2024

This meta-analysis determined pooled mean inoculation rate per household per night 4per 100 household per night in chlorfenapyr LLNs intervention with 95% CI (-0.00, 0.08) versus 7per 100 household per night with 95% CI 0.03, 0.12) in post-intervention over varying durations from one to three years post-distribution in Africa (see details in Figure 80).

Study		Effect size with 95% Cl	Weight (%)
Matowo NS, et al. 2023 at 1Year		0.02 [-0.08, 0.12]	16.14
Matowo NS, et al. 2023at 2Years		0.10 [-0.12, 0.32]	3.34
Matowo NS, et al. 2023at 3 Years		0.02 [-0.08, 0.12]	16.14
Matowo NS, et al. 2023 overall		0.05 [-0.05, 0.15]	16.14
(Mosha et al., 2022) at 1 year		0.02 [-0.08, 0.12]	16.14
(Mosha et al., 2022) at 2years		0.10 [-0.12, 0.32]	3.34
(Mosha et al., 2022) at overall		0.06 [-0.08, 0.20]	8.24
(Jacklin F. Mosha et al., 2024)		0.02 [-0.08, 0.12]	16.14
(Accrombessi et al., 2023) at I year		0.08 [-0.23, 0.39]	1.58
(Accrombessi et al., 2023) at 2years			0.76
(Accrombessi et al., 2023) overall		0.12 [-0.15, 0.39]	2.06
Overall Heterogeneity: $\tau^2 = 0.00$, $I^2 = 0.01\%$, $H^2 = 1.00$ Test of $\theta = \theta_i$: Q(10) = 2.05, p = 1.00 Test of $\theta = 0$: z = 1.87, p = 0.06	*	0.04 [-0.00, 0.08]	
	2 0 .2 .4	.6	
Random-effects ML model	2 0 .2 .4	.0	

Figure 80: Forest plot shows post-intervention pooled mean entomological inoculation rate per household per night among using the chlorfenapyr long-lasting insecticidal nets (LLINs) for sporozoite rate reduction in Africa 2024.

This meta-analysis determined entomological outcomes effectiveness and efficacy in terms of mean per household per night inoculation rate reduction reported that in the Piperonyl butoxide group were in reduced in 12% as compared to standard/control of Pyrethroid-only group in post-intervention over varying durations from one to three years post-distribution in Africa (see details in Figure 81).

Study	Treati Yes	ment No	Con Yes			Risk diff. with 95% Cl	Weight (%)
Matowo NS, et al. 2023 at 1Year	0	0	0	0		-0.14 [-4.58, 4.29]	3.65
Matowo NS, et al. 2023at 2Years	0	0	0	0		-0.04 [-3.45, 3.38]	6.18
Matowo NS, et al. 2023at 3 Years	0	0	0	0		-0.08 [-4.48, 4.32]	3.71
Matowo NS, et al. 2023 overall	0	0	0	0		-0.11 [-4.81, 4.58]	3.26
(Mosha et al., 2022) at 1 year	0	0	0	0		-0.15 [-4.61, 4.31]	3.62
(Mosha et al., 2022) at 2years	0	0	0	0		-0.03 [-3.44, 3.38]	6.19
(Mosha et al., 2022) at overall	0	0	0	0		-0.06 [-4.25, 4.12]	4.11
(Protopopoff et al., 2018)at 1Year	0	0	1	0		-0.22 [-2.20, 1.75]	18.40
(Protopopoff et al., 2018) at 2Years	0	0	1	0	— —	-0.14 [-1.51, 1.23]	38.48
(Jacklin F. Mosha et al., 2024)	0	0	0	0		-0.03 [-4.24, 4.17]	4.07
(Protopopoff et al., 2023) at 3rd years	0	0	0	0		-0.03 [-2.96, 2.91]	8.33
Overall					-	-0.12 [-0.97, 0.73]	
Heterogeneity: $\tau^2 = 0.00$, $I^2 = 0.00\%$, H^2	= 1.00						
Test of $\theta_i = \theta_i$: Q(10) = 0.02, p = 1.00							
Test of θ = 0: z = -0.28, p = 0.78							
					5 0	5	
					6	-	

Random-effects MI model

Figure 81: Forest plot shows post-intervention pooled effectiveness and efficacy of Piperonyl butoxide long-lasting insecticidal nets (LLINs) versus pyrethroid-only LLINs for mean entomological inoculation rate reduction in Africa 2024

This meta-analysis determined pooled mean inoculation rate per household per night 3per 100 household per night with 95% CI (-0.00, 0.06) in Piperonyl butoxide versus 7per 100 household per night with 95% CI 0.03, 0.12) pyrethroid-only LLINs in post-intervention over varying durations from one to three years post-distribution in Africa (see details in Figure 82).

		Effect size	Weight
Study		with 95% CI	(%)
Matowo NS, et al. 2023 at 1Year		0.01 [-0.07, 0.09]	18.00
Matowo NS, et al. 2023at 2Years		0.06 [-0.10, 0.22]	4.50
Matowo NS, et al. 2023at 3 Years	-	0.02 [-0.08, 0.12]	11.52
Matowo NS, et al. 2023 overall	-	0.03 [-0.05, 0.11]	18.00
(Mosha et al., 2022) at 1 year	- -	0.01 [-0.07, 0.09]	18.00
(Mosha et al., 2022) at 2years		0.06 [-0.10, 0.22]	4.50
(Mosha et al., 2022) at overall		0.04 [-0.06, 0.14]	11.52
(Protopopoff et al., 2018)at 1Year		0.13 [-0.18, 0.44]	1.13
(Protopopoff et al., 2018) at 2Years		- 0.39 [-0.18, 0.96]	0.34
(Jacklin F. Mosha et al., 2024)		0.03 [-0.09, 0.15]	8.00
(Protopopoff et al., 2023) at 3rd years		0.11 [-0.05, 0.27]	4.50
Overall	•	0.03 [-0.00, 0.06]	
Heterogeneity: $\tau^2 = 0.00$, $I^2 = 0.01\%$, $H^2 = 1.00$			
Test of $\theta_i = \theta_i$: Q(10) = 3.79, p = 0.96			
Test of θ = 0: z = 1.85, p = 0.06			
-	.5 0 .5	1	
Random-effects ML model			

Figure 82: Forest plot shows post-intervention pooled mean entomological inoculation rate per household per night among using the Piperonyl butoxide long-lasting insecticidal nets (LLINs) in Africa 2024.

Publication bias was checked using funnel plots looking at symmetrical distribution, and it was objectively verified using Egger's regression test, which revealed that there was no publication bias (p < 0.83) (Figure 83).

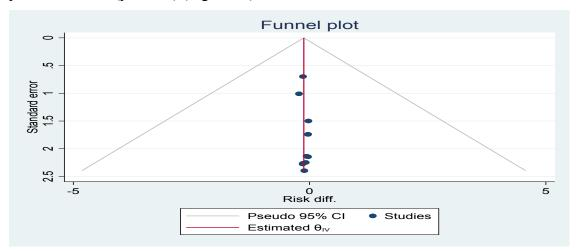


Figure 83: Funnel plot showing the distribution of included studies pooled mean entomological inoculation rate per household per night among using piperonyl butoxide long-lasting insecticidal nets (LLINs) versus pyrethroid-only LLINs for malaria control in Africa in 2024.

This review determined pooled mean anopheles mosquito inoculation rate using Pyrethroidonly group long-lasting insecticidal nets was 7per 100 household per night with a 95% CI of -0.03, 0.12 in post-intervention over varying durations from one to three years postdistribution in Africa (see details in Figure 84).

Study			Effect size with 95% C	Weight (%)
Matowo NS, et al. 2023 at 1Year			0.04 [-0.11, 0.	19] 9.86
Matowo NS, et al. 2023at 2Years			0.09 [-0.11, 0.	29] 5.41
Matowo NS, et al. 2023at 3 Years			0.04 [-0.10, 0.	18] 12.28
Matowo NS, et al. 2023 overall	-		0.06 [-0.04, 0.	16] 22.48
(Mosha et al., 2022) at 1 year			0.04 [-0.11, 0.	19] 10.40
(Mosha et al., 2022) at 2years			0.09 [-0.12, 0.	30] 5.30
(Mosha et al., 2022) at overall			0.07 [-0.06, 0.	20] 12.65
(Protopopoff et al., 2018)at 1Year			— 0.90 [0.04, 1.	76] 0.30
(Protopopoff et al., 2018) at 2Years			1.15 [0.25, 2.	05] 0.28
(Jacklin F. Mosha et al., 2024)			0.04 [-0.10, 0.	18] 12.28
(Protopopoff et al., 2023) at 3rd years			0.15 [-0.04, 0.	34] 6.09
(Accrombessi et al., 2023) at I year			0.25 [-0.30, 0.	80] 0.75
(Accrombessi et al., 2023) at 2years			0.33 [-0.30, 0.	96] 0.57
(Accrombessi et al., 2023) overall			0.28 [-0.13, 0.	69] 1.34
Overall	•		0.07 [0.03, 0.	12]
Heterogeneity: $\tau^2 = 0.00$, $I^2 = 0.00\%$, $H^2 = 1.00$				
Test of $\theta_i = \theta_j$: Q(13) = 12.62, p = 0.48				
Test of θ = 0: z = 3.00, p = 0.00				
	0	1	2	
Developer offerste Million edel				

Random-effects ML model

Figure 84: Forest plot shows post-intervention pooled mean entomological inoculation rate per household per night among using the Pyrethroid-only long-lasting insecticidal nets (LLINs) in Africa 2024.

The adopted GRADE (Grading of Recommendations Assessment, Development and Evaluation) as the method for assessing the quality of a body of evidence and for determining the direction and strength of the resulting recommendations. This generated evidence was evaluated the effectiveness and efficacy of pyriproxyfen, chlorfenapyr, and piperonyl butoxide long-lasting insecticidal nets against the pyrethroid-only LLINs.

This study found that PYR-only LLINs (control arm) had higher pooled prevalence of malaria infection, case incidence, anemia, mean indoor vector density, inoculation rate, and sporozoite rate as compared to intervention group (PPF, CFP, and PBO LLINs see details in Table 1.

People	All age, adult or mixed (children and	adult) included studies								
Settings	Africa									
Intervention	Effectiveness or efficacy of long-lasting insecticidal nets (LLINs) of pyriproxyfen, chlorfenapyr, and piperonyl butoxide									
Comparison	Pyrethroid-only long-lasting ir	yrethroid-only long-lasting insecticidal nets (LLINs)								
Outcomes	Pyriproxyfen LLINs	Piperonyl butoxide LLINs	Chlorfenapyr LLINs	Pyrethroid-only long- lasting insecticidal nets (LLINs)	Certainty of the evidence (GRADE)					
Malaria infection (9)	Pooled prevalence	Pooled prevalence	Pooled prevalence	40.84Per 100 children						
	33.70 per 100 children	32.38 per 100 children	25.58 per 100 children	(32.45%, 49.22%)	High:					
	(95% CI: 28.03–39.37%)	(95% CI: 25.27–39.50%)	(95% CI: 19.52–31.64%)		•					
Anemia (8),	Pooled prevalence	Pooled prevalence	Pooled prevalence	25.18 Per 100 children						
	29.28per 100 children	14.31 per 100 children	29.28per 100 children	(12.78%, 37.58%)	High:					
	(95% CI: 5.81–52.75%)	(95% CI: 6.11%, 22.52%)	(95% CI: 5.81–52.75%)							
lalaria case incidence	Pooled malaria case	Pooled malaria case	Pooled malaria case	46 Per 100 children years						
per children years (4)	incidence	incidence	incidence	(0.28 , 0.63)	High:					
	69 per 100 children years	31per 100 children years	46 per 100 children years							
	(95% CI: 0.46, 0.89)	(95% CI: 0.19, 0.43)	(95% CI: 0.28 , 0.63)							
lean indoor vectors/ vector	Pooled mean indoor vectors	Pooled mean indoor	Pooled mean indoor vectors	8.04 Per 100 Household						
ensity per household per	density	vectors density 1.9per 100	density 5.53per 100	(4.28%, 11.81%)	High:					
light (8)	7.74 per 100 household	household per night (95%	household per night (95%		-					
	(95% CI: 4.71, 10.78%)	CI: 1.15, 2.66%)	CI: 2.82, 8.15%)							

Mean entomological	Pooled mean Inoculation	Pooled mean MEIR 3per	Pooled mean Inoculation	7Per 100 Household	9690		
inoculation rate per household	Rate 4per 100 household	100 household per night	rate 4per 100 household	(0.03, 0.12%)	High:		
per night (6)	(95% CI: (-0.00, 0.08%)	(95% CI: 0.00, 0.06%)	(95% CI: (-0.00, 0.08%)				
Sporozoite rate per	Pooled sporozoite rate	Pooled sporozoite rate	Pooled sporozoite rate	227 Per 100 anopheles	9699		
mosquitoes (7).	165per 100 anopheles		79 per 100 anopheles	(1.59 2.95%)	High:		
	(95% CI: 1.13 2.18%)	(95% CI: 1.06, 2.38%)	(95% CI: 0.49, 1.09 %)				
Margin of error = Confidence interval (95% CI) RR: Risk ratio GRADE: GRADE Working Group grades of evidence (see above and last page)							

The evidence generated from this meta-analysis reveals that pyriproxyfen (PPF) long-lasting insecticidal nets (LLINs) have no significant difference in malaria infection, case incidence, or anemia reduction among children as compared to pyrethroid-only LLINs. However, this study found that Pyriproxyfen (PPF) LLINs effectively and efficaciously reduce indoor vector density, entomological inoculation rate, and sporozoite rate of malaria parasites compared to pyrethroid-only LLINs.

The study found that chlorfenapyr (CFP) and piperonyl butoxide (PBO) long-lasting insecticidal nets (LLINs) are highly effective and efficacious in reducing malaria infection, case incidence, and anemia among children, as well as reducing indoor vector density, inoculation rate, and sporozoite rate in Africa as compared to pyrethroid-only LLINs.

Critical appraisal of individual randomized control trials revealed that 100% of the studies scored high quality, and Cochrane methodology was used to assess the risk of bias and evaluate evidence quality, which was graded as high. This research provides a very good indication of the likely effect. The likelihood that the effect will be substantially different is low see details in Table 2.

People	All age, adult or mixed (chi	All age, adult or mixed (children and adult) included studies						
Settings	Africa	Africa						
Intervention	Effectiveness or efficacy butoxide	of long-lasting insecticidal nets (LLINs) of pyriproxyfen, chloi	fenapyr, and pipero				
Comparison	Pyrethroid-only long-la	asting insecticidal nets (LLIN	s)					
Outcomes	Pyriproxyfen LLINs Relative effect (95% CI)	piperonyl butoxide LLINs Relative effect (95% CI)	Chlorfenapyr LLINs Relative effect (95% CI)	Certainty of the evidence (GRADE)				
Malaria infection (9)	0.0% no difference (-0.03,0.02%)	1% less (-0.02, 0.01%)	-1% less (-0.04 to 0.02%)	High:				
Anemia (8),	0.0% no difference (-0.05 to 0.05%)	2% less (-0.07 to 0.04%)	1% less (-0.05 to 0.03%)	High:				
Ialaria case incidence per children years (4)	0.0% no difference (-0.11 to 0.12%)	-3% less (-0.57, 0.5%)	-4% less (-0.33, 0.26%)	High:				
Mean indoor vectors/ vector density per household per night (8)	-1% less (-0.05, 0.08%)	-3% less (-0.19 to 0.13%)	-4% less (-0.15 to 0.06%)	High:				
Mean entomological inoculation rate per household per night (6)	-7% less (-1.00 to 0.85%)	-12% less (-0.97, 0.73)	-23% less (-1.16 to 0.70%)	High:				
Sporozoite rate per mosquitoes (7).	15% less (0.08, 0.37%)	10% less (0.09, 0.29%)	9% less (0.16, 0.35%)	High:				

The evidence generated from this meta-analysis reveals that pyriproxyfen (PPF) long-lasting insecticidal nets (LLINs) have no significant difference in malaria infection, case incidence, or anemia reduction among children as compared to pyrethroid-only LLINs. Based on above finding as input this study also plan evaluated the effectiveness and efficacy of chlorfenapyr, and piperonyl butoxide long-lasting insecticidal nets compared to pyriproxyfen LLINs for malaria control in Africa

Pooled post-intervention effectiveness and efficacy of chlorfenapyr long-lasting insecticidal nets (LLINs) versus pyriproxyfen LLINs malaria infection reduction in Africa

This study determined the overall pooled post-intervention effectiveness and efficacy of chlorfenapyr long-lasting insecticidal nets (LLINs) in malaria infection reduction in children, which was reduced by 1% as compared to pyriproxyfen LLINs (ARR = -0.01, 95% CI = -0.04, 0.03). See details in Figure 85.

	Treat	ment	Con	itrol		Risk diff.	Weight
Study	Yes	No	Yes	No		with 95% CI	(%)
(Mosha et al., 2022) at 12 months	16	1	22	1		-0.01 [-0.16, 0.14]	5.11
(Mosha et al., 2022) at 18 months	41	1	51	1		-0.00 [-0.07, 0.07]	23.55
(Mosha et al., 2022) at 24 months	26	1	38	1		-0.01 [-0.11, 0.09]	12.07
(Jacklin F. Mosha et al., 2024) at 30 months	42	2	42	2		0.00 [-0.08, 0.08]	19.22
(Jacklin F. Mosha et al., 2024) at 36 months	23	1	29	1	_	-0.01 [-0.12, 0.11]	8.61
(Accrombessi et al., 2023) at 6 months	16	1	27	1		-0.02 [-0.15, 0.12]	6.50
(Accrombessi et al., 2023) at 18 months	28	1	38	1		-0.01 [-0.10, 0.08]	14.27
(Lukole et al., 2024) at 36 months	18	2	28	2		-0.01 [-0.17, 0.15]	4.68
Manfred Accrombessi et al., 2024 at 36 months	23	2	28	2		0.01 [-0.13, 0.15]	6.00
Overall					•	-0.01 [-0.04, 0.03]	
Heterogeneity: $r^2 = 0.00$, $I^2 = 0.00\%$, $H^2 = 1.00$							
Test of $\theta_i = \theta_j$: Q(8) = 0.10, p = 1.00							
Test of θ = 0: z = -0.31, p = 0.75							
				2	1 0 .1	.2	
Random-effects ML model							

Figure 85: Forest plot shows pooled post-intervention effectiveness and efficacy of chlorfenapyr long-lasting insecticidal nets (LLINs) versus pyriproxyfen LLINs malaria infection reduction in Africa

2024

The subgroup analysis of post-intervention follow up effectiveness and efficacy of chlorfenapyr long-lasting insecticidal nets (LLINs) showed a significant reduction in malaria infection among children over different durations, with a 2% reduction at six months and 1% at 36 months post-distribution of LLINs, compared to pyriproxyfen LLINs (ARR = -0.01, 95% CI = -0.04, 0.03). See details in Figure 86.

Study	Treat Yes		Cor Yes				Risk diff. with 95% Cl	Weight (%)
6								
(Accrombessi et al., 2023) at 6 months	16	1	27	1			-0.02 [-0.15, 0.12]	6.50
Heterogeneity: $\tau^2 = 0.00$, $I^2 = .\%$, $H^2 = .$							-0.02 [-0.15, 0.12]	
Test of $\theta_i = \theta_j$: Q(0) = 0.00, p = .								
12								
(Mosha et al., 2022) at 12 months	16	1	22	1	·		-0.01 [-0.16, 0.14]	5.11
Heterogeneity: $\tau^2 = 0.00$, $I^2 = .\%$, $H^2 = .$							-0.01 [-0.16, 0.14]	
Test of $\theta_i = \theta_j$: Q(0) = 0.00, p = .								
18								
(Mosha et al., 2022) at 18 months	41	1	51	1			-0.00 [-0.07, 0.07]	23.55
(Accrombessi et al., 2023) at 18 months	28	1	38	1			-0.01 [-0.10, 0.08]	14.27
Heterogeneity: $\tau^2 = 0.00$, $I^2 = 0.04\%$, $H^2 = 1.00$							-0.01 [-0.06, 0.05]	
Test of $\theta_i = \theta_j$: Q(1) = 0.00, p = 0.95						-		
24								
(Mosha et al., 2022) at 24 months	26	1	38	1			-0.01 [-0.11, 0.09]	12.07
Heterogeneity: $\tau^2 = 0.00$, $I^2 = .\%$, $H^2 = .$							-0.01 [-0.11, 0.09]	
Test of $\theta_i = \theta_j$: Q(0) = 0.00, p = .						-		
30								
(Jacklin F. Mosha et al., 2024) at 30 months	42	2	42	2		— —	0.00 [-0.08, 0.08]	19.22
Heterogeneity: $\tau^2 = 0.00$, $I^2 = .\%$, $H^2 = .$							0.00 [-0.08, 0.08]	
Test of $\theta_i = \theta_j$: Q(0) = -0.00, p = .								
36								
(Jacklin F. Mosha et al., 2024) at 36 months	23	1	29	1			-0.01 [-0.12, 0.11]	8.61
(Lukole et al., 2024) at 36 months	18	2	28	2			-0.01 [-0.17, 0.15]	4.68
Manfred Accrombessi et al., 2024 at 36 months	23	2	28	2			0.01 [-0.13, 0.15]	6.00
Heterogeneity: $\tau^2 = 0.00$, $I^2 = 0.00\%$, $H^2 = 1.00$							-0.00 [-0.08, 0.08]	
Test of $\theta_i = \theta_j$: Q(2) = 0.03, p = 0.98								
Overall							-0.01 [-0.04, 0.03]	
Heterogeneity: $\tau^2 = 0.00$, $I^2 = 0.00\%$, $H^2 = 1.00$						-	,	
Test of $\theta_i = \theta_j$: Q(8) = 0.10, p = 1.00								
Test of group differences: $Q_b(5) = 0.06$, p = 1.00				Г		1		
				2	2 - 1	0.1	.2	
Random-effects ML model								

Figure 86: Forest plot shows subgroup analysis of post-intervention follow up effectiveness and efficacy of chlorfenapyr long-lasting insecticidal nets (LLINs) versus pyriproxyfen LLINs malaria infection reduction in Africa 2024

Publication bias was checked using funnel plots looking at symmetrical distribution, and it was objectively verified using Egger's regression test, which revealed that there was no publication bias (p < 0.174) (Figure 87).

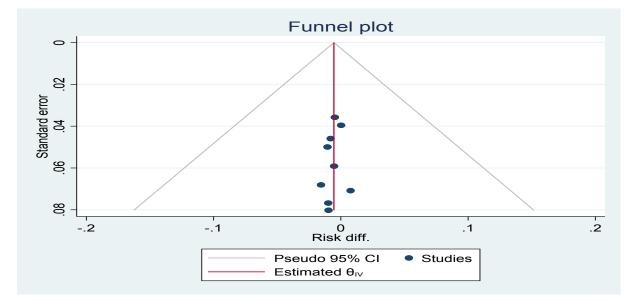


Figure 87: Funnel plot showing the distribution of included studies pooled malaria infection risk reduction among children using chlorfenapyr long-lasting insecticidal nets (LLINs) versus pyriproxyfen LLINs for malaria control in Africa in 2024.

The study found no difference in the effectiveness and efficacy of Piperonyl butoxide longlasting insecticidal nets (LLINs) in reducing malaria infection risk in children over different durations compared to Pyriproxyfen LLINs *for malaria control(see figure 88)*.

	Treat	ment	Con	trol				Risk diff.	Weight
Study	Yes	No	Yes	No				with 95% CI	(%)
(Mosha et al., 2022) at 12 months	19	1	22	1					6.89
(Mosha et al., 2022) at 18 months	43	1	51	1	-		-	-0.00 [-0.07, 0.06]	27.94
(Mosha et al., 2022) at 24 months	41	1	38	1				0.00 [-0.08, 0.08]	21.08
(Jacklin F. Mosha et al., 2024) at 30 months	49	2	42	2	-			0.00 [-0.07, 0.08]	24.97
(Jacklin F. Mosha et al., 2024) at 36 months	32	1	29	1				0.00 [-0.10, 0.10]	12.80
(Lukole et al., 2024) at 36 months	24	2	28	2		-		0.01 [-0.16, 0.13]	6.31
Overall								-0.00 [-0.04, 0.04]	
Heterogeneity: $\tau^2 = 0.00$, $I^2 = 0.01\%$, $H^2 = 1.00$									
Test of $\theta_i = \theta_j$: Q(5) = 0.07, p = 1.00									
Test of θ = 0: z = -0.02, p = 0.98									
				2	1	0	.1	_	
Random-effects ML model									

Figure 88: Forest plot shows pooled post-intervention effectiveness and efficacy of Piperonyl butoxide long-lasting insecticidal nets (LLINs) versus pyriproxyfen LLINs malaria infection reduction in Africa 2024

This meta-analysis determined entomological outcomes effectiveness and efficacy of chlorfenapyr versus pyriproxyfen LLINs, the forest plot shows that chlorfenapyr long-lasting insecticidal nets significantly reduce pooled mean indoor vector density per household per night by 1% compared to pyriproxyfen LLINs treatment in Africa. The included studies were homogeneous ($I^2 = 0.00\%$). See details in Figure 89.

	Treat	ment	Con	itrol				Risk diff.	Weight
Study	Yes	No	Yes	No				with 95% CI	(%)
Matowo NS, et al. 2023 at 1Year	0	0	1	0	-			-0.16 [-1.97, 1.65]	0.14
Matowo NS, et al. 2023at 2Years	2	1	6	1	-			-0.06 [-0.56, 0.44]	1.81
Matowo NS, et al. 2023at 3 Years	1	0	2	0		-		-0.07 [-1.00, 0.86]	0.53
Matowo NS, et al. 2023 overall	1	0	3	0		-	-	-0.05 [-0.73, 0.63]	0.99
(Mosha et al., 2022) at 1 year	1	0	1	0				-0.06 [-1.22, 1.10]	0.34
(Mosha et al., 2022) at 2years	6	1	9	1				-0.02 [-0.33, 0.28]	4.93
(Mosha et al., 2022) at overall	4	0	6	1				-0.02 [-0.41, 0.37]	3.06
(Jacklin F. Mosha et al., 2024)	2	0	3	1	-	-	-	-0.03 [-0.65, 0.59]	1.19
(Accrombessi et al., 2023) at I year	11	2	14	2				-0.02 [-0.26, 0.23]	7.63
(Accrombessi et al., 2023) at 2years	9	2	13	2		-		-0.02 [-0.30, 0.25]	6.04
(Accrombessi et al., 2023) overall	10	1	14	1				-0.02 [-0.25, 0.22]	8.62
Manfred Accrombessi et al., 2024 at 36 months	15	1	16	1				-0.00 [-0.13, 0.12]	30.21
Manfred Accrombessi et al., 2024 at Overall (3 years combined)	12	0	15	0				-0.01 [-0.12, 0.11]	34.52
Overall						•		-0.01 [-0.08, 0.06]	
Heterogeneity: $\tau^2 = 0.00$, $I^2 = 0.00\%$, $H^2 = 1.00$									
Test of $\theta_i = \theta_j$: Q(12) = 0.14, p = 1.00									
Test of θ = 0: z = -0.33, p = 0.74									
				-)	2 -1	0	1	2	

Random-effects ML model

Figure 89: Forest plot shows pooled post-intervention effectiveness and efficacy of chlorfenapyr versus pyriproxyfen long-lasting insecticidal nets (LLINs) reduce mean indoor vector density per household per night in Africa 2024

Subgroup analysis with post-intervention follow-up effectiveness and efficacy of chlorfenapyr long-lasting insecticidal nets (LLINs) showed a significant reduction in pooled mean indoor vector density per household per night over different durations, with a 16% reduction at twelve months versus only 1% at 36 months post-distribution of LLINs, compared to pyriproxyfen LLINs (ARR = -0.01, 95% CI = -0.08, 0.06). See details in Figure 90.

	Treat					Risk diff.	Weight
Study	Yes	No	Yes	No		with 95% CI	(%)
12							
Matowo NS, et al. 2023 at 1Year	0	0	1	0		-0.16 [-1.97, 1.65]	
Matowo NS, et al. 2023at 2Years	2	1	6	1		-0.06 [-0.56, 0.44]	
(Mosha et al., 2022) at 1 year	1	0	1	0		-0.06 [-1.22, 1.10]	
(Accrombessi et al., 2023) at I year	11	2	14	2		-0.02 [-0.26, 0.23]	7.63
Heterogeneity: $\tau^2 = 0.00$, $I^2 = 0.00\%$, $H^2 = 1.00$					•	-0.03 [-0.24, 0.19]	
Test of $\theta_i = \theta_j$: Q(3) = 0.05, p = 1.00							
24							
(Mosha et al., 2022) at 2years	6	1	9	1		-0.02 [-0.33, 0.28]	4.93
(Accrombessi et al., 2023) at 2years	9	2	13	2		-0.02 [-0.30, 0.25]	6.04
Heterogeneity: $\tau^2 = 0.00$, $I^2 = 0.00\%$, $H^2 = 1.00$					•	-0.02 [-0.23, 0.18]	
Test of $\theta_i = \theta_i$: Q(1) = 0.00, p = 0.99							
25							
(Mosha et al., 2022) at overall	4	0	6	1	_	-0.02 [-0.41, 0.37]	3.06
(Accrombessi et al., 2023) overall	10	1	14	1		-0.02 [-0.25, 0.22]	8.62
Heterogeneity: $\tau^2 = 0.00$, $I^2 = 0.00\%$, $H^2 = 1.00$					•	-0.02 [-0.21, 0.18]	
Test of $\theta_i = \theta_j$: Q(1) = 0.00, p = 0.98							
36							
Matowo NS, et al. 2023at 3 Years	1	0	2	0		-0.07 [-1.00, 0.86]	0.53
Matowo NS, et al. 2023 overall	1	0	з	0		-0.05 [-0.73, 0.63]	0.99
(Jacklin F. Mosha et al., 2024)	2	0	з	1		-0.03 [-0.65, 0.59]	1.19
Manfred Accrombessi et al., 2024 at 36 months	15	1	16	1		-0.00 [-0.13, 0.12]	30.21
Manfred Accrombessi et al., 2024 at Overall (3 years combined)	12	0	15	0		-0.01 [-0.12, 0.11]	34.52
Heterogeneity: $\tau^2 = 0.00$, $I^2 = 0.00\%$, $H^2 = 1.00$					•	-0.01 [-0.09, 0.08]	
Test of $\theta_i = \theta_j$: Q(4) = 0.04, p = 1.00							
Overall					•	-0.01 [-0.08, 0.06]	
Heterogeneity: $\tau^2 = 0.00$, $I^2 = 0.00\%$, $H^2 = 1.00$,,	
Test of $\theta_i = \theta_i$: Q(12) = 0.14, p = 1.00							
Test of group differences: $Q_b(3) = 0.05$, p = 1.00							
				-	2 -1 0 1	2	
Random-effects ML model							

Random-effects ML model

Figure 90: Forest plot shows subgroup analysis post-intervention follow-up effectiveness and efficacy of chlorfenapyr versus pyriproxyfen long-lasting insecticidal nets (LLINs) reduce mean indoor vector density per household per night in Africa 2024

Publication bias was checked using funnel plots looking at symmetrical distribution, and it was objectively verified using Egger's regression test, which revealed that there was no publication bias (p < 0.272) (Figure 91).

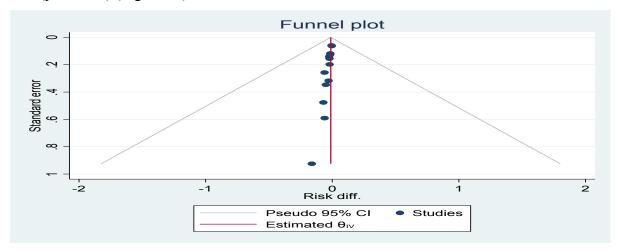


Figure 91: Funnel plot showing the distribution of included studies pooled mean indoor vector density per household per night among using chlorfenapyr long-lasting insecticidal nets (LLINs) versus pyriproxyfen LLINs for malaria control in Africa in 2024

This meta-analysis determined the entomological outcomes, effectiveness, and efficacy of Piperonyl butoxide versus pyriproxyfen long-lasting insecticidal nets (LLINs). The forest plot shows that Piperonyl butoxide long-lasting insecticidal nets significantly reduce indoor vector density per household per night by 4% compared to pyriproxyfen LLINs treatment in Africa. The included studies were homogeneous ($I^2 = 0.00\%$). See details in Figure 92.

	Treat	ment	Con	trol		Risk diff.	Weight
Study	Yes	No	Yes	No		with 95% CI	(%)
Matowo NS, et al. 2023 at 1Year	0	0	1	0			1.85
Matowo NS, et al. 2023at 2Years	2	0	6	1		-0.07 [-0.60, 0.47]	13.59
Matowo NS, et al. 2023at 3 Years	2	0	2	0		-0.02 [-0.79, 0.75]	6.51
Matowo NS, et al. 2023 overall	1	0	3	0		-0.04 [-0.67, 0.59]	9.76
(Mosha et al., 2022) at 1 year	1	0	1	0		-0.05 [-1.16, 1.06]	3.17
(Mosha et al., 2022) at 2years	5	1	9	1		-0.04 [-0.38, 0.31]	33.29
(Mosha et al., 2022) at overall	3	0	6	1		-0.03 [-0.46, 0.39]	21.40
(Jacklin F. Mosha et al., 2024)	2	0	3	1		-0.03 [-0.64, 0.59]	10.44
Overall					•	-0.04 [-0.24, 0.16]	
Heterogeneity: $\tau^2 = 0.00$, $I^2 = 0.00\%$, H ² = 1	.00					
Test of $\theta_i = \theta_j$: Q(7) = 0.02, p = 1.00							
Test of θ = 0: z = -0.39, p = 0.69							
				-2	-1 0 1	_	
Dandam offects ML model							

Random-effects ML model

Figure 92: Forest plot shows post-intervention effectiveness and efficacy of Piperonyl butoxide versus pyriproxyfen long-lasting insecticidal nets (LLINs) reduce mean indoor vector density per household per night in Africa 2024

Subgroup analysis with post-intervention follow-up effectiveness and efficacy of Piperonyl butoxide long-lasting insecticidal nets (LLINs) showed a significant reduction in pooled mean indoor vector density per household per night over different durations, with a 8% reduction at twelve months versus only 4% at 36 months post-distribution of LLINs, compared to pyriproxyfen LLINs (ARR = -0.01, 95% CI = -0.24, 0.16). See details in Figure 93.

Study	Treati Yes		Cor Yes			Risk diff. with 95% CI	Weight (%)
12							
Matowo NS, et al. 2023 at 1Year	0	0	1	0		-0.08 [-1.53, 1.38]	1.85
Matowo NS, et al. 2023at 2Years	2	0	6	1		-0.07 [-0.60, 0.47]	13.59
(Mosha et al., 2022) at 1 year	1	0	1	0		0.05 [-1.16, 1.06]	3.17
Heterogeneity: $\tau^2 = 0.00$, $I^2 = 0.00\%$, H ² = 1	.00				-0.07 [-0.52, 0.39]	
Test of $\theta_i = \theta_j$: Q(2) = 0.00, p = 1.00							
24							
(Mosha et al., 2022) at 2years	5	1	9	1		-0.04 [-0.38, 0.31]	33.29
Heterogeneity: $\tau^2 = 0.00$, $I^2 = .\%$, H^2	= .				-	-0.04 [-0.38, 0.31]	
Test of $\theta_i = \theta_j$: Q(0) = 0.00, p = .							
25							
(Mosha et al., 2022) at overall	3	0	6	1		-0.03 [-0.46, 0.39]	21.40
Heterogeneity: $\tau^2 = 0.00$, $I^2 = .\%$, H^2	= .				-	-0.03 [-0.46, 0.39]	
Test of $\theta_i = \theta_j$: Q(0) = -0.00, p = .							
36							
Matowo NS, et al. 2023at 3 Years	2	0	2	0		-0.02 [-0.79, 0.75]	6.51
Matowo NS, et al. 2023 overall	1	0	3	0		-0.04 [-0.67, 0.59]	9.76
(Jacklin F. Mosha et al., 2024)	2	0	3	1		-0.03 [-0.64, 0.59]	10.44
Heterogeneity: $\tau^2 = 0.00$, $I^2 = 0.00\%$, H ² = 1	.00			-	-0.03 [-0.41, 0.35]	
Test of $\theta_i = \theta_j$: Q(2) = 0.00, p = 1.00							
Overall					•	-0.04 [-0.24, 0.16]	
Heterogeneity: $\tau^2 = 0.00$, $I^2 = 0.00\%$, H ² = 1	.00					
Test of $\theta_i = \theta_j$: Q(7) = 0.02, p = 1.00							
Test of group differences: $Q_0(3) = 0$.	02, p =	1.00					
				-2	-1 0 1		

Random-effects ML model

Figure 93: Forest plot shows subgroup analysis post-intervention follow-up effectiveness and efficacy of Piperonyl butoxide versus pyriproxyfen long-lasting insecticidal nets (LLINs) reduce mean indoor vector density per household per night in Africa 2024

Publication bias was checked using funnel plots looking at symmetrical distribution, and it was objectively verified using Egger's regression test, which revealed that there was no publication bias (p < 0.974) (Figure 94).

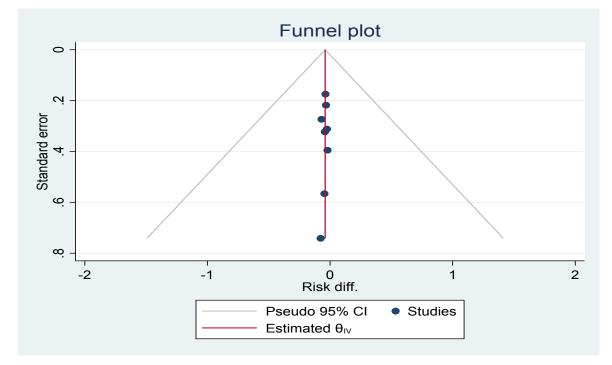


Figure 94: Funnel plot showing the distribution of included studies pooled mean indoor vector density per household per night among using Piperonyl butoxide long-lasting insecticidal nets (LLINs) versus pyriproxyfen LLINs for malaria control in Africa in 2024

The study reveals that chlorfenapyr LLINs effectively reduce sporozoite rate by 7% compared to pyriproxyfen LLINs, demonstrating its superior efficacy in long-lasting insecticidal nets (LLINs) in Figure 95.

	Treatr	ment	Con	trol				Risk diff.	Weight
Study	Yes	No	Yes	No				with 95% CI	(%)
Matowo NS, et al. 2023 at 1Year	2	1	3	1				-0.09 [-0.81, 0.62]	15.27
Matowo NS, et al. 2023at 2Years	1	1	2	1		-		-0.11 [-0.94, 0.71]	11.43
Matowo NS, et al. 2023at 3 Years	2	1	1	0		-		-0.13 [-0.98, 0.72]	10.77
Matowo NS, et al. 2023 overall	2	1	2	1		-		-0.03 [-0.84, 0.79]	11.72
(Mosha et al., 2022) at 1 year	1	0	2	1				-0.19 [-1.28, 0.90]	6.59
(Mosha et al., 2022) at 2years	1	0	2	0				-0.08 [-1.03, 0.87]	8.66
(Mosha et al., 2022) at overall	1	0	2	0		-		-0.08 [-1.00, 0.84]	9.22
(Jacklin F. Mosha et al., 2024)	0	0	0	0				-0.08 [-6.90, 6.73]	0.17
(Accrombessi et al., 2023) at I year	1	0	1	0				0.04 [-1.12, 1.20]	5.77
(Accrombessi et al., 2023) at 2years	1	0	1	0		-		-0.02 [-0.87, 0.83]	10.82
(Accrombessi et al., 2023) overall	1	0	1	0		-		0.00 [-0.90, 0.90]	9.57
Overall						•		-0.07 [-0.35, 0.21]	
Heterogeneity: $\tau^2 = 0.00$, $I^2 = 0.00\%$, H	² = 1.00)							
Test of $\theta_i = \theta_j$: Q(10) = 0.16, p = 1.00									
Test of θ = 0: z = -0.49, p = 0.62									
					-5	0	5	10	
Random-effects ML model									

Random-effects ML model

Figure 95: Forest plot shows pooled post-intervention effectiveness and efficacy of chlorfenapyr versus pyriproxyfen long-lasting insecticidal nets (LLINs) reduce pooled sporozoite rate in Africa 2024

The subgroup analysis based on a follow-up duration study analyzing the effectiveness and efficacy of chlorfenapyr long-lasting insecticidal nets (LLINs) showed a significant reduction in pooled sporozoite rate per anopheles mosquito over different durations, with a 10% reduction at twelve months and 8% at 36 months post-distribution compared to pyriproxyfen LLINs. See details in Figure 96

Study	Treati Yes		Con Yes			Risk diff. with 95% Cl	Weight (%)
12	100	110	100	110			(70)
Matowo NS, et al. 2023 at 1Year	2	1	3	1		-0.09 [-0.81, 0.62]	15.27
Matowo NS, et al. 2023at 2Years	1	1	2	1	-	-0.11 [-0.94, 0.71]	11.43
(Mosha et al., 2022) at 1 year	1	0	2	1		-0.19 [-1.28, 0.90]	6.59
(Accrombessi et al., 2023) at I year	1	0	1	0		0.04 [-1.12, 1.20]	5.77
Heterogeneity: $\tau^2 = 0.00$, $I^2 = 0.00\%$, H	² = 1.00)			•	-0.10 [-0.54, 0.35]	
Test of $\theta_i = \theta_j$: Q(3) = 0.08, p = 0.99							
24							
(Mosha et al., 2022) at 2years	1	0	2	0		-0.08 [-1.03, 0.87]	8.66
(Accrombessi et al., 2023) at 2years	1	0	1	0	-	-0.02 [-0.87, 0.83]	10.82
Heterogeneity: $\tau^2 = 0.00$, $I^2 = 0.00\%$, H	² = 1.00)			•	-0.04 [-0.68, 0.59]	
Test of $\theta_i = \theta_j$: Q(1) = 0.01, p = 0.92							
25							
(Mosha et al., 2022) at overall	1	0	2	0		-0.08 [-1.00, 0.84]	9.22
(Accrombessi et al., 2023) overall	1	0	1	0	-	0.00 [-0.90, 0.90]	9.57
Heterogeneity: $\tau^2 = 0.00$, $I^2 = 0.00\%$, H	² = 1.00)			•	-0.04 [-0.68, 0.61]	
Test of $\theta_i = \theta_j$: Q(1) = 0.01, p = 0.90							
36							
Matowo NS, et al. 2023at 3 Years	2	1	1	0	-	-0.13 [-0.98, 0.72]	10.77
Matowo NS, et al. 2023 overall	2	1	2	1	-	-0.03 [-0.84, 0.79]	11.72
(Jacklin F. Mosha et al., 2024)	0	0	0	0 —		-0.08 [-6.90, 6.73]	0.17
Heterogeneity: $\tau^2 = 0.00$, $I^2 = 0.00\%$, H	² = 1.00)			•	-0.08 [-0.66, 0.51]	
Test of $\theta_i = \theta_j$: Q(2) = 0.03, p = 0.99							
Overall					•	-0.07 [-0.35, 0.21]	
Heterogeneity: $\tau^2 = 0.00$, $I^2 = 0.00\%$, H	² = 1.00)					
Test of $\theta_i = \theta_j$: Q(10) = 0.16, p = 1.00							
Test of group differences: $Q_0(3) = 0.03$, p = 1.0	00		—			
				-5	5 0 5	10	
Random-effects ML model							

Figure 96: Forest plot shows subgroup analysis post-intervention follow-up pooled postintervention effectiveness and efficacy of chlorfenapyr versus pyriproxyfen long-lasting insecticidal nets (LLINs) reduce pooled sporozoite rate in Africa 2024

Publication bias was checked using funnel plots looking at symmetrical distribution, and it was objectively verified using Egger's regression test, which revealed that there was no publication bias (p < 0.293) (Figure 97).

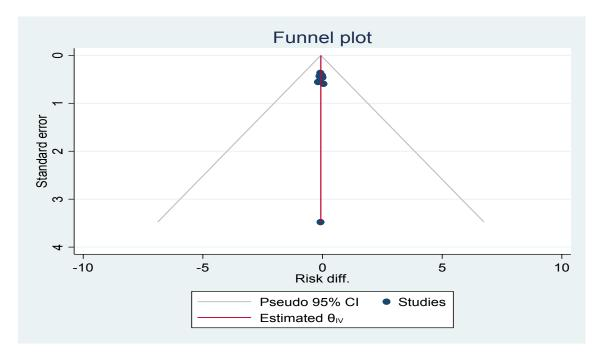


Figure 97: Funnel plot showing the distribution of included studies pooled sporozoite rate among using piperonyl butoxide long-lasting insecticidal nets (LLINs) versus pyriproxyfen LLINs for malaria control in Africa in 2024.

The study reveals that Piperonyl butoxide long-lasting insecticidal nets (LLINs) effectively and efficaciously reduce sporozoite rate by 1% compared to pyriproxyfen LLINs in Figure 98.

Study	Treati Yes		Con Yes			Risk diff. with 95% CI	Weight (%)
Matowo NS, et al. 2023 at 1Year	2	1	3	1	-	-0.12 [-0.86, 0.62]	13.73
Matowo NS, et al. 2023at 2Years	3	1	2	1		0.08 [-0.59, 0.75]	16.94
Matowo NS, et al. 2023at 3 Years	2	1	1	0	-	-0.08 [-0.89, 0.74]	11.37
Matowo NS, et al. 2023 overall	3	1	2	1	-	0.08 [-0.65, 0.81]	14.17
(Mosha et al., 2022) at 1 year	1	1	2	1	-	-0.07 [-0.91, 0.77]	10.64
(Mosha et al., 2022) at 2years	2	0	2	0		-0.00 [-0.69, 0.68]	15.92
(Mosha et al., 2022) at overall	2	0	2	0		-0.01 [-0.67, 0.65]	17.04
(Jacklin F. Mosha et al., 2024)	0	0	0	0		0.00 [-6.53, 6.53]	0.18
Overall					•	-0.01 [-0.28, 0.26]	
Heterogeneity: $\tau^2 = 0.00$, $I^2 = 0.00\%$	$H^2 = 1$.00					
Test of $\theta_i = \theta_i$: Q(7) = 0.26, p = 1.00							
Test of θ = 0: z = -0.08, p = 0.94							
					-5 0 5	10	
Random-effects ML model							

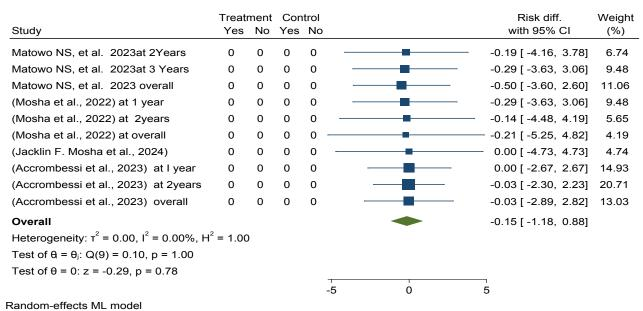
Figure 98: Forest plot shows pooled post-intervention effectiveness and efficacy of Piperonyl butoxid versus pyriproxyfen long-lasting insecticidal nets (LLINs) reduce pooled sporozoite rate in Africa 2024

The subgroup analysis based on a follow-up duration study analyzing the effectiveness and efficacy of Piperonyl butoxide long-lasting insecticidal nets (LLINs) showed a significant reduction in pooled sporozoite rate per anopheles mosquito over different durations, with a 3% reduction at twelve months and 1% at 36 months post-distribution compared to pyriproxyfen LLINs. See details in Figure 99.

Study	Treatr Yes	ment No	Con Yes				Risk diff. with 95% Cl	Weight (%)
12	103	110	103	NO				(70)
Matowo NS, et al. 2023 at 1Year	2	1	3	1	• •• •		-0.12 [-0.86, 0.62]	13.73
Matowo NS, et al. 2023at 2Years	3	1	2	1			0.08 [-0.59, 0.75]	16.94
(Mosha et al., 2022) at 1 year	1	1	2	1			-0.07 [-0.91, 0.77]	10.64
Heterogeneity: $\tau^2 = 0.00$, $I^2 = 0.00\%$,	$H^2 = 1$.00			•		-0.03 [-0.45, 0.40]	
Test of $\theta_i = \theta_j$: Q(2) = 0.17, p = 0.92							. , .	
24								
(Mosha et al., 2022) at 2years	2	0	2	0			-0.00 [-0.69, 0.68]	15.92
Heterogeneity: $\tau^2 = 0.00$, $I^2 = .\%$, $H^2 = .\%$	= .				•		-0.00 [-0.69, 0.68]	
Test of $\theta_i = \theta_j$: Q(0) = 0.00, p = .								
25								
(Mosha et al., 2022) at overall	2	0	2	0			-0.01 [-0.67, 0.65]	17.04
Heterogeneity: $\tau^2 = 0.00$, $I^2 = .\%$, $H^2 = .\%$	= .				•		-0.01 [-0.67, 0.65]	
Test of $\theta_i = \theta_j$: Q(0) = 0.00, p = .								
36								
Matowo NS, et al. 2023at 3 Years	2	1	1	0			-0.08 [-0.89, 0.74]	11.37
Matowo NS, et al. 2023 overall	3	1	2	1	-		0.08 [-0.65, 0.81]	14.17
(Jacklin F. Mosha et al., 2024)	0	0	0	0			0.00 [-6.53, 6.53]	0.18
Heterogeneity: $\tau^2 = 0.00$, $I^2 = 0.00\%$,	$H^2 = 1$.	.00			•		0.01 [-0.53, 0.55]	
Test of $\theta_i = \theta_j$: Q(2) = 0.08, p = 0.96								
Overall					٠		-0.01 [-0.28, 0.26]	
Heterogeneity: $\tau^2 = 0.00$, $I^2 = 0.00\%$,	$H^2 = 1$.	.00						
Test of $\theta_i = \theta_j$: Q(7) = 0.26, p = 1.00								
Test of group differences: $Q_0(3) = 0.0$)1, p =	1.00						
					-5 0	5	10	
Random-effects ML model								

Figure 99: Forest plot shows subgroup analysis of post-intervention follow-up effectiveness and efficacy of Piperonyl butoxid versus pyriproxyfen long-lasting insecticidal nets (LLINs) reduce pooled sporozoite rate in Africa 2024

The study reveals that chlorfenapyr LLINs effectively reduce mean entomological inoculations rate per household per night by 15% compared to pyriproxyfen LLINs, demonstrating its superior efficacy in mean entomological incubations rate reduction see details in Figure 100.



Random-enects ME model

Figure 100: Forest plot shows pooled post-intervention effectiveness and efficacy of chlorfenapyr versus pyriproxyfen long-lasting insecticidal nets (LLINs) reduce pooled mean entomological inoculation rate per household per night in Africa 2024

The subgroup analysis based on a follow-up duration study analyzing the effectiveness and efficacy of chlorfenapyr long-lasting insecticidal nets (LLINs) showed a significant reduction in pooled mean entomological inoculation rate per household per night over different durations, with a 13% reduction at twelve months and 33% at 36 months post-distribution compared to pyriproxyfen LLINs. See details in Figure 101.

	Treat					Risk diff.	Weight
Study	Yes	No	Yes	NO		with 95% CI	(%)
12							
Matowo NS, et al. 2023at 2Years	0	0	0	0		-0.19 [-4.16, 3.78]	6.74
(Mosha et al., 2022) at 1 year	0	0	0	0		-0.29 [-3.63, 3.06]	9.48
(Accrombessi et al., 2023) at I year	0	0	0	0		0.00 [-2.67, 2.67]	14.93
Heterogeneity: $\tau^2 = 0.00$, $I^2 = 0.00\%$, H^2	= 1.00)				-0.13 [-1.97, 1.72]	
Test of $\theta_i = \theta_j$: Q(2) = 0.02, p = 0.99							
24							
(Mosha et al., 2022) at 2years	0	0	0	0		-0.14 [-4.48, 4.19]	5.65
(Accrombessi et al., 2023) at 2years	0	0	0	0		-0.03 [-2.30, 2.23]	20.71
Heterogeneity: $\tau^2 = 0.00$, $I^2 = 0.00\%$, H^2	= 1.00)				-0.06 [-2.06, 1.95]	
Test of $\theta_i = \theta_j$: Q(1) = 0.00, p = 0.96							
25							
(Mosha et al., 2022) at overall	0	0	0	0 -		0.21 [-5.25, 4.82]	4.19
(Accrombessi et al., 2023) overall	0	0	0	0	·	-0.03 [-2.89, 2.82]	13.03
Heterogeneity: $\tau^2 = 0.00$, $I^2 = 0.00\%$, H^2	= 1.00)				-0.08 [-2.56, 2.41]	
Test of $\theta_i = \theta_j$: Q(1) = 0.00, p = 0.95							
36							
Matowo NS, et al. 2023at 3 Years	0	0	0	0	_	-0.29 [-3.63, 3.06]	9.48
Matowo NS, et al. 2023 overall	0	0	0	0	_	-0.50 [-3.60, 2.60]	11.06
(Jacklin F. Mosha et al., 2024)	0	0	0	0		- 0.00 [-4.73, 4.73]	4.74
Heterogeneity: $\tau^2 = 0.00$, $I^2 = 0.00\%$, H^2	= 1.00)				-0.33 [-2.38, 1.72]	
Test of $\theta_i = \theta_j$: Q(2) = 0.03, p = 0.98					-		
Overall					•	-0.15 [-1.18, 0.88]	
Heterogeneity: $\tau^2 = 0.00$, $I^2 = 0.00\%$, H^2	= 1 00)			-		
Test of $\theta_i = \theta_j$: Q(9) = 0.10, p = 1.00	1.00	•					
Test of group differences: $Q_b(3) = 0.04$,	o = 1.0	00		-		_	
				-	5 0	5	

Random-effects ML model

Figure 101: Forest plot shows subgroup analysis of post-intervention follow-up effectiveness and efficacy of chlorfenapyr versus pyriproxyfen long-lasting insecticidal nets (LLINs) reduce pooled mean entomological inoculation rate per household per night in Africa 2024

Publication bias was checked using funnel plots looking at symmetrical distribution, and it was objectively verified using Egger's regression test, which revealed that there was no publication bias (p < 0.38) (Figure 102).



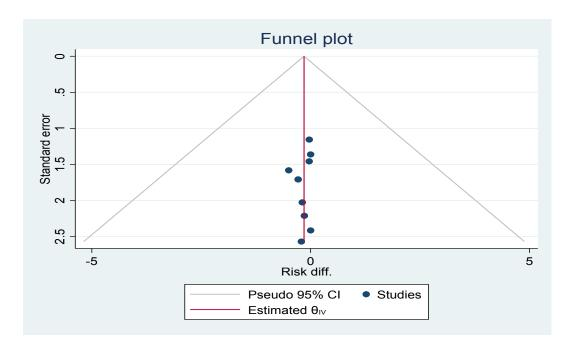


Figure 102: Funnel plot showing the distribution of included studies pooled mean entomological inoculation rate per household per night among using chlorfenapyr long-lasting insecticidal nets (LLINs) versus pyriproxyfen LLINs for malaria control in Africa in 2024.

The study reveals that Piperonyl butoxide LLINs effectively reduce mean entomological inoculations rate per household per night by 5% compared to pyriproxyfen LLINs, demonstrating its superior efficacy in mean entomological inoculations rate reduction see details in Figure 103.

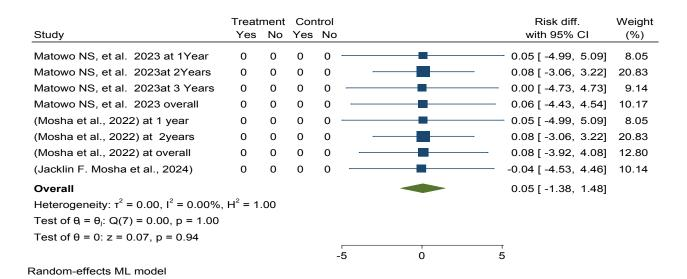


Figure 103: Forest plot shows pooled post-intervention effectiveness and efficacy of Piperonyl butoxide versus pyriproxyfen long-lasting insecticidal nets (LLINs) reduce pooled mean entomological inoculation rate per household per night in Africa 2024

The subgroup analysis based on a follow-up duration study analyzing the effectiveness and efficacy of Piperonyl butoxide long-lasting insecticidal nets (LLINs) showed a significant reduction in entomological inoculation rate per household per night over different durations, with a 7% reduction at twelve months and 1% at 36 months post-distribution compared to pyriproxyfen LLINs. See details in Figure 104.

Study	Treati Yes	ment No				Risk diff. with 95% Cl	Weight (%)
12	103	110	103	110			(70)
Matowo NS, et al. 2023 at 1Year	0	0	0	0		- 0.05 [-4.99, 5.09]	8.05
Matowo NS, et al. 2023at 2Years	0	0	0	0		0.08 [-3.06, 3.22]	20.83
(Mosha et al., 2022) at 1 year	0	0	0	0		- 0.05 [-4.99, 5.09]	8.05
Heterogeneity: $\tau^2 = 0.00$, $I^2 = 0.00\%$,	$H^{2} = 1$.00				0.07 [-2.29, 2.42]	
Test of $\theta_i = \theta_j$: Q(2) = 0.00, p = 1.00							
24							
(Mosha et al., 2022) at 2years	0	0	0	0	·	0.08 [-3.06, 3.22]	20.83
Heterogeneity: $\tau^2 = 0.00$, $I^2 = .\%$, $H^2 =$						0.08 [-3.06, 3.22]	
Test of $\theta_i = \theta_j$: Q(0) = 0.00, p = .							
25							
(Mosha et al., 2022) at overall	0	0	0	0		0.08 [-3.92, 4.08]	12.80
Heterogeneity: $\tau^2 = 0.00$, $I^2 = .\%$, $H^2 =$	•.					0.08 [-3.92, 4.08]	
Test of $\theta_i = \theta_j$: Q(0) = 0.00, p = .							
36							
Matowo NS, et al. 2023at 3 Years	0	0	0	0		0.00 [-4.73, 4.73]	9.14
Matowo NS, et al. 2023 overall	0	0	0	0		0.06 [-4.43, 4.54]	10.17
(Jacklin F. Mosha et al., 2024)	0	0	0	0		-0.04 [-4.53, 4.46]	10.14
Heterogeneity: $\tau^2 = 0.00$, $I^2 = 0.00\%$,	$H^{2} = 1$.00				0.01 [-2.63, 2.64]	
Test of $\theta_i = \theta_j$: Q(2) = 0.00, p = 1.00							
Overall						0.05 [-1.38, 1.48]	
Heterogeneity: $\tau^2 = 0.00$, $I^2 = 0.00\%$,	$H^2 = 1$.00					
Test of $\theta_i = \theta_j$: Q(7) = 0.00, p = 1.00							
Test of group differences: $Q_b(3) = 0.0$	0, p =	1.00				-	
				-	5 0 4	5	
Random-effects ML model							

Random-effects ML model

Figure 104: Forest plot shows subgroup analysis of post-intervention follow-up effectiveness and efficacy of Piperonyl butoxide versus pyriproxyfen long-lasting insecticidal nets (LLINs) reduce pooled mean entomological inoculation rate per household per night in Africa 2024

Malaria incidence CFP VS PPF

This study evaluated the post-intervention effectiveness and efficacy of chlorfenapyr longlasting insecticidal nets (LLINs) in malaria case incidence reduction in children aged 6 months to 10 years over different durations, one year to 2 years, and overall reduction by 1% as compared to pyriproxyfen LLINs (ARR = -0.01, 95% CI = -0.19, 0.17). See details in Figure 105.

	Treat	ment	Con	trol		Risk diff.	Weight
Study	Yes	No	Yes	No		with 95% CI	(%)
(Mosha et al., 2022) at 1Year	0	0	0	0		0.11 [-2.41, 2.19]	0.60
(Mosha et al., 2022) at 2Years	0	0	1	0		-0.04 [-1.13, 1.05]	2.67
(Mosha et al., 2022) overall	0	0	0	0		-0.05 [-1.33, 1.24]	1.92
(Accrombessi et al., 2023) at 1Year	0	0	1	0		-0.06 [-1.15, 1.04]	2.65
(Accrombessi et al., 2023) at 2Year	1	0	1	0		-0.03 [-0.47, 0.42]	15.96
(Accrombessi et al., 2023) overall	1	0	1	0		-0.02 [-0.58, 0.54]	10.14
(Lukole et al., 2024) overall at 36 monthss	0	0	0	0		-0.08 [-1.90, 1.74]	0.96
Manfred Accrombessi et al., 2024 at 36 months	1	0	1	0		0.01 [-0.29, 0.30]	36.35
Manfred Accrombessi et al., 2024 overall 36 months	1	0	1	0		-0.01 [-0.34, 0.32]	28.74
Overall					•	-0.01 [-0.19, 0.17]	
Heterogeneity: $\tau^2 = 0.00$, $I^2 = 0.00\%$, $H^2 = 1.00$							
Test of $\theta_i = \theta_j$: Q(8) = 0.05, p = 1.00							
Test of θ = 0: z = -0.14, p = 0.89							
					-2 -1 0 1 2	2	
Random-effects ML model							

Figure 105: Forest plot shows post-intervention effectiveness and efficacy of chlorfenapyr long-lasting insecticidal nets (LLINs) in malaria case incidence reduction in children aged 6 months to 10 years over different durations in Africa 2024.

The subgroup analysis based on a follow-up duration study analyzing the effectiveness and efficacy of chlorfenapyr long-lasting insecticidal nets (LLINs) showed a significant reduction in entomological inoculationrate per household per night over different durations, with a 7% reduction at twelve months and 3% at 25 months post-distribution compared to pyriproxyfen LLINs. See details in Figure 106.

	Treat								Risk diff.	Weight
Study	Yes	No	Yes	No					with 95% CI	(%)
12										
(Mosha et al., 2022) at 1Year	0	0	0	0			-		— -0.11 [-2.41, 2.19]	0.60
(Accrombessi et al., 2023) at 1Year	0	0	1	0			-		-0.06 [-1.15, 1.04]	2.65
Heterogeneity: $r^2 = 0.00$, $I^2 = 0.00\%$, $H^2 = 1.00$						-		-	-0.07 [-1.05, 0.92]	
Test of $\theta_i = \theta_j$: Q(1) = 0.00, p = 0.97										
24										
(Mosha et al., 2022) at 2Years	0	0	1	0			-		-0.04 [-1.13, 1.05]	2.67
(Accrombessi et al., 2023) at 2Year	1	0	1	0					-0.03 [-0.47, 0.42]	15.96
Heterogeneity: $\tau^2 = 0.00$, $I^2 = 0.00\%$, $H^2 = 1.00$							\diamond		-0.03 [-0.44, 0.38]	
Test of $\theta_i = \theta_i$: Q(1) = 0.00, p = 0.98										
25										
(Mosha et al., 2022) overall	0	0	0	0			-		-0.05 [-1.33, 1.24]	1.92
(Accrombessi et al., 2023) overall	1	0	1	0					-0.02 [-0.58, 0.54]	10.14
Heterogeneity: $\tau^2 = 0.00$, $I^2 = 0.00\%$, $H^2 = 1.00$									-0.03 [-0.54, 0.49]	
Test of $\theta_i = \theta_j$: Q(1) = 0.00, p = 0.97										
36										
(Lukole et al., 2024) overall at 36 monthss	0	0	0	0			-		-0.08 [-1.90, 1.74]	0.96
Manfred Accrombessi et al., 2024 at 36 months	1	0	1	0			-		0.01 [-0.29, 0.30]	36.35
Manfred Accrombessi et al., 2024 overall 36 months	1	0	1	0					-0.01 [-0.34, 0.32]	28.74
Heterogeneity: $\tau^2 = 0.00$, $I^2 = 0.00\%$, $H^2 = 1.00$							•		-0.00 [-0.22, 0.22]	
Test of $\theta_i = \theta_j$: Q(2) = 0.01, p = 0.99										
Overall							٠		-0.01 [-0.19, 0.17]	
Heterogeneity: $\tau^2 = 0.00$, $I^2 = 0.00\%$, $H^2 = 1.00$										
Test of $\theta_i = \theta_j$: Q(8) = 0.05, p = 1.00										
Test of group differences: $Q_b(3) = 0.03$, p = 1.00									-	
Condom offects ML model					-2	-1	Ó	1	2	
Random-effects ML model										

Figure 106: Forest plot shows subgroup analysis of post-intervention follow-up effectiveness and efficacy of chlorfenapyr long-lasting insecticidal nets (LLINs) in malaria case incidence reduction in children aged 6 months to 10 years over different durations in Africa 2024.

Malaria incidence PBO VS PPF

This study determined that post intervention effectiveness and efficacy of piperonyl butoxide long-lasting insecticidal nets (LLINs) in malaria case incidence reduction in children aged 6 months to 10 years over different durations, one year to 2 years, and overall reduced by 2% as compared to pyriproxyfen LLINs (ARR = -0.02, 95% CI = -0.57, 0.54). See details in Figure 107.

Study	Treati Yes		Con Yes							Risk diff. with 95% Cl	Weight (%)
(Mosha et al., 2022) at 1Year	0	0	0	0			-			-0.11 [-2.41, 2.19]	5.81
(Mosha et al., 2022) at 2Years	0	0	1	0						-0.01 [-0.82, 0.80]	46.64
(Mosha et al., 2022) overall	0	0	0	0			_			-0.02 [-1.03, 1.00]	29.89
(Lukole et al., 2024) overall at 36 monthss	0	0	0	0			_			-0.02 [-1.33, 1.30]	17.67
Overall						-		-		-0.02 [-0.57, 0.54]	
Heterogeneity: $\tau^2 = 0.00$, $I^2 = 0.00\%$, $H^2 = 1.0$	0										
Test of $\theta_i = \theta_i$: Q(3) = 0.01, p = 1.00											
Test of θ = 0: z = -0.06, p = 0.95											
					-2	-1	Ó	1	2		

Random-effects ML model

Figure 107: Forest plot shows post-intervention follow-up effectiveness and efficacy of piperonyl butoxide long-lasting insecticidal nets (LLINs) in malaria case incidence reduction in children aged 6 months to 10 years over different durations in Africa 2024.

The adopted GRADE (Grading of Recommendations Assessment, Development and Evaluation) as the method for assessing the quality of a body of evidence and for determining the direction and strength of the resulting recommendations. This generated evidence was evaluated the effectiveness and efficacy of chlorfenapyr, and piperonyl butoxide long-lasting insecticidal nets compared with pyriproxyfen long-lasting insecticidal nets for malaria control. The evidence generated found that piperonyl butoxide (PBO) long-lasting insecticidal nets effectively and efficaciously reduce indoor vector density, entomological inoculation rate, and sporozoite rate of malaria parasites compared to Pyriproxyfen (PPF) LLINs, but no significant difference was found in malaria infection reduction among children who use piperonyl butoxide (PBO) versus Pyriproxyfen (PPF) long-lasting insecticidal nets in Africa.

The study found that chlorfenapyr (CFP) long-lasting insecticidal nets (LLINs) are highly effective and superiorly efficacious in reducing malaria infection, case incidence, and anemia among children, as well as reducing mean indoor vector density, mean entomological inoculationrate, and sporozoite rate compared to pyriproxyfen (PPF) long-lasting insecticidal nets (LLINs) in Africa.

Critical appraisal of individual randomized control trials revealed that 100% of the studies scored high quality, and Cochrane methodology was used to assess the risk of bias and evaluate evidence quality, which was graded as high. This research provides a very good indication of the likely effect. The likelihood that the effect will be substantially different is low see details in Table 3.

People	All age, adult or mixed (children and adult) included studies							
Settings	Africa							
Intervention	Effectiveness or efficacy of long-lasting insecticidal nets (LLINs) of chlorfenapyr, and piperonyl butoxi							
Comparison	Pyriproxyfen long-lasting insection	idal nets (LLINs)						
	piperonyl butoxide LLINs Relative effect (95% CI)	Chlorfenapyr LLINs Relative effect (95% CI)	Certainty of the evidence (GRADE)					
Malaria infection (9)	0.0% no difference (-0.04,0.04%)	-1% less (-0.04 to 0.03%)	High:					
Malaria case incidence per children years (4)	-2% less (-0.57, 0.54%)	-1% less (-0.19, 0.17%)	High:					
Mean indoor vector density per household per night (8)	-4% less (-0.24 to 0.16%)	-1% less (-0.08 to 0.06%)	High:					
Mean entomological inoculationrate per household per night (6)	-5% less (-1.38, 1.48)	-15% less (1.18, 0.88%)	High:					
Sporozoite rate per mosquitoes (7).	-1 less (0.28, 0.26%)	-7% less (0.35, 0.21%)	High:					

Discussion

This systematic review and meta-analysis aims to inform governments, policymakers, health professionals, and populations at risk of malaria about the effectiveness and efficacy of longlasting insecticidal nets (LLINs) and evaluate changes in LLIN effectiveness and efficacy compared to pyrethroid-only LLINs. The study also compares the effectiveness of chlorfenapyr and piperonyl butoxide LLINs compared to pyriproxyfen LLINs for malaria control over time. Authors identified 11 RCTs that evaluated effectiveness and efficacy of different long-lasting insecticidal nets (LLINs) as malaria prevention and control among children in Africa. This evidence synthesis adopted GRADE (Grading of Recommendations Assessment, Development and Evaluation) as the method for assessing the quality of a body of evidence and for determining the direction and strength of the resulting recommendations. Included studies compared the performance of pyriproxyfen, chlorfenapyr, and piperonyl butoxide long-lasting insecticidal nets against the pyrethroid-only LLINs.

The study revealed that chlorfenapyr long-lasting insecticidal nets (LLINs) among children in the treatment groups provided significantly better protection against malaria compared to the pyrethroid-only LLINs. On the other hand malaria infection risk reduction among children using the Pyriproxyfen or Piperonyl butoxide LLINs resulted no significant difference compared to the pyrethroid-only LLINs.

More specifically, unlike the Pyriproxyfen or Piperonyl butoxide, the chlorfenapyr long-lasting insecticidal nets (LLINs) provided a significant advantage including reduction in malaria infection, the sporozoites rate and associated anemia compared to the standard pyrethroid-only group. The intervention resulted protection against malaria by reducing the risk of malaria infection by 10%. Besides, the intervention reduced the sporozoite rate by 5% and anemia by 1% as compared to standard or pyrethroid-only. Moreover, this study determined that post intervention effectiveness and efficacy of chlorfenapyr long-lasting insecticidal nets (LLINs) in malaria infection risk reduction in children over different durations (6, 12, 18, 24, and 36 months) was reduced by 1% as compared to the standard or control of the pyrethroid-only group.

Evidence shows that prevention and reduction of Malaria transmission can be done by vector control strategies which include insecticide-treated mosquito nets (74). Bed nets treated with an insecticide are believed to be much more protective than untreated nets (4). However, we found that not all LLINs- Pyriproxyfen or Piperonyl butoxide LLINs are effective. The finding

is crucial as the vast majority of malaria cases and deaths are found in the WHO African Region and the malaria impact continues to be a global challenge (75).

The reason why some of the LLINs appeared less effective than the standard could be explained in several ways. There is a reason to believe that resistant malaria species can infect children despite the bed nets (74). Outdoor malaria transmission or poor utilization of the net could compromise the effectiveness and efficacy of the LLINs (76). This implies that the distribution of these LLINs should be carefully thought and further studies need to be carried out to uncover the main reasons.

As mosquitoes in many areas are now resistant to Pyriproxyfen or Piperonyl butoxide, nets treated with other active ingredients are needed to control malaria. On the other hand the recent WHO recommendation encourage the use of the new classes of dual ingredient ITNs with different modes of action- Pyrethroid-chlorfenapyr nets combine a pyrethroid and a pyrrole insecticide to enhance the killing effect of the net and Pyrethroid-pyriproxyfen nets combine a pyrethroid with an insect growth regulator (IGR) that disrupts mosquito growth and reproduction[6]. Based on our study the chlorfenapyr long-lasting insecticidal nets (LLINs) can still be considered.

Evolutionary theory reveals widespread resistance against insecticides, particularly pyrethroids, which were once used in bed nets to kill mosquitoes. This resistance was first detected in Côte d'Ivoire in 1993 and is now widespread throughout the region (74).

Some net products use piperonyl butoxide (PBO) in combination with pyrethroid insecticide to manage resistance, but the WHO does not consider these nets effective tools (4)

The WHO has released recommendations for two new insecticide-treated nets: Pyrethroidchlorfenapyr nets, which combine pyrethroid and chlorfenapyr insecticides to enhance net killing, and Pyrethroid-pyriproxyfen nets, which use a pyrethroid and an insect growth regulator to disrupt mosquito growth and reproduction.

The World Health Organization (WHO) has issued a strong recommendation for the use of pyrethroid-chlorfenapyr ITNs over pyrethroid-only nets to prevent malaria in adults and children in areas with pyrethroid resistance. However, the WHO has also issued a conditional recommendation for the use of pyrethroid-chlorfenapyr ITNs instead of pyrethroid-PBO nets. Additionally, the WHO has issued a conditional recommendation against the use of pyrethroid-pyriproxyfen nets over pyrethroid-PBO nets (4). Thus our finding further justify and support the recommendation made by WHO.

The evidence generated found that piperonyl butoxide (PBO) long-lasting insecticidal nets effectively and efficaciously reduce indoor vector density, entomological inoculation rate, and sporozoite rate of malaria parasites compared to Pyriproxyfen (PPF) LLINs, but no significant difference was found in malaria infection reduction among children who use piperonyl butoxide (PBO) versus Pyriproxyfen (PPF) long-lasting insecticidal nets in Africa. These findings are strongly supported by previous study done revealed that in highly pyrethroid-resistant areas, unwashed pyrethroid-PBO nets led to higher mosquito mortality compared to unwashed standard-LLINs (risk ratio (RR) 1.84, 95% CI 1.60 to 2.11; 14,620 mosquitoes, 5 trials, 9 comparisons; high-certainty evidence) and lower blood feeding success (RR 0.60, 95% CI 0.50 to 0.71; 14,000 mosquitoes, 4 trials, 8 comparisons; high-certainty evidence)(77).

The study found that chlorfenapyr (CFP) long-lasting insecticidal nets (LLINs) are highly effective and superiorly efficacious in reducing malaria infection, case incidence, and anemia among children, as well as reducing mean indoor vector density, mean entomological inoculation rate, and sporozoite rate compared to pyriproxyfen (PPF) long-lasting insecticidal nets (LLINs) in Africa. This is supported by previous evidence sleeping under a Chlorfenapyr-PY LLIN offered superior protection against malaria infection (12). The U.S. President's Malaria Initiative, one of its five intervention is to scale up access to and use of Long- lasting insecticide-treated nets in 27 countries in sub-Saharan Africa (78). Thus this finding may inform the selection of types of LLITNs and the need to focus on monitoring.

Sahel Malaria Elimination Initiative (SaME Initiative)-aim to accelerate towards the attainment of malaria elimination goals by 2030 in the Sub-region (79). This could be realized when latest evidences are considered and this study could serve that and help planners to effectively base their plan on evidence like both CFP & PBO effectively and efficaciously reduce malaria infection, case incidence, and anemia among children, indoor vector density, entomological incubation rate, and sporozoite rate reduction in Africa.

Conclusion

The adopted GRADE (Grading of Recommendations Assessment, Development and Evaluation) as the method for assessing the quality of a body of evidence and for determining the direction and strength of the resulting recommendations. Critical appraisal of individual randomized control trials revealed that 100% of the studies scored high quality, and Cochrane methodology was used to assess the risk of bias and evaluate evidence quality, which was graded as high. This research provides a very good indication of the likely effect. The likelihood that the effect will be substantially different is low.

This generated evidence was evaluated the effectiveness and efficacy of pyriproxyfen, chlorfenapyr, and piperonyl butoxide long-lasting insecticidal nets against the pyrethroid-only LLINs.

This study found that PYR-only LLINs (control arm) had higher pooled prevalence of malaria infection, case incidence, anemia, mean indoor vector density, inoculation rate, and sporozoite rate as compared to intervention group (PPF, CFP, and PBO LLINs

The evidence generated from this meta-analysis reveals that pyriproxyfen (PPF) long-lasting insecticidal nets (LLINs) have no significant difference in malaria infection, case incidence, or anemia reduction among children as compared to pyrethroid-only LLINs. However, this study found that Pyriproxyfen (PPF) LLINs effectively and efficaciously reduce indoor vector density, entomological inoculationrate, and sporozoite rate of malaria parasites compared to pyrethroid-only LLINs.

The study found that chlorfenapyr (CFP) and piperonyl butoxide (PBO) long-lasting insecticidal nets (LLINs) are highly effective and efficacious in reducing malaria infection, case incidence, and anaemia among children, as well as reducing indoor vector density, inoculation rate, and sporozoite rate in Africa as compared to pyrethroid-only LLINs.

This study also evaluated the effectiveness and efficacy of chlorfenapyr, and piperonyl butoxide long-lasting insecticidal nets compared to pyriproxyfen LLINs.

The evidence generated found that piperonyl butoxide (PBO) long-lasting insecticidal nets effectively and efficaciously reduce indoor vector density, entomological inoculation rate, and sporozoite rate of malaria parasites compared to Pyriproxyfen (PPF) LLINs, but no significant difference was found in malaria infection reduction among children who use piperonyl butoxide (PBO) versus Pyriproxyfen (PPF) long-lasting insecticidal nets in Africa.

The study found that chlorfenapyr (CFP) long-lasting insecticidal nets (LLINs) are highly effective and superiorly efficacious in reducing malaria infection, case incidence, and anemia among children, as well as reducing mean indoor vector density, mean entomological inoculation rate, and sporozoite rate compared to pyriproxyfen (PPF) long-lasting insecticidal nets (LLINs) in Africa.

Recommendation and policy implication

In conclusion this study found that PYR-only LLINs (control arm) had higher pooled prevalence of malaria infection, case incidence, anemia, mean indoor vector density, inoculation rate, and sporozoite rate as compared to intervention group (PPF, CFP, and PBO) LLINs. This research provides a very good indication of the likely effect. The likelihood that the effect will be substantially different is low. Therefore, policymakers and health planners should give a great deal of emphasis on addressing the effectiveness, efficacy, and resistance management of long-lasting insecticidal nets (LLINs) as part of their current public health agenda to eliminate malaria by 2030.

Policymakers and health planners should prioritizing the effectiveness of long-lasting insecticidal nets (LLINs) in malaria prevention strategies, particularly for vulnerable populations, and resistance management strategies to maintain their efficacy in resource-limited countries.

Policymakers and health planners should give a great deal of emphasis on addressing the effectiveness, efficacy, and resistance management of long-lasting insecticidal nets (LLINs) as part of their current public health agenda to eliminate malaria by 2030.

Policymakers and health planners should prioritize evidence-based effectiveness and efficacy of long-lasting insecticidal nets (LLINs) for malaria control strategies particularly for vulnerable populations, and resistance management strategies to maintain their efficacy in resource-limited countries.

The policy recommendation based on this study is that net re-distribution cycles should be aligned with the lifespan of long-lasting insecticidal nets (LLINs) to maintain maximum coverage and impact, even though usage was low in this study.

Policymakers should replace pyrethroid-only long-lasting insecticidal nets with chlorfenapyr or piperonyl butoxide long-lasting insecticidal combinations and achieve universal access to more effective and efficacious long-lasting insecticidal nets preventing malaria.

For researchers- the finding may spark a number of research questions including the factors that leads to the resistance and the net effect introduced due to the resistance

Future research should focus on evaluating the effectiveness of pyriproxyfen long-lasting insecticidal nets as compared to chlorfenapyr and piperonyl butoxide long-lasting insecticidal nets in more realistic field conditions to better understand their true efficacy against mosquitoes.

Competing interests

The authors have no competing interests to declare.

Funding

This study did not receive any specific grants from funding agencies in the public,

commercial, or not-for-profit sectors.

Ethical approval and consent to participate

Not applicable.

Acknowledgement

Our acknowledgement goes to the authors of the primary studies included in this study.

Author contributions

DBD conceptualized, designed, and drafted the manuscript. DBD and GFH performed article search, data extraction, and quality assessment. DBD and FTT conducted data analysis and wrote the manuscript.TD and FTT have reviewed the manuscript. All authors read, reviewed, and approved the final manuscript.

Availability of data and materials

All data generated or analyzed during this study are included in this article and its supplementary information files.

Reference

1. Bhatt S, Weiss D, Cameron E, Bisanzio D, Mappin B, Dalrymple U, et al. The effect of malaria control on Plasmodium falciparum in Africa between 2000 and 2015. Nature. 2015;526(7572):207-11.

2. Maiteki-Sebuguzi C, Gonahasa S, Kamya MR, Katureebe A, Bagala I, Lynd A, et al. Effect of long-lasting insecticidal nets with and without piperonyl butoxide on malaria indicators in Uganda (LLINEUP): final results of a cluster-randomised trial embedded in a national distribution campaign. The Lancet Infectious diseases. 2023;23(2):247-58.

3. Organization WH. World malaria report 2022. Geneva: World Health Organization; 2022. Licence: CC BY-NC-SA 3.0 IGO. accessed 3–1–2023). <u>https://www</u>. who. int/teams/global-malaria-programme

4. Organization WH. WHO guidelines for malaria, 14 March 2023. World Health Organization; 2023.

5. Yovogan B, Sovi A, Djènontin A, Adoha CJ, Akinro B, Accrombessi M, et al. The impact of pyrethroid-pyriproxyfen and pyrethroid-chlorfenapyr long-lasting insecticidal nets on density of primary malaria vectors Anopheles gambiae ss and Anopheles coluzzii in Benin: a secondary analysis of a cluster randomised controlled trial. Parasites & Vectors. 2024;17(1):7.

medRxiv preprint doi: https://doi.org/10.1101/2024.07.31.24311306; this version posted August 1, 2024. The copyright holder for this preprint (which was not certified by peer review) is the author/funder, who has granted medRxiv a license to display the preprint in perpetuity.

perpetuity. It is made available under a CC-BY 4.0 International license .

6. Protopopoff N, Mosha JF, Messenger LA, Lukole E, Charlwood JD, Wright A, et al. Effectiveness of piperonyl butoxide and pyrethroid-treated long-lasting insecticidal nets (LLINs) versus pyrethroid-only LLINs with and without indoor residual spray against malaria infection: third year results of a cluster, randomised controlled, two-by-two factorial design trial in Tanzania. Malaria Journal. 2023;22(1):294.

7. Adoha CJ, Sovi A, Yovogan B, Akinro B, Accrombessi M, Dangbénon E, et al. Efficacy of Pyrethroid–Pyriproxyfen and Pyrethroid–Chlorfenapyr Long-Lasting Insecticidal Nets (LLINs) for the Control of Non-Anopheles Mosquitoes: Secondary Analysis from a Cluster Randomised Controlled Trial (cRCT). Insects. 2023;14(5):417.

8. Matowo NS, Kulkarni MA, Messenger LA, Jumanne M, Martin J, Mallya E, et al. Differential impact of dual-active ingredient long-lasting insecticidal nets on primary malaria vectors: a secondary analysis of a 3-year, single-blind, cluster-randomised controlled trial in rural Tanzania. The Lancet Planetary Health. 2023;7(5):e370-e80.

9. Cisse MBM, Sangare D, Oxborough RM, Dicko A, Dengela D, Sadou A, et al. A village level cluster-randomized entomological evaluation of combination long-lasting insecticidal nets containing pyrethroid plus PBO synergist in Southern Mali. Malaria Journal. 2017;16(1):477.

10. Accrombessi M, Cook J, Dangbenon E, Yovogan B, Akpovi H, Sovi A, et al. Efficacy of pyriproxyfen-pyrethroid long-lasting insecticidal nets (LLINs) and chlorfenapyr-pyrethroid LLINs compared with pyrethroid-only LLINs for malaria control in Benin: a cluster-randomised, superiority trial. Lancet (London, England). 2023;401(10375):435-46.

11. Accrombessi M, Cook J, Dangbenon E, Sovi A, Yovogan B, Assongba L, et al. Effectiveness of pyriproxyfen-pyrethroid and chlorfenapyr-pyrethroid long-lasting insecticidal nets (LLINs) compared with pyrethroid-only LLINs for malaria control in the third year post-distribution: a secondary analysis of a cluster-randomised controlled trial in Benin. The Lancet Infectious Diseases. 2024.

12. Lukole E, Cook J, Mosha JF, Mallya E, Aziz T, Kulkarni MA, et al. Impact of textile durability on the efficacy of three types of dual-active-ingredient long-lasting insecticidal nets: A secondary analysis on malaria prevalence and incidence from a cluster-randomized trial in north-west Tanzania. 2024.

13. Barker TH, Stone JC, Hasanoff S, Price C, Kabaghe A, Munn Z. Effectiveness of dual active ingredient insecticide-treated nets in preventing malaria: A systematic review and meta-analysis. Plos one. 2023;18(8):e0289469.

14. Higgins JP. Cochrane handbook for systematic reviews of interventions version 6.2. The Cochrane Database of Systematic Reviews. 2021.

15. Guyatt G, Oxman AD, Akl EA, Kunz R, Vist G, Brozek J, et al. GRADE guidelines: 1. Introduction— GRADE evidence profiles and summary of findings tables. Journal of Clinical Epidemiology. 2011;64(4):383-94.

16. Mosha JF, Kulkarni MA, Lukole E, Matowo NS, Pitt C, Messenger LA, et al. Effectiveness and cost-effectiveness against malaria of three types of dual-active-ingredient long-lasting insecticidal nets (LLINs) compared with pyrethroid-only LLINs in Tanzania: a four-arm, cluster-randomised trial. Lancet (London, England). 2022;399(10331):1227-41.

17. Page MJ, McKenzie JE, Bossuyt PM, Boutron I, Hoffmann TC, Mulrow CD, et al. Updating guidance for reporting systematic reviews: development of the PRISMA 2020 statement. Journal of Clinical Epidemiology. 2021;134:103-12.

18. Higgins JP, Thompson SG, Deeks JJ, Altman DG. Measuring inconsistency in meta-analyses. Bmj. 2003;327(7414):557-60.

19. Barker TH, Stone JC, Sears K, Klugar M, Tufanaru C, Leonardi-Bee J, et al. The revised JBI critical appraisal tool for the assessment of risk of bias for randomized controlled trials. JBI evidence synthesis. 2023;21(3):494-506.

20. Lin L, Chu H. Quantifying publication bias in meta-analysis. Biometrics. 2018;74(3):785-94.

21. Duval S, Tweedie R. A nonparametric "trim and fill" method of accounting for publication bias in meta-analysis. Journal of the american statistical association. 2000;95(449):89-98.

22. Egger M, Smith GD, Schneider M, Minder C. Bias in meta-analysis detected by a simple, graphical test. bmj. 1997;315(7109):629-34.

Harbord RM, Egger M, Sterne JA. A modified test for small-study effects in meta-analyses of 23. controlled trials with binary endpoints. Statistics in Medicine. 2006;25(20):3443-57.

24. Rosenthal R. Meta-analysis: a review. Psychosomatic medicine. 1991;53(3):247-71.

25. Dijkers M. Introducing GRADE: a systematic approach to rating evidence in systematic reviews and to guideline development. KT Update. 2013;1(5):1-9.

Messenger LA, Matowo NS, Cross CL, Jumanne M, Portwood NM, Martin J, et al. Effects of 26. next-generation, dual-active-ingredient, long-lasting insecticidal net deployment on insecticide resistance in malaria vectors in Tanzania: an analysis of a 3-year, cluster-randomised controlled trial. The Lancet Planetary Health. 2023;7(8):e673-e83.

Minakawa N, Kongere JO, Sonye GO, Lutiali PA, Awuor B, Kawada H, et al. Long-Lasting 27. Insecticidal Nets Incorporating Piperonyl Butoxide Reduce the Risk of Malaria in Children in Western Kenya: A Cluster Randomized Controlled Trial. The American journal of tropical medicine and hygiene. 2021;105(2):461-71.

28. Mosha JF, Matowo NS, Kulkarni MA, Messenger LA, Lukole E, Mallya E, et al. Effectiveness of long-lasting insecticidal nets with pyriproxyfen-pyrethroid, chlorfenapyr-pyrethroid, or piperonyl butoxide-pyrethroid versus pyrethroid only against malaria in Tanzania: final-year results of a fourarm, single-blind, cluster-randomised trial. The Lancet Infectious diseases. 2024;24(1):87-97.

Protopopoff N, Mosha JF, Lukole E, Charlwood JD, Wright A, Mwalimu CD, et al. Effectiveness 29. of a long-lasting piperonyl butoxide-treated insecticidal net and indoor residual spray interventions, separately and together, against malaria transmitted by pyrethroid-resistant mosquitoes: a cluster, randomised controlled, two-by-two factorial design trial. Lancet (London, England). 2018;391(10130):1577-88.

30. Staedke SG, Gonahasa S, Dorsey G, Kamya MR, Maiteki-Sebuguzi C, Lynd A, et al. Effect of long-lasting insecticidal nets with and without piperonyl butoxide on malaria indicators in Uganda (LLINEUP): a pragmatic, cluster-randomised trial embedded in a national LLIN distribution campaign. Lancet (London, England). 2020;395(10232):1292-303.

31. Bhatt RM, Sharma SN, Uragayala S, Dash AP, Kamaraju R. Effectiveness and durability of Interceptor[®] long-lasting insecticidal nets in a malaria endemic area of central India. Malaria Journal. 2012;11:189.

Brake S, Gomez-Maldonado D, Hummel M, Zohdy S, Peresin MS. Understanding the current 32. state-of-the-art of long-lasting insecticide nets and potential for sustainable alternatives. Current Research in Parasitology & Vector-borne Diseases. 2022;2:100101.

33. Chaumeau V, Kajeechiwa L, Kulabkeeree T, Sawasdichai S, Haohankhunnatham W, Inta A, et al. Outdoor residual spraying for malaria vector-control in Kayin (Karen) state, Myanmar: A cluster randomized controlled trial. PLoS One. 2022;17(9):e0274320.

Chisanga B, Bulte E, Kassie M, Mutero C, Masaninga F, Sangoro OP. The economic impacts of 34. house screening against malaria transmission: Experimental evidence from eastern Zambia. Social Science & Medicine (1982). 2023;321:115778.

Corbel V, Akogbeto M, Damien GB, Djenontin A, Chandre F, Rogier C, et al. Combination of 35. malaria vector control interventions in pyrethroid resistance area in Benin: a cluster randomised controlled trial. The Lancet Infectious diseases. 2012;12(8):617-26.

36. Deressa W, Loha E, Balkew M, Hailu A, Gari T, Kenea O, et al. Combining long-lasting insecticidal nets and indoor residual spraying for malaria prevention in Ethiopia: study protocol for a cluster randomized controlled trial. Trials. 2016;17:20.

37. Deressa W, Yihdego YY, Kebede Z, Batisso E, Tekalegne A, Dagne GA. Effect of combining mosquito repellent and insecticide treated net on malaria prevalence in Southern Ethiopia: a clusterrandomised trial. Parasites & Vectors. 2014;7:132.

38. Djènontin A, Alfa D, Bouraima A, Soares C, Dahounto A, Cornélie S, et al. Durability of the deltamethrin-treated polypropylene long-lasting net LifeNet® in a pyrethroid resistance area in south western Benin: A phase III trial. PLoS One. 2023;18(9):e0291755.

39. Feachem RGA, Chen I, Akbari O, Bertozzi-Villa A, Bhatt S, Binka F, et al. Malaria eradication within a generation: ambitious, achievable, and necessary. The Lancet. 2019;394(10203):1056-112.

40. Gichuki PM, Kamau L, Njagi K, Karoki S, Muigai N, Matoke-Muhia D, et al. Bioefficacy and durability of Olyset([®]) Plus, a permethrin and piperonyl butoxide-treated insecticidal net in a 3-year long trial in Kenya. Infect Dis Poverty. 2021;10(1):135.

Giesbrecht D, Belleh TG, Pontarollo J, Hinneh VS, Pratt O, Kamal S, et al. Durable wall lining for 41. malaria control in Liberia: results of a cluster randomized trial. Malaria Journal. 2023;22(1):15.

42. Hill N, Zhou HN, Wang P, Guo X, Carneiro I, Moore SJ. A household randomized, controlled trial of the efficacy of 0.03% transfluthrin coils alone and in combination with long-lasting insecticidal nets on the incidence of Plasmodium falciparum and Plasmodium vivax malaria in Western Yunnan Province, China. Malaria Journal. 2014;13:208.

43. Kenea O, Balkew M, Tekie H, Deressa W, Loha E, Lindtjørn B, et al. Impact of combining indoor residual spraying and long-lasting insecticidal nets on Anopheles arabiensis in Ethiopia: results from a cluster randomized controlled trial. Malaria Journal. 2019;18(1):182.

Loha E, Deressa W, Gari T, Balkew M, Kenea O, Solomon T, et al. Long-lasting insecticidal nets 44. and indoor residual spraying may not be sufficient to eliminate malaria in a low malaria incidence area: results from a cluster randomized controlled trial in Ethiopia. Malaria Journal. 2019;18(1):141.

45. Lorenz LM, Bradley J, Yukich J, Massue DJ, Mageni Mboma Z, Pigeon O, et al. Comparative functional survival and equivalent annual cost of 3 long-lasting insecticidal net (LLIN) products in Tanzania: A randomised trial with 3-year follow up. PLoS Medicine. 2020;17(9):e1003248.

46. Martin JL, Messenger LA, Mosha FW, Lukole E, Mosha JF, Kulkarni M, et al. Durability of three types of dual active ingredient long-lasting insecticidal net compared to a pyrethroid-only LLIN in Tanzania: methodology for a prospective cohort study nested in a cluster randomized controlled trial. Malaria Journal. 2022;21(1):96.

47. Matowo J, Weetman D, Pignatelli P, Wright A, Charlwood JD, Kaaya R, et al. Expression of pyrethroid metabolizing P450 enzymes characterizes highly resistant Anopheles vector species targeted by successful deployment of PBO-treated bednets in Tanzania. PLoS One. 2022;17(1):e0249440.

Mawejje HD, Weetman D, Epstein A, Lynd A, Opigo J, Maiteki-Sebuguzi C, et al. Characterizing 48. pyrethroid resistance and mechanisms in Anopheles gambiae (s.s.) and Anopheles arabiensis from 11 districts in Uganda. Current Research in Parasitology & Vector-borne Diseases. 2023;3:100106.

49. Mpangala KR, Halasa-Rappel YA, Mohamed MS, Mnzava RC, Mkuza KJ, Mangesho PE, et al. On the cost-effectiveness of insecticide-treated wall liner and indoor residual spraying as additions to insecticide treated bed nets to prevent malaria: findings from cluster randomized trials in Tanzania. BMC Public Health. 2021;21(1):1666.

Mtove G, Mugasa JP, Messenger LA, Malima RC, Mangesho P, Magogo F, et al. The 50. effectiveness of non-pyrethroid insecticide-treated durable wall lining to control malaria in rural Tanzania: study protocol for a two-armed cluster randomized trial. BMC Public Health. 2016;16:633.

51. Ngufor C, Fongnikin A, Fagbohoun J, Agbevo A, Syme T, Ahoga J, et al. Evaluating the attrition, fabric integrity and insecticidal durability of two dual active ingredient nets (Interceptor(®) G2 and Royal([®]) Guard): methodology for a prospective study embedded in a cluster randomized controlled trial in Benin. Malaria Journal. 2023;22(1):276.

Ngufor C, Govoetchan R, Fongnikin A, Hueha C, Ahoga J, Syme T, et al. Community evaluation 52. of VECTRON[™] T500, a broflanilide insecticide, for indoor residual spraying for malaria vector control in central Benin; a two arm non-inferiority cluster randomised trial. Sci Rep. 2023;13(1):17852.

Ntuku H, Smith-Gueye C, Scott V, Njau J, Whittemore B, Zelman B, et al. Cost and cost 53. effectiveness of reactive case detection (RACD), reactive focal mass drug administration (rfMDA) and reactive focal vector control (RAVC) to reduce malaria in the low endemic setting of Namibia: an

analysis alongside a 2×2 factorial design cluster randomised controlled trial. BMJ Open. 2022;12(6):e049050.

Pinder M, Jawara M, Jarju LB, Salami K, Jeffries D, Adiamoh M, et al. Efficacy of indoor residual 54. spraying with dichlorodiphenyltrichloroethane against malaria in Gambian communities with high usage of long-lasting insecticidal mosquito nets: a cluster-randomised controlled trial. Lancet (London, England). 2015;385(9976):1436-46.

55. Protopopoff N, Wright A, West PA, Tigererwa R, Mosha FW, Kisinza W, et al. Combination of Insecticide Treated Nets and Indoor Residual Spraying in Northern Tanzania Provides Additional Reduction in Vector Population Density and Malaria Transmission Rates Compared to Insecticide Treated Nets Alone: A Randomised Control Trial. PLoS One. 2015;10(11):e0142671.

56. Sagna AB, Zéla L, Ouedraogo COW, Pooda SH, Porciani A, Furnival-Adams J, et al. Ivermectin as a novel malaria control tool: Getting ahead of the resistance curse. Acta Tropica. 2023;245:106973. 57. Sagnon N, Pinder M, Tchicaya EF, Tiono AB, Faragher B, Ranson H, et al. To assess whether addition of pyriproxyfen to long-lasting insecticidal mosquito nets increases their durability compared to standard long-lasting insecticidal mosquito nets: study protocol for a randomised controlled trial. Trials. 2015;16:195.

58. Sangoro O, Turner E, Simfukwe E, Miller JE, Moore SJ. A cluster-randomized controlled trial to assess the effectiveness of using 15% DEET topical repellent with long-lasting insecticidal nets (LLINs) compared to a placebo lotion on malaria transmission. Malaria Journal. 2014;13:324.

Sluydts V, Durnez L, Heng S, Gryseels C, Canier L, Kim S, et al. Efficacy of topical mosquito 59. repellent (picaridin) plus long-lasting insecticidal nets versus long-lasting insecticidal nets alone for control of malaria: a cluster randomised controlled trial. The Lancet Infectious diseases. 2016;16(10):1169-77.

60. Sternberg ED, Cook J, Ahoua Alou LP, Aoura CJ, Assi SB, Doudou DT, et al. Evaluating the impact of screening plus eave tubes on malaria transmission compared to current best practice in central Côte d'Ivoire: a two armed cluster randomized controlled trial. BMC Public Health. 2018;18(1):894.

Tiono AB, Ouédraogo A, Ouattara D, Bougouma EC, Coulibaly S, Diarra A, et al. Efficacy of 61. Olyset Duo, a bednet containing pyriproxyfen and permethrin, versus a permethrin-only net against clinical malaria in an area with highly pyrethroid-resistant vectors in rural Burkina Faso: a clusterrandomised controlled trial. Lancet (London, England). 2018;392(10147):569-80.

62. Tiono AB, Ouédraogo A, Ouattara D, Bougouma EC, Coulibaly S, Diarra A, et al. Efficacy of Olyset Duo, a bednet containing pyriproxyfen and permethrin, versus a permethrin-only net against clinical malaria in an area with highly pyrethroid-resistant vectors in rural Burkina Faso: a clusterrandomised controlled trial. The Lancet. 2018;392(10147):569-80.

63. Tiono AB, Pinder M, N'Fale S, Faragher B, Smith T, Silkey M, et al. The AvecNet Trial to assess whether addition of pyriproxyfen, an insect juvenile hormone mimic, to long-lasting insecticidal mosquito nets provides additional protection against clinical malaria over current best practice in an area with pyrethroid-resistant vectors in rural Burkina Faso: study protocol for a randomised controlled trial. Trials. 2015;16:113.

64. Toé KH, Mechan F, Tangena JA, Morris M, Solino J, Tchicaya EFS, et al. Assessing the impact of the addition of pyriproxyfen on the durability of permethrin-treated bed nets in Burkina Faso: a compound-randomized controlled trial. Malaria Journal. 2019;18(1):383.

Tungu PK, Michael E, Sudi W, Kisinza WW, Rowland M. Efficacy of interceptor® G2, a long-65. lasting insecticide mixture net treated with chlorfenapyr and alpha-cypermethrin against Anopheles funestus: experimental hut trials in north-eastern Tanzania. Malaria Journal. 2021;20(1):180.

Vontas J, Moore S, Kleinschmidt I, Ranson H, Lindsay S, Lengeler C, et al. Framework for rapid 66. assessment and adoption of new vector control tools. Trends in Parasitology. 2014;30(4):191-204.

Wagman JM, Varela K, Zulliger R, Saifodine A, Muthoni R, Magesa S, et al. Reduced exposure 67. to malaria vectors following indoor residual spraying of pirimiphos-methyl in a high-burden district of rural Mozambique with high ownership of long-lasting insecticidal nets: entomological surveillance results from a cluster-randomized trial. Malaria Journal. 2021;20(1):54.

68. West PA, Protopopoff N, Wright A, Kivaju Z, Tigererwa R, Mosha FW, et al. Indoor residual spraying in combination with insecticide-treated nets compared to insecticide-treated nets alone for protection against malaria: a cluster randomised trial in Tanzania. PLoS Medicine. 2014;11(4):e1001630.

69. West PA, Protopopoff N, Wright A, Kivaju Z, Tigererwa R, Mosha FW, et al. Enhanced protection against malaria by indoor residual spraying in addition to insecticide treated nets: is it dependent on transmission intensity or net usage? PLoS One. 2015;10(3):e0115661.

Wolie RZ, Koffi AA, Ayuk-Taylor L, Alou LPA, Sternberg ED, N'Nan-Alla O, et al. Entomological 70. indicators of malaria transmission prior to a cluster-randomized controlled trial of a 'lethal house lure' intervention in central Côte d'Ivoire. Malaria Journal. 2022;21(1):188.

71. Yovogan B, Adoha CJ, Akinro B, Accrombessi M, Dangbénon E, Sidick A, et al. Field performance of three mosquito collection methods for assessing the entomological efficacy of dualactive ingredient long-lasting insecticidal nets. Sci Rep. 2023;13(1):12263.

Yovogan B, Sovi A, Padonou GG, Adoha CJ, Akinro B, Chitou S, et al. Pre-intervention 72. characteristics of the mosquito species in Benin in preparation for a randomized controlled trial assessing the efficacy of dual active-ingredient long-lasting insecticidal nets for controlling insecticideresistant malaria vectors. PLoS One. 2021;16(5):e0251742.

73. Yukich JO, Hutchinson P, Candrinho B, Butts J, Murimirgua F, Eisele TP, et al. Ideational factors and their association with insecticide treated net use in Magoe District, Mozambigue. Malaria Journal. 2022;21(1):387.

Lindsay SW, Thomas MB, Kleinschmidt I. Threats to the effectiveness of insecticide-treated 74. bednets for malaria control: thinking beyond insecticide resistance. The Lancet Global Health. 2021;9(9):e1325-e31.

75. Nkumama IN, O'meara WP, Osier FH. Changes in malaria epidemiology in Africa and new challenges for elimination. Trends in parasitology. 2017;33(2):128-40.

Mboma ZM, Festo C, Lorenz LM, Massue DJ, Kisinza WN, Bradley J, et al. The consequences of 76. declining population access to insecticide-treated nets (ITNs) on net use patterns and physical degradation of nets after 22 months of ownership. Malaria Journal. 2021;20:1-13.

Gleave K, Lissenden N, Chaplin M, Choi L, Ranson H. Piperonyl butoxide (PBO) combined with 77. pyrethroids in insecticide-treated nets to prevent malaria in Africa. Cochrane Database of Systematic Reviews. 2021(5).

Oxborough RM. Trends in US President's Malaria Initiative-funded indoor residual spray 78. coverage and insecticide choice in sub-Saharan Africa (2008–2015): urgent need for affordable, longlasting insecticides. Malaria Journal. 2016;15(1):146.

79. Balakrishnan VS. A new strategy is required for malaria elimination in Africa. The Lancet Infectious Diseases. 2022;22(2):170-1.