1	Overview of effects of motor learning strategies in neurological and geriatric
2	populations: a systematic mapping review
3	Running head: Motor learning strategies in neurological and geriatric populations
4	
5	Li-Juan Jie PhD, ^{1*} Melanie Kleynen PhD, ^{1*} Guus Rothuizen MSc, ¹ Elmar Kal PhD, ^{2,3}
6	Andreas Rothgangel PhD, ¹ Susy Braun PhD ¹
7	
8	¹ Research Centre for Nutrition, Lifestyle and Exercise, School of Physiotherapy, Zuyd University of
9	Applied Sciences, Faculty of Health, Heerlen, The Netherlands
10	² College of Health, Medicine and Life Sciences, Brunel University London, UK
11	³ Centre for Cognitive Neuroscience, Brunel University London, UK
12	
13	
14	
15	
16	
17	
18	
19 20	Acknowledgements: We thank Rachel Slangen for her time and expertise in the risk of bias
20 21	assessment. Furthermore, we also want to show our gratitude to Ciaran Apolo and Jorg van Beek, who helped us extract the data from all the papers during the screening process.
22	who helped us extract the data from all the papers during the screening process.
23	Statement: During the preparation of this work, the authors used the assistance of an AI language
24	model provided by OpenAI, known as ChatGPT, to refine writing. After using this tool, the author(s)
25	thoroughly reviewed and edited the content as needed and take full responsibility for the accuracy
26	and integrity of the public.
27	
28	This study was funded by Regieorgaan SIA (Dutch Organization for Scientific Research Applied
29	Research Fund) under grant number RAAK.PUB09.001. The funding source had no involvement in
30	the execution of the study or the analysis of the data. The manuscript was registered at international
31	platform of registered systematic review and meta-analysis protocols (INPLASY202430056).
32	
33	The authors declare no conflict of interest.
34	
35	Corresponding author: Li-Juan Jie, Nieuw Eyckholt 300, 6419 DJ Heerlen, 045 400 6060, Li-
36	Juan.Jie@zuyd.nl
37	
38 20	* Li-Juan Jie and Melanie Kleynen have contributed equally to this work.
39	

40 Abstract

Introduction: Motor learning plays a central role in neurological and geriatric rehabilitation. The wide range of motor learning strategies and increase in evidence can make it difficult to make informed decisions about the use of motor learning strategies in practice. This review's aim was to provide a broad overview of the current state of research regarding the effects of seven commonly used motor learning strategies to improve functional tasks within older neurological and geriatric populations.
Method: A systematic mapping review of randomised controlled trials was conducted regarding the

effectiveness of seven motor learning strategies – errorless learning, analogy learning, observational learning, trial-and-error learning, dual-task learning, discovery learning, and movement imagery – within the geriatric and neurological population. PubMed, CINAHL, and Embase databases were searched. The Risk of Bias 2 tool was used to assess bias; additionally, papers underwent screening for sample size justification.

Results: Eighty-seven articles were included. Identified articles regarding the effects of the targeted motor learning strategies started around the year 2000 and mainly emerged since 2010. Eight different populations were included, e.g. Parkinson's, and stroke. Studies were not equally balanced across the motor learning strategies or target groups and overall showed a moderate to high risk of bias. Positive trends regarding effects were observed for dual-tasking, observational learning and movement imagery.

58 Conclusions: The findings show a skewed distribution of studies across motor learning interventions, 59 which have been researched within a variety of populations. Methodological shortcomings make it 60 difficult to draw firm conclusions regarding the effectiveness of motor learning strategies. Future 61 researchers are strongly advised to follow guidelines that aid in maintaining methodological quality. 62 Moreover, alternative designs fitting the complex practice situation should be considered.

63

Keywords: Motor learning, systematic review, mapping review, errorless learning, analogy learning,
 observational learning, trial-and-error learning, dual-task learning, discovery learning, and movement
 imagery.

67

68 Motor learning - defined as a relatively permanent change in performance or behaviour¹ - plays a 69 central role in the rehabilitation of neurological and geriatric rehabilitation.²⁻⁴ Healthcare professionals, 70 such as physical and occupational therapists, support patients to acquire or relearn a broad range of 71 different motor skills, e.g. walking or reaching, to help them regain independence in activities of daily living (ADLs).¹⁻⁴ Certain general principles of skill training, like the frequency and specificity of 72 73 practice and number of repetitions, are now widely recognised as being crucial to effective 74 rehabilitation. In the last two decades, evidence has accumulated to suggest that how skills are taught 75 may also be of relevance, ^{5,6} and guidelines now recommend incorporating motor learning strategies 76 (e.g. implicit and explicit motor learning) into treatment approaches to improve rehabilitation success.⁷ 77 However, in many cases, there remains a lack of clear guidance on how different motor learning 78 strategies can best be incorporated (and which can best be used for whom).⁷⁻⁹ The vast variety of 79 motor learning strategies from which health care professionals can choose, together with the rapid 80 growth in publications and lack of overview of the effectiveness of these different strategies make it 81 challenging to make informed decisions regarding the appropriate treatment approach and motor 82 learning strategies. Further, many healthcare professionals seem to acquire novel knowledge 83 unsystematically and in a fragmented manner.9,10

84 In order to support clinicians' decision-making and aid evidence-based implementation of motor 85 learning strategies in their clinical practice, Kleynen and colleagues¹¹ developed a practical framework 86 based on the broad distinction between conscious and non-conscious attributes of the motor learning 87 process. This distinction proposes that implicit motor learning targets more non-conscious attributes 88 of the motor learning process, whereas explicit motor learning targets more conscious attributes of the motor learning process.^{12,13} The framework includes seven common motor learning strategies, which 89 90 have been categorised as promoting more implicit or explicit motor learning: errorless learning, dual-91 task learning, analogy learning, discovery learning, observational learning, movement imagery, and 92 trial-and-error learning.^{11,14} The framework was informed by practice-based evidence from experts in 93 different fields (e.g. researchers, health care professionals) as well as by research results that 94 underpin these different learning strategies' working mechanisms. Currently, most evidence regarding 95 the effectiveness of more implicit and explicit forms of motor learning is based on studies using 96 laboratory tasks, e.g. Kal et al.¹⁵ To support healthcare professionals in making informed decisions

97 about the use of the seven motor learning strategies, more insight into their effectiveness in functional98 tasks is needed.

99

100 Systematic reviews potentially provide therapists with an accessible overview of available evidence to 101 support their decision-making process. However, these reviews are often limited to a single motor 102 learning strategy (e.g. errorless learning) within specific target populations (e.g. pathology- or 103 disease-based), and focus on a single measurement outcome as to allow data pooling or synthesis (e.g., see¹⁶⁻¹⁸ 104 for excellent examples). In clinical practice, however, therapists treat various 105 populations with a great variety of motor problems (and thus outcomes), rehabilitation needs, and 106 preferences. Therapists therefore may need to switch between strategies, both within and between 107 patients, to provide an optimal learning environment - but lack clear guidance to base this on as more 108 comprehensive overview of the motor learning literature is lacking. This study's aim was to perform a 109 systematic mapping review of randomised controlled trials (RCTs) to provide a comprehensive 110 overview of the effects across the seven motor learning strategies incorporated in Kleynen et al.'s 111 motor learning framework¹¹ for neurological and geriatric populations. In addition, the content of the 112 interventions is described to gain more insight into how therapists could perform the different 113 strategies in clinical practice.

114

115 Methods

This systematic review was conducted in two parts. The first part consisted of a quantitative analysis and focused on mapping the included studies to gain a quick overview of how many were published per (sub)population and per motor learning strategy over time. The second part included a descriptive analysis of motor learning intervention contents and effects, critically appraised in light of the studies' risk of bias and sample size justification.

121

122 Eligibility criteria

The population included all adults older than 60 and was not restricted to certain disorders. However, to optimise the search strategy, potentially relevant populations were specifically included in the search function (see search strategy). To ensure that the included studies would have direct clinical relevance, these studies' aim should be a performance improvement in a functional movement task.

- 127 We defined a functional task as an activity that individuals perform as part of their daily routine, work,
- 128 hobbies, or rehabilitation program. The control intervention group (comparator) was not predefined.
- 129 The eligibility criteria for the selection of studies are presented in Table 1.
- 130
- 131 *** Table 1, about here ***
- 132

133 Search strategy

Two researchers (LJ, GR) searched the databases PubMed, CINAHL, and Embase for randomised controlled trials using the following combination of key search terms: ageing (older adults) OR neurological diseases (stroke OR parkinson OR dementia) AND motor learning strategies (analogy learning OR errorless learning OR trial and error OR discovery learning OR dual-task learning OR action observation OR mental practice) AND Activities of Daily Living (functional tasks). A detailed overview of the search strategy and the search terms used can be found in Appendix A. Additionally, reference tracking of the included studies was performed to identify additional studies.

141

142 Study selection process

143 Identification and screening of studies

Two researchers (GR, LJ) independently screened all retrieved articles from the databases based on the title, abstract, and keywords. After screening, the same two researchers obtained and assessed the full text of eligible articles independently according to the predefined selection criteria. In case of persistent disagreement, a third reviewer (MK) was consulted to reach a consensus.

148

149 Risk of bias assessment and sample size justification

The Cochrane Risk of Bias 2 (RoB2; ¹⁹) was used to evaluate five different domains of bias, namely, randomisation, deviations from the intended intervention, missing outcome data, measurements of the outcome, and reporting of results. Based on specific criteria for each domain, an overall risk of bias was determined for every study, ranging from low risk of bias (green) to some concerns (yellow) to high risk of bias (red). Given the large number of studies included, a total of seven assessors (LJ, MK, GR, AR, EK, SB, RS) were involved in rating the risk of bias. To increase the reliability of the ratings, four calibration sessions were organised in which each item was discussed and further specified for

157 the context of this study. Each article was assessed by two independent assessors. In case of 158 disagreements, a third researcher was consulted. Authors of the included studies were not contacted 159 to retrieve missing information. In addition to the standard RoB2 items, one extra item regarding the 160 studies' sample sizes was added, since appropriate sample size justifications are often lacking or not transparently described.²⁰ Studies were also evaluated based on whether an a priori power analysis 161 162 or other form of sample size justification was described. If sample size justification was described and 163 achieved, this was categorised as 'green'. If no appropriate size justification was provided or the 164 required sample size was not achieved, this was categorised as 'red'.

165

166 Data extraction

167 The following characteristics were extracted: year of publication, author, number of participants in total 168 and per intervention/control group, population studied, gender, mean age, movement task trained, 169 type of motor learning strategy/intervention, frequency and total duration of supervised practice, 170 movement performance measures, assessment time points, and between-group effects.

171

172 Data analyses and synthesis

The analysis was divided into 1) a quantitative analysis in which the current available studies were mapped (Q1-3) and 2) a descriptive analysis of the studies' characteristics, the content of the intervention, and synthesis of the potential effects (Q4). For the quantitative analysis, all eligible articles were included. In the descriptive analysis, to increase the reliability of this study's conclusion regarding intervention effects, a second selection took place in which studies that scored 'high' on RoB2 and lacked (or failed to meet) an appropriate sample size justification were excluded.

179

As part of the quantitative analysis, a flowchart was presented to visualise the search and selection procedure. Further, the number of included studies per learning strategy over time and the type of patient population per learning strategy were mapped. An overview table per learning strategy was created presenting the risk of bias (low, some concerns, or high), sample size justification (yes/no), population, number of participants, and task trained.

185

186 As part of the descriptive analysis, more in-depth information was provided regarding the population 187 (type, group sizes, gender, age), intervention (motor learning strategy(ies), control intervention(s)), 188 duration and frequency, task trained, movement performance measurement, and measurement 189 moments (e.g. immediately after the intervention and, if applicable, also at follow-up). In the last step, 190 we descriptively synthesised between group differences, both in terms of significance and direction of 191 effects. 192 193 Results 194 195 Study selection 196 The study flow is visualised in Figure 1. In total, 2099 articles were identified. After deleting duplicates 197 and screening the titles and abstracts, 236 articles remained, of which five articles could not be 198 retrieved. The full text of 231 articles was obtained, and after screening, 90 were considered eligible 199 and included for further analysis. Within this sample, there were three occasions in which the data of 200 one single RCT was analysed in two different papers.²¹⁻²⁵ These papers were counted once, leading 201 to a grand total of 87 studies included in the current review. 202 203 *** Figure 1, about here *** 204 205 Quantitative analysis (mapping) 206 In total, 87 studies were included. Six of the seven motor learning strategies were addressed (Figure 207 2). The most frequently described motor learning strategies were dual-task learning (n = 50 studies), 208 mental practice (n = 19), and action observation (n = 12); no studies were found for discovery learning 209 within these target populations. In total, eight different populations were identified within the included 210 studies (Figure 2). Figure 3 visualises the number of studies published for each learning strategy over 211 time. 212 *** Figures 2 and 3, about here *** 213

215	An overview of the risk of bias scores, power, group size, tasks, and between-group differences is
216	reported in Table 2. Of the 87 studies, 5 scored well on both the RoB (low) and sample size
217	justification, while 18 had a high RoB and did not report a sample size justification. Included studies'
218	group sizes ranged from 6 to 161 participants.
219	
220	
221	*** Table 2, about here ***
222	
223	Descriptive analysis
224	Sixty-nine studies were left for the descriptive analyses, the results which are presented below per
225	learning strategy.
226	
227	Analogy learning
228	One study was included, with a sample size of 79 participants. ²⁶ The task trained in the experimental
229	group was walking in community-dwelling individuals after stroke. The practised gait parameters were
230	chosen based on the patients' preferences and needs, as well as the clinical expertise of the
231	therapists involved in the trial. The analogy learning instructions were personalised based on the
232	individual's walking impairment and preferences. The effectiveness of analogy learning was compared
233	to an explicit motor learning intervention. No between-group differences were observed either post-
234	intervention or at the follow-up (low RoB, appropriate sample size justification). The intervention's
235	duration was 3 weeks. The total intensity of training (i.e. the number of sessions multiplied by the
236	duration of each session) was 270 minutes over 9 sessions. See Table 3 for more details.
237	
238	
239	*** Table 3 about here ***
240	
241	Errorless learning and trial & error
242	Three studies were included, with sample sizes ranging from 30 to 161. Two studies included persons
243	with Alzheimer's, of which one study trained ADL activities that were based on the patients'
244	preferences and needs,28 and the other practised a functional arm-hand task from the Action
245	Programme test. ²⁹ Furthermore, one other study included participants with transtibial amputations and

trained the right technique for fitting a prosthetic limb.³⁰ The effectiveness of errorless learning was examined in comparison to trial and error (n = 3).

248

The errorless learning intervention was structured in different ways. Frequent feed-forward instructions (i.e. 'how to do') were provided before initiation of the task. To minimise mistakes, some studies also provided cues verbally or pictorially (e.g. ^{29,31}). In contrast to the errorless learning intervention, in the trial-and-error studies, participants were allowed to make mistakes and self-correct their performance. In some studies, open-ended questions about the task were posed to participants when repeated mistakes were observed (e.g. ²⁸).

255

256 One study²⁹ observed between-group differences in favour of the errorless learning intervention at the 257 follow-up measurement; however, there are some concerns about RoB and a lack of sample size 258 justification. Another study³⁰ observed between-group differences post-intervention (some concerns 259 about RoB, appropriate sample size justification). One study²⁸ did not observe any between-group 260 differences (low RoB, proposed sample size was not met in intention-to-treat analyses).

261

The total study duration of these interventions ranged from one single session^{29,30} up to 10 weeks.²⁸ The total intensity of training (i.e. the number of sessions multiplied by the duration of each session) ranged from 15-30 minutes in one session³⁰ to 540 minutes over 10 training sessions.²⁸ Kessels and Olde Hensken²⁹ did not specify the amount of time spent in each session. See Table 4 for more details.

- 267
- 268
- 269

270

271 <u>Mental practice</u>

Eleven studies were included with sample sizes ranging from 11 to 121 participants. Two studies included people with Parkinson's, both focusing on gait.^{33,34} One study included participants after total knee arthroplasty and practised knee extension.³⁵ Eight studies included people after stroke, two of which focusing on gait,^{36,37} three on upper limb activities,³⁸⁻⁴⁰ two on daily life activities,⁴¹⁻⁴³ and one

*** Table 4 about here ***

on sit-to-stand transfers.⁴⁴ The effectiveness of mental practice was examined in comparison to relaxation (n = 2), care as usual (n = 5), cognitive exercises (or mental rehearsal; n = 3), and standardised activities for the upper limbs (n = 1), and two studies specifically described that the intervention included a demonstration-then-practice element.

280

Mental practice interventions were often based on standardised protocols, scripts, or frameworks. The different stages of the mental practice intervention often included familiarisation with the task (e.g. analysis of the task sequence) and mental practice aspects (e.g. kinematic components), followed by internal imagery, mental rehearsal, and overt task performance. Two studies used audio instructions, while in one other study, the mental practice intervention was guided by a computer program. Different types of mental practice reported in the studies included kinaesthetic, visual, and motivational imagery.

288

One study⁴² observed between-group differences in favour of the intervention post-intervention and at the follow-up measurement (some concerns about RoB, sample size justification lacking). Five studies^{34,35,39,43,44} observed between-group differences in favour of the mental practice intervention post-intervention (RoB ranged from some concerns to high, one with appropriate sample size justification). Three studies^{33,38,41} did not find any between-group differences (all with some concerns about RoB, two with appropriate sample size justification), and one study³⁶ did not calculate any between-group differences.

296

The total study duration of these interventions ranged from 3 weeks^{36 42,43} up to 6 weeks.³⁹ The total intensity of training (i.e. the number of sessions multiplied by the duration of each session) ranged from 180 minutes over 12 sessions³⁶ to 900 minutes over 15 training sessions.^{42,43} Braun et al.^{33,41} did not specify the amount of time spent in each session. See Table 5 for more details.

*** Table 5 about here ***

301

302

303

304

305 Observational learning

Eleven included studies had sample sizes ranging from 18 to 102 participants. Three studies included people after stroke who only practised upper limb activities.⁵¹⁻⁵³ Five studies included people with Parkinson's, focusing on gait in general (n = 1)⁵⁴ or freezing of gait in particular (n = 4).^{25,55-57} Two studies included orthopaedic patients in which daily activities,⁵⁸ mobilisation exercises, and transfers⁵⁹ were trained. One study included older adults who practised walking.⁶⁰

311

In all studies, observational learning was combined with or integrated into different types of functional training. In all studies, observational learning was applied through watching short movies of the task, exercise, or strategy to be learned. One study used videos that were composed of images and sounds (sonification).²⁵ Most studies (n = 9) investigated the effects of observing functional movements in comparison to observation of landscape videos or abstract pictures.^{51,53-60} Two studies compared observational learning to a functional training intervention without (action) observation.^{52,61}

318

Four studies^{51,53,60,61} observed between-group differences in favour of the action observation intervention post-intervention and at the follow-up measurement (all with some concerns about RoB, three with appropriate sample size justification). Five studies^{52,55,56,58,59} observed between-group differences in favour of the intervention at either of the measurement points (all with some concerns about RoB, two with appropriate sample size justification). One study⁵⁴ did not find any betweengroup differences (some concerns about RoB, appropriate sample size justification), and one study⁵⁷ did not calculate any between-group differences.

326

The total study duration of these interventions ranged from 8 days⁵⁴ up to 8 weeks.⁶¹ The total intensity of training (i.e. the number of sessions multiplied by the duration of each session) ranged from 432 minutes over 18 sessions⁵⁸ to 960 minutes over 16 training sessions.⁶¹ Jaywant et al.⁵⁴ did not specify the amount of time spent in each session. See Table 6 for more details.

*** Table 6 about here ***

331

- 332
- 333

334 Dual-task learning

335 Forty-three studies were included, with a sample size ranging from 12 to 134. Three included persons 336 after stroke, of which two studies^{62,63} practised walking and one study⁶⁴ practised daily life activities. 337 Three studies included orthopaedic patients, who all practised balance exercises.⁶⁵⁻⁶⁸ Five studies 338 included persons with dementia, and all practised walking and/or balance tasks.⁶⁹⁻⁷³ Six studies 339 included people with Parkinson's, of which two studies focused on balance training,^{74,75} three 340 practised walking,⁷⁶⁻⁷⁸ and one practised aquatic exercises.²¹ Seventeen studies included older adults, of which 13 practised walking and/or balance exercises⁷⁹⁻⁹¹ and the other studies practised aerobic 341 exercises,⁹² stepping exercises,⁹³ resistance training,⁹⁴ stationary biking,⁹⁵ or agility and strength 342 343 training.⁹⁶ Three studies included older adults with balance impairments and practised walking and/or 344 balance.^{24,96-98} One study included older adults with fall histories and practised walking and balance.⁹⁹ 345 Three studies included older adults with cognitive impairments and practised walking and/or balance^{100,101} or dancing.¹⁰² 346

347

348 Within the dual-task conditions, the secondary task was either a motor or a cognitive task. Secondary 349 motor tasks included (avoiding) obstacles, carrying or playing with obstacles (e.g. a grocery bag, a 350 tray, rattle, umbrella, or musical instruments), exercises with a ball (e.g. bouncing, passing, throwing, 351 catching, holding, kicking) practicing daily life activities such as (un)buttoning a shirt, putting beans in 352 a container (non-dominant hand) and unscrewing a nut and bolt, drawing a letter on the floor with one 353 of their feet. Secondary cognitive tasks included engaging in conversations; singing; arithmetic tasks 354 (e.g. 2-forward and 3-backward calculations); repeating animals' names; reading words or sentences 355 backwards; counting/reciting the days of week; simple word games (e.g. coming up with a word that 356 starts with the last letter of the previous word or naming as many words starting with the letter P (or 357 another random letter); remembering cards; repeating phrases; playing phonemic word chain games; 358 reciting a poem; answering questions about the participants' orientation to a person (identifying their 359 name), time (date, month, or year), and place (current location); reacting to virtual situations (e.g. 360 you're in a taxi but do not have your wallet); explaining the order of wearing clothes (e.g. dress, skirt, 361 shirt, tie); talking about daily routines; making a shopping list; categorisation (e.g. types of land 362 animals, drinks, colours, objects, boys' and girls' names, flowers, vegetables, fruit); clock face task; 363 alternative uses (e.g. name an object and come up with alternative uses for that object); a creativity 364 task (e.g. name as many objects that you know that are tall); letter fluency task; planning; singing a

song; comparing drawings and naming differences; word spelling (fast as possible); auditory Stroop task; remembering shapes and colours; responding to auditory cues (fast as possible); and paying attention to tripping hazards. Finally, secondary tasks presented through VR games, e.g. playing a ball game, reactive boxing game, or cleaning windows.

369

Eight studies observed between-group differences^{70,71,77,94,101,103,104} in favour of the dual-task learning 370 371 intervention post-intervention and at the follow-up measurement (two studies with low RoB, six with some concerns about RoB, three with appropriate sample size justification). Nineteen studies^{24,64-66,72-} 372 74,78,81,83,86-90,97-99,105 observed between-group differences only immediately after the intervention (two 373 374 with low RoB, 13 with some concerns about RoB, four with high RoB, 13 with appropriate sample size justifications). Eleven studies^{62,63,67,69,75,79,80,84,85,93,95} did not observe any between-group differences 375 376 (all with some concerns about RoB, three with appropriate sample size justifications). Five studies^{76,96,100,102,106} did not report the between-group effects (one with low RoB, four with some 377 378 concerns about RoB, three with appropriate sample size justifications).

379

The total study duration of these interventions ranged from 1 day⁸³ up to 26 weeks.^{87,92} The total intensity of training (i.e. the number of sessions multiplied by the duration of each session) ranged from 40 minutes in one session⁸³ to 4875 minutes over 65 training sessions.⁹² See Table 7 for more details.

- 384
- 385
- 386

*** Table 7 about here ***

387

388 Discussion

389

This systematic mapping review provides a broad overview of the available studies on seven motor learning strategies, including their effect on improving functional tasks in neurological and geriatric populations. In total, 87 studies were identified, covering six of the seven included motor learning strategies. The most frequently researched motor learning strategies were dual-task learning (n = 50

studies), mental practice (n = 19), and action observation (n = 12). No studies were found for discovery learning.

396

397 Overview of available studies

398 Mapping of the publications gave more insight into the development of publications over time and the 399 distribution and quality of RCTs regarding the seven strategies and different target groups. In the early 400 1990s, new scientific insights were published regarding recovery mechanisms and neuroplasticity of 401 the brain, which fuelled interest in the potential role of motor learning in rehabilitation.¹⁰⁷ Research on 402 the effects of motor learning strategies to improve functional tasks started around the year 2000, with 403 studies on mental practice and publications increasing substantially from 2010 on. In general, there 404 seems to be quite a big delay between the discovery of a learning strategy's (potential) working 405 mechanisms and its evaluation in applied research through RCTs. For example, the mirror-neuron system and its role in our ability to learn by imitating others was discovered in the early 1990s.^{108,109} 406 407 but it took about 20 years before the effects were evaluated within rehabilitation. Comparably, Mellit and Petit¹¹⁰ showed through fMRI that during imagery and performance of a motor skill, almost the 408 409 same brain areas are active, which gave a huge impulse for research on movement imagery in sports. 410 But it wasn't until 2007 that an increase in studies within (neuro)rehabilitation was seen.

411

412 Based on the results of our Delphi study¹¹¹, we expected the number of included studies to be 413 (somewhat) equally balanced across the motor learning strategies. After all, a substantial number of 414 experts had identified these seven motor learning strategies as the 'most used and well-known' 415 strategies within their field. This was, however, not the case. By far, dual-task learning has been 416 examined the most. There are several reasons which may explain why. First, dual-tasking is highly 417 prevalent in daily life activities and needs to be practised as such in every context (specificity).¹¹² 418 Additionally, some of the first clinical studies conducted showed very promising results (e.g.^{23,24,68}) 419 which might have led to an increase in similar, repetitive research paradigms: in 38 of the 50 included 420 studies, walking or balance was trained using a secondary cognitive task. Interestingly, no studies on 421 the use of discovery learning were included (one was excluded during the screening process). And only two studies on analogy learning fulfilled our inclusion criteria.^{26,27} This may be explained by the 422 423 fact that analogy learning is a relatively new concept, which was first translated to rehabilitation in

424 2014 for persons after stroke¹¹³ and with Parkinson's disease.^{26,27,114} Trial-and-error learning was not 425 researched as the experimental intervention in the included studies but was only used as a control 426 condition for errorless learning in four studies. This is contrary to other fields of research (e.g. 427 children, sports), in which trial-and-error learning and discovery learning have been assessed more 428 extensively.¹¹⁵

429

430 Although the target population was defined broadly in our search and inclusion criteria, motor learning 431 strategies were studied in only five populations. Older adults (without other specific motor or cognitive 432 problems) were the most researched, followed by persons with Parkinson's disease and after stroke. 433 No studies were found on other neurological diseases such as multiple sclerosis, spinal cord injury, or 434 traumatic brain injury. Within the included population, certain motor learning strategies appeared to be 435 preferred over others. Errorless learning, for example, was almost exclusively researched in persons 436 with dementia, dual-task learning was mostly studied in older adults, and mental practice was often 437 used in studies to improve arm-hand ability in people after stroke. Based on clinical expertise these 438 strategies may be seen as more suitable for these specific populations, but evidence for their effects 439 is still unclear.

440

441 A critical finding of this review is the limited methodological rigour observed across the 87 included 442 studies. Specifically, only five studies (6%) had a low risk of bias and justified and achieved their 443 desired sample size. Most of the studies scored 'some concerns' (54 studies; 62%). The lack of a 444 strong methodological foundation in many studies makes it difficult to reliably identify the true 445 intervention effects.¹¹⁶ We also noted that the interpretation of individual study findings was frequently 446 inaccurate (e.g. solely reported within-group differences and/or interaction effects without reporting 447 between-group differences). There seems to be a more general problem of regulating the risk of bias and ensuring the accuracy of the reporting within motor learning research.^{117,118} 448

449

450 *Effects of the seven motor learning strategies*

451 Only four (5% of total) studies were deemed reliable enough to interpret effects reported, based on 452 their RoB2 (category green; low RoB), sample size justification (category green), and reporting of 453 between-group differences: Geroin et al.⁷⁷ found between-group differences for dual-task gait and

medRxiv preprint doi: https://doi.org/10.1101/2024.06.19.24309068; this version posted June 20, 2024. The copyright holder for this preprint (which was not certified by peer review) is the author/funder, who has granted medRxiv a license to display the preprint in perpetuity. It is made available under a CC-BY-ND 4.0 International license.

functional training in persons with Parkinson's, Trombetti et al.⁸⁷ and Javadpour et al.⁸¹ found 454 455 between-group differences for dual-task balance training in older adults, and Jie et al.²⁶ did not find 456 significant between-group differences in gait for analogy learning in persons after stroke. Within the 457 remaining moderately reliable studies, there seems to be a clear positive trend favouring 458 observational learning across various populations (8/11 studies), when applied in addition to care as 459 usual. Within mental practice (8/19 studies) and dual-task learning (27/43 studies), between-group 460 effects favouring the intervention group were found in about half and the majority of the included 461 studies, respectively. For dual-task learning, some trends may be observed within populations, as 462 between-group effects in favour of the dual-task interventions were significant for the majority of the 463 studies in persons with Parkinson's (5/6 studies), dementia (4/5 studies), and older adults with 464 balance impairments (3/3 studies). Remarkably, two studies in dual-task learning in persons with dementia⁷⁰ and older adults with balance impairments,⁹⁸ found between-group differences in favour of 465 466 the single-task (control) intervention.

467

468 Study limitations

469 Our search strategy was carefully prepared by experts in the field of literature review and motor 470 learning. Still, we might have missed studies due to limitations in the search strategy (e.g. specific 471 included search terms) and the categorisation of studies within databases. Publication bias might 472 influence our findings; given the diversity of included studies, a funnel plot was not feasible.

473

As with any review article, our conclusions are subject to some common points of criticism concerning the standardised assessment of the studies' quality (Minozzi et al.¹¹⁹). Despite careful preparation, we still experienced that the use of the RoB2 tool left room for interpretation and needed additional effort to increase the reliability of the assessment. However, missing information in the texts was not retrieved by contacting the authors. Information not reported is not necessarily information not retrieved, and therefore, the criteria list assesses the study's report, not necessarily the quality of the study.

481

In line with earlier reviews, we decided to include an additional criterion (i.e. sample size justification)
in our assessment of the included studies. An absence of sample size justification is not inherently

484 problematic but increases uncertainties when evaluating effects.¹¹⁶ Therefore, we excluded studies
485 with a high risk of bias and without sample size justification from the descriptive analyses.

486

487 Future research

There are several considerations for researchers when conducting applied clinical motor learning research. Researchers should consider evaluating potential rehabilitation strategies not only *within* but also *across* populations.¹²⁰ Despite the anatomic and pathophysiological differences of target populations, these groups share many similarities, ranging from comparable cellular and neuro-physiological responses and recovery mechanisms to the effects of training in motor learning.

493

494 We also think that we should reconsider whether RCTs are the best fit for assessing complex training 495 interventions. When conducting RCTs, researchers need to choose between internal validity (e.g. 496 controlled context in laboratory settings) vs external validity reflecting daily practice (e.g. more 'uncontrolled' context with potential biases).^{121,122} This may (partly) explain the overall moderate to 497 498 high risk of bias and perhaps the absence of effects on some occasions. Hence, researchers should 499 consider different research designs, e.g. cohort studies or multiple baseline designs, which might be 500 more suitable for pragmatic trials with complex interventions. To facilitate interpretations of study 501 results by therapists, researchers should also consider using clinically relevant differences, e.g. 502 referring to minimally clinically important differences (MCIDs).¹²³ Likewise, to further increase the 503 transferability to clinical practice, careful attention should be given to description of the interventions. 504 The TIDieR (Template for Intervention Description and Replication) can be used as a checklist and 505 guide to ensure interventions are reported with sufficient detail.¹²⁴

506

507 Conclusions

The results of this study provide an overview of the current state of evidence regarding seven motor learning interventions in older neurologic and geriatric rehabilitation. The findings clearly show a skewed distribution of studies across motor learning interventions that have been researched within five target populations. The methodological shortcomings, e.g. high risk of bias and lack of appropriate sample size justifications, make it difficult to draw firm conclusions regarding the effectiveness of motor learning strategies. Hence, this review cannot provide a strong basis for

- 514 therapists to rely on in their decision-making. Based on observed trends, therapists may consider (to
- 515 continue) using dual-task learning, observational learning and movement imagery. While waiting for
- 516 future research, therapists may also consider the other motor learning strategies based on their own
- 517 experiences and patients' preferences;
- 518 the description of the interventions of the included studies could be an example of how to apply
- 519 different strategies in daily practice within the different neurological and geriatric target populations.

References

- Schmidt RA, Lee TD. Motor control and learning: a behavioral emphasis. 3rd ed. Champaign,
 IL: Human Kinetics; 1999.
- Brach JS, van Swearingen JM. Interventions to improve walking in older adults. Curr Transl Geriatr Exp Gerontol Rep. 2013;2:230-8.
- Kitago T, Krakauer JW. Motor learning principles for neurorehabilitation. Handb Clin Neurol. 2013;110:93-103.
- Leech KA, Roemmich RT, Gordon J, Reisman DS, Cherry-Allen KM. Updates in motor learning: implications for physical therapist practice and education. Phys Ther. 2022;102(1):pzab250.
- Fisher BE, Morton SM, Lang CE. From motor learning to physical therapy and back again: the state of the art and science of motor learning rehabilitation research. J Neurol Phys Ther. 2014;38(3):149-50.
- Scheets PL, Hornby TG, Perry SB, et al. Moving Forward. J Neurol Phys Ther. 2021;45(1):46 9.
- Verbeek J, van Wegen E, van Peppen R, et al. Clinical practice guideline for physical therapy after stroke. KNGF (Koninklijk Nederlands Genootschap voor Fysiotherapie); 2014.
- Guadagnoli MA, Lee TD. Challenge point: a framework for conceptualizing the effects of various practice conditions in motor learning. J Mot Behav. 2004;36(2):212-24.
- Kafri M, Atun-Einy O. From motor learning theory to practice: a scoping review of conceptual frameworks for applying knowledge in motor learning to physical therapist practice. Phys Ther. 2019;99(12):1628-43.
- 10. Rappolt S, Tassone M. How rehabilitation therapists gather, evaluate, and implement new knowledge. J Contin Ed Health Prof. 2002;22(3):170-80.
- Kleynen M, Beurskens A, Olijve H, Kamphuis J, Braun S. Application of motor learning in neurorehabilitation: a framework for health-care professionals. Physiother Theory and Pract. 2018.
- 12. Masters R. Knowledge, knerves and know-how: the role of explicit versus implicit knowledge in the breakdown of a complex motor skill under pressure. Br J Psychol. 1992;83(3):343-58.

- Masters R, van Duijn T, Uiga L. Advances in implicit motor learning. In: Hodges NJ, Willams MA, editors. Skill acquisition in sport. London: Routledge; 2019. p. 77-96.
- 14. Kleynen M, Braun SM, Rasquin SM, et al. Multidisciplinary views on applying explicit and implicit motor learning in practice: an international survey. PloS One. 2015;10(8):e0135522.
- 15. Kal E, Winters M, Van Der Kamp J, et al. Is implicit motor learning preserved after stroke? A systematic review with meta-analysis. PloS One. 2016;11(12):e0166376.
- Li Z, Wang T, Liu H, Jiang Y, Wang Z, Zhuang J. Dual-task training on gait, motor symptoms, and balance in patients with Parkinson's disease: a systematic review and meta-analysis. Clin Rehabil. 2020;34(11):1355-67.
- Martino Cinnera A, Bisirri A, Leone E, Morone G, Gaeta A. Effect of dual-task training on balance in patients with multiple sclerosis: a systematic review and meta-analysis. Clin Rehabil. 2021;35(10):1399-412.
- Stockley RC, Jarvis K, Boland P, Clegg AJ. Systematic review and meta-analysis of the effectiveness of mental practice for the upper limb after stroke: imagined or real benefit? Arch Phys Med Rehabil. 2021;102(5):1011-27.
- 19. Sterne JA, Savović J, Page MJ, et al. RoB 2: a revised tool for assessing risk of bias in randomised trials. BMJ. 2019;366:I4898.
- 20. McCrum C, van Beek J, Schumacher C, Janssen S, Van Hooren B. Sample size justifications in Gait & Posture. Gait Posture. 2022;92:333-7.
- 21. da Silva AZ, Israel VL. Effects of dual-task aquatic exercises on functional mobility, balance and gait of individuals with Parkinson's disease: a randomized clinical trial with a 3-month follow-up. Complement Ther Med. 2019;42:119-24.
- 22. da Silva AZ, lucksch DD, Israel VL. Aquatic dual-task training and its relation to motor functions, activities of daily living, and quality of life of individuals with Parkinson's disease: a randomized clinical trial. Health Serv Insights. 2023;16:11786329231180768.
- Silsupadol P, Lugade V, Shumway-Cook A, et al. Training-related changes in dual-task walking performance of elderly persons with balance impairment: a double-blind, randomized controlled trial. Gait Posture. 2009;29(4):634-9.

- Silsupadol P, Shumway-Cook A, Lugade V, et al. Effects of single-task versus dual-task training on balance performance in older adults: a double-blind, randomized controlled trial. Arch Phys Med Rehabil. 2009;90(3):381-7.
- 25. Mezzarobba S, Grassi M, Pellegrini L, et al. Action observation plus sonification. A novel therapeutic protocol for Parkinson's patient with freezing of gait. Front Neurol. 2018;8:723.
- Jie L-J, Kleynen M, Meijer K, Beurskens A, Braun S. Implicit and explicit motor learning interventions have similar effects on walking speed in people after stroke: A randomized controlled trial. Phys Ther. 2021;101(5):pzab017.
- 27. Mak TC, Capio CM, Wong TW. Effects of single-task, dual-task and analogy training during gait rehabilitation of older adults at risk of falling: A randomized controlled trial. Int J Environ Res Public Health. 2022;20(1):315.
- Voigt-Radloff S, de Werd MM, Leonhart R, et al. Structured relearning of activities of daily living in dementia: the randomized controlled REDALI-DEM trial on errorless learning. Alzheimer's Res Ther. 2017;9:1-11.
- Kessels RP, Olde Hensken LM. Effects of errorless skill learning in people with mild-tomoderate or severe dementia: a randomized controlled pilot study. NeuroRehabilitation. 2009;25(4):307-12.
- Donaghey C, McMillan T, O'Neill B. Errorless learning is superior to trial and error when learning a practical skill in rehabilitation: a randomized controlled trial. Clin Rehabil. 2010;24(3):195-201.
- 31. Bourgeois J, Laye M, Lemaire J, et al. Relearning of activities of daily living: a comparison of the effectiveness of three learning methods in patients with dementia of the Alzheimer type. J Nutr Health Aging. 2016;20(1):48-55.
- Thivierge S, Jean L, Simard M. A randomized cross-over controlled study on cognitive rehabilitation of instrumental activities of daily living in Alzheimer disease. Am J Geriatr Psychiatry. 2014;22(11):1188-99.
- 33. Braun S, Beurskens A, Kleynen M, Schols J, Wade D. Rehabilitation with mental practice has similar effects on mobility as rehabilitation with relaxation in people with Parkinson's disease: a multicentre randomised trial. J Physiother. 2011;57(1):27-34.

- 34. El-Wishy AA, Fayez ES. Effect of locomotor imagery training added to physical therapy program on gait performance in Parkinson patients: a randomized controlled study. Egypt J Neurol Psychiat Neurosurg. 2013;50(1):31-7.
- 35. Paravlic AH, Pisot R, Marusic U. Specific and general adaptations following motor imagery practice focused on muscle strength in total knee arthroplasty rehabilitation: a randomized controlled trial. PLoS One. 2019;14(8):e0221089.
- Dickstein R, Deutsch JE, Yoeli Y, et al. Effects of integrated motor imagery practice on gait of individuals with chronic stroke: a half-crossover randomized study. Arch Phys Med Rehabil. 2013;94(11):2119-25.
- 37. Guerra ZF, Bellose LC, Ferreira AP, Faria CD, Paz CC, Lucchetti G. Effects of mental practice on mobility of individuals in the early subacute post-stroke phase: A randomized controlled clinical trial. J Bodyw Mov Ther. 2022;32:82-90.
- 38. letswaart M, Johnston M, Dijkerman HC, et al. Mental practice with motor imagery in stroke recovery: randomized controlled trial of efficacy. Brain. 2011;134(5):1373-86.
- Page SJ, Levine P, Leonard AC. Effects of mental practice on affected limb use and function in chronic stroke. Arch Phys Med Rehabil. 2005;86(3):399-402.
- 40. Park J-H, Park J-H. The effects of game-based virtual reality movement therapy plus mental practice on upper extremity function in chronic stroke patients with hemiparesis: a randomized controlled trial. J Phys Ther Sci. 2016;28(3):811-5.
- 41. Braun SM, Beurskens AJ, Kleynen M, Oudelaar B, Schols JM, Wade DT. A multicenter randomized controlled trial to compare subacute 'treatment as usual'with and without mental practice among persons with stroke in Dutch nursing homes. J Am Med Dir Assoc. 2012;13(1):85. e1-. e7.
- 42. Liu KP, Chan CC, Lee TM, Hui-Chan CW. Mental imagery for promoting relearning for people after stroke: a randomized controlled trial. Arch Phys Med Rehabil. 2004;85(9):1403-8.
- 43. Liu KP, Chan CC, Wong RS, et al. A randomized controlled trial of mental imagery augment generalization of learning in acute poststroke patients. Stroke. 2009;40(6):2222-5.
- 44. Malouin F, Richards CL, Durand A, Doyon J. Added value of mental practice combined with a small amount of physical practice on the relearning of rising and sitting post-stroke: a pilot study. J Neurol Phys Ther. 2009;33(4):195-202.

- 45. Batson G, Feltman R, McBride C, Waring J. Effect of mental practice combined with physical practice on balance in the community-dwelling elderly. Activ Adapt Aging. 2007;31(2):1-18.
- 46. de Melo Santiago LM, De Oliveira DA, de Macêdo Ferreira LGL, et al. Immediate effects of adding mental practice to physical practice on the gait of individuals with Parkinson's disease: randomized clinical trial. NeuroRehabilitation. 2015;37(2):263-71.
- Korbus H, Schott N. Does mental practice or mirror therapy help prevent functional loss after distal radius fracture? A randomized controlled trial. J Hand Ther. 2022;35(1):86-96.
- Linden CA, Uhley JE, Smith D, Bush MA. The effects of mental practice on walking balance in an elderly population. Occup Ther J Res. 1989;9(3):155-69.
- Monteiro D, Silva LPd, Sá POd, Oliveira ALRd, Coriolano MdGWdS, Lins OG. Mental practice after physiotherapy maintains functional mobility of people with Parkinson's disease. Fisioter Pesqui. 2018;25:65-73.
- Nicholson VP, Keogh JW, Low Choy NL. Can a single session of motor imagery promote motor learning of locomotion in older adults? A randomized controlled trial. Clin Interv Aging. 2018:713-22.
- 51. Franceschini M, Ceravolo MG, Agosti M, et al. Clinical relevance of action observation in upper-limb stroke rehabilitation: a possible role in recovery of functional dexterity. A randomized clinical trial. Neurorehabil Neural Repair. 2012;26(5):456-62.
- 52. Mancuso M, Tondo SD, Costantini E, Damora A, Sale P, Abbruzzese L. Action observation therapy for upper limb recovery in patients with stroke: a randomized controlled pilot study. Brain Sci. 2021;11(3):290.
- 53. Sale P, Ceravolo MG, Franceschini M. Action observation therapy in the subacute phase promotes dexterity recovery in right-hemisphere stroke patients. BioMed Res Int. 2014;2014.
- 54. Jaywant A, Ellis TD, Roy S, Lin C-C, Neargarder S, Cronin-Golomb A. Randomized controlled trial of a home-based action observation intervention to improve walking in Parkinson disease. Arch Phys Med Rehabil. 2016;97(5):665-73.
- 55. Agosta F, Gatti R, Sarasso E, et al. Brain plasticity in Parkinson's disease with freezing of gait induced by action observation training. J Neurol. 2017;264:88-101.

- Pelosin E, Avanzino L, Bove M, Stramesi P, Nieuwboer A, Abbruzzese G. Action observation improves freezing of gait in patients with Parkinson's disease. Neurorehabil Neural Repair. 2010;24(8):746-52.
- Pelosin E, Barella R, Bet C, et al. Effect of group-based rehabilitation combining action observation with physiotherapy on freezing of gait in Parkinson's disease. Neural Plast. 2018;2018.
- 58. Bellelli G, Buccino G, Bernardini B, Padovani A, Trabucchi M. Action observation treatment improves recovery of postsurgical orthopedic patients: evidence for a top-down effect? Arch Phys Med Rehabil. 2010;91(10):1489-94.
- Villafañe JH, Isgrò M, Borsatti M, Berjano P, Pirali C, Negrini S. Effects of action observation treatment in recovery after total knee replacement: a prospective clinical trial. Clin Rehabil. 2017;31(3):361-8.
- 60. Rojasavastera R, Bovonsunthonchai S, Hiengkaew V, Senanarong V. Action observation combined with gait training to improve gait and cognition in elderly with mild cognitive impairment A randomized controlled trial. Dement Neuropsychol. 2020;14:118-27.
- Mezzarobba S, Grassi M, Pellegrini L, et al. Action observation improves sit-to-walk in patients with Parkinson's disease and freezing of gait. Biomechanical analysis of performance. Parkinsonism Relat Disord. 2020;80:133-7.
- Fishbein P, Hutzler Y, Ratmansky M, Treger I, Dunsky A. A preliminary study of dual-task training using virtual reality: influence on walking and balance in chronic poststroke survivors. J Stroke Cerebrovasc Dis. 2019;28(11):104343.
- Meester D, Al-Yahya E, Dennis A, et al. A randomized controlled trial of a walking training with simultaneous cognitive demand (dual-task) in chronic stroke. Eur J Neurol. 2019;26(3):435-41.
- 64. An H-S, Kim D-J. Effects of activities of daily living-based dual-task training on upper extremity function, cognitive function, and quality of life in stroke patients. Osong Public Health Res Perspect. 2021;12(5):304.
- 65. Conradsson D, Halvarsson A. The effects of dual-task balance training on gait in older women with osteoporosis: a randomized controlled trial. Gait Posture. 2019;68:562-8.

- 66. Konak HE, Kibar S, Ergin ES. The effect of single-task and dual-task balance exercise programs on balance performance in adults with osteoporosis: a randomized controlled preliminary trial. Osteoporos Int. 2016;27:3271-8.
- Uzunkulaoğlu A, Kerim D, Saime A, Ergin S. Effects of single-task versus dual-task training on balance performance in elderly patients with knee osteoarthritis. Arch Rheumatol. 2020;35(1):35.
- Vaillant J, Vuillerme N, Martigné P, et al. Balance, aging, and osteoporosis: effects of cognitive exercises combined with physiotherapy. Joint Bone Spine. 2006;73(4):414-8.
- 69. Chen Y-L, Pei Y-C. Musical dual-task training in patients with mild-to-moderate dementia: a randomized controlled trial. Neuropsychiatr Dis Treat. 2018:1381-93.
- 70. Ghadiri F, Bahmani M, Paulson S, Sadeghi H. Effects of fundamental movement skills based dual-task and dance training on single-and dual-task walking performance in older women with dementia. Geriatr Nurs. 2022;45:85-92.
- 71. Lemke NC, Werner C, Wiloth S, Oster P, Bauer JM, Hauer K. Transferability and sustainability of motor-cognitive dual-task training in patients with dementia: a randomized controlled trial. Gerontology. 2018;65(1):68-83.
- 72. Menengi □ç KN, Yeldan İ, Çınar N, Şahiner T. Effectiveness of motor-cognitive dual-task exercise via telerehabilitation in Alzheimer's disease: An online pilot randomized controlled study. Clin Neurol Neurosurg. 2022;223:107501.
- 73. Schwenk M, Zieschang T, Oster P, Hauer K. Dual-task performances can be improved in patients with dementia: a randomized controlled trial. Neurology. 2010;74(24):1961-8.
- 74. Fernandes Â, Rocha N, Santos R, Tavares JMR. Effects of dual-task training on balance and executive functions in Parkinson's disease: a pilot study. Somatosens Mot Res. 2015;32(2):122-7.
- 75. Jäggi S, Wachter A, Adcock M, et al. Feasibility and effects of cognitive-motor exergames on fall risk factors in typical and atypical Parkinson's inpatients: a randomized controlled pilot study. Eur J Med Res. 2023;28(1):30.
- 76. do Nascimento Silva R, Afonso SV, Felipe LR, Oliveira RA, Martins LJP, de Souza LAPS. Dual-task intervention based on trail making test: Effects on Parkinson's disease. J Bodyw Mov Ther. 2021;27:628-33.

- 77. Geroin C, Nonnekes J, de Vries NM, et al. Does dual-task training improve spatiotemporal gait parameters in Parkinson's disease? Parkinsonism Relat Disord. 2018;55:86-91.
- 78. Yang Y-R, Cheng S-J, Lee Y-J, Liu Y-C, Wang R-Y. Cognitive and motor dual task gait training exerted specific training effects on dual task gait performance in individuals with Parkinson's disease: A randomized controlled pilot study. PloS One. 2019;14(6):e0218180.
- Brustio PR, Rabaglietti E, Formica S, Liubicich ME. Dual-task training in older adults: The effect of additional motor tasks on mobility performance. Arch Gerontol Geriatr. 2018;75:119-24.
- Hiyamizu M, Morioka S, Shomoto K, Shimada T. Effects of dual task balance training on dual task performance in elderly people: a randomized controlled trial. Clin Rehabil. 2012;26(1):58-67.
- 81. Javadpour S, Sinaei E, Salehi R, Zahednejad S, Motealleh A. Comparing the effects of singletask versus dual-task balance training on gait smoothness and functional balance in community-dwelling older adults: a randomized controlled trial. J Aging Phys Activ. 2022;30(2):308-15.
- 82. Nascimento MdM, Maduro PA, Rios PMB, et al. The effects of 12-week dual-task physicalcognitive training on gait, balance, lower extremity muscle strength, and cognition in older adult women: a randomized study. Int J Environ Res Public Health. 2023;20(8):5498.
- Pessoa RMC, de Souza Davi GK, Marinho MdFD, et al. Evaluation of immediate interference after intervention with double tasks in elderly individuals. Top Geriatr Rehabil. 2020;36(2):86-91.
- Plummer-D'Amato P, Cohen Z, Daee NA, Lawson SE, Lizotte MR, Padilla A. Effects of once weekly dual-task training in older adults: A pilot randomized controlled trial. Geriatr Gerontol Int. 2012;12(4):622-9.
- Sinaei E, Kamali F, Nematollahi A, Etminan Z. Comparing the effects of balance training with and without cognitive tasks on the quality of life and balance performance in communitydwelling older adults: a single-blind randomized clinical trial. J Rehabil Sci Res. 2016;3(4):91-6.

- Tasvuran Horata E, Cetin SY, Erel S. Effects of individual progressive single-and dual-task training on gait and cognition among older healthy adults: A randomized-controlled comparison study. Eur Geriatr Med. 2021;12:363-70.
- 87. Trombetti A, Hars M, Herrmann FR, Kressig RW, Ferrari S, Rizzoli R. Effect of music-based multitask training on gait, balance, and fall risk in elderly people: a randomized controlled trial. Arch Intern Med. 2011;171(6):525-33.
- Wollesen B, Mattes K, Schulz S, et al. Effects of dual-task management and resistance training on gait performance in older individuals: a randomized controlled trial. Front Aging. 2017;9:415.
- Wollesen B, Schulz S, Seydell L, Delbaere K. Does dual task training improve walking performance of older adults with concern of falling? BMC Geriatr. 2017;17:1-9.
- Wollesen B, Voelcker-Rehage C, Willer J, Zech A, Mattes K. Feasibility study of dual-taskmanaging training to improve gait performance of older adults. Aging Clin Exp Res. 2015;27:447-55.
- 91. You JH, Shetty A, Jones T, Shields K, Belay Y, Brown D. Effects of dual-task cognitive-gait intervention on memory and gait dynamics in older adults with a history of falls: a preliminary investigation. NeuroRehabilitation. 2009;24(2):193-8.
- 92. Gregory MA, Gill DP, Zou G, et al. Group-based exercise combined with dual-task training improves gait but not vascular health in active older adults without dementia. Arch Gerontol Geriatr. 2016;63:18-27.
- Kitazawa K, Showa S, Hiraoka A, Fushiki Y, Sakauchi H, Mori M. Effect of a dual-task netstep exercise on cognitive and gait function in older adults. J Geriatr Phys Ther. 2015;38(3):133-40.
- 94. Norouzi E, Vaezmosavi M, Gerber M, Pühse U, Brand S. Dual-task training on cognition and resistance training improved both balance and working memory in older people. Phys Sportsmed. 2019;47(4):471-8.
- 95. Raichlen DA, Bharadwaj PK, Nguyen LA, et al. Effects of simultaneous cognitive and aerobic exercise training on dual-task walking performance in healthy older adults: results from a pilot randomized controlled trial. BMC Geriatr. 2020;20:1-10.

- 96. Uemura K, Yamada M, Nagai K, et al. Effects of dual-task switch exercise on gait and gait initiation performance in older adults: preliminary results of a randomized controlled trial. Arch Gerontol Geriatr. 2012;54(2):e167-e71.
- 97. Azadian E, Torbati HRT, Kakhki ARS, Farahpour N. The effect of dual task and executive training on pattern of gait in older adults with balance impairment: A Randomized controlled trial. Arch Gerontol Geriatr. 2016;62:83-9.
- 98. Khan K, Ghous M, Malik AN, Amjad MI, Tariq I. Effects of turning and cognitive training in fall prevention with dual task training in elderly with balance impairment. Rawal Med J. 2018;43(1):124-8.
- 99. Park J-H. Is dual-task training clinically beneficial to improve balance and executive function in community-dwelling older adults with a history of falls? Int J Environ Res Public Health. 2022;19(16):10198.
- 100. Delbroek T, Vermeylen W, Spildooren J. The effect of cognitive-motor dual task training with the biorescue force platform on cognition, balance and dual task performance in institutionalized older adults: a randomized controlled trial. J Phys Ther Sci. 2017;29(7):1137-43.
- 101. Kuo H-T, Yeh N-C, Yang Y-R, Hsu W-C, Liao Y-Y, Wang R-Y. Effects of different dual task training on dual task walking and responding brain activation in older adults with mild cognitive impairment. Sci Rep. 2022;12(1):8490.
- 102. Parial LL, Kor PPK, Sumile EF, Leung AYM. Dual-Task Zumba Gold for improving the cognition of people with mild cognitive impairment: a pilot randomized controlled trial. Gerontologist. 2023;63(7):1248-61.
- 103. Silva LPd, Duarte MPdS, Souza CdCBd, Lins CCdSA, Coriolano MdGWdS, Lins OG. Effects of mental practice associated with motor physical therapy on gait and risk of falls in Parkinson's disease: a pilot study. Fisioter Pesqui. 2019;26:112-9.
- 104. Valenzuela CSM, Moscardó LD, López-Pascual J, Serra-Añó P, Tomás JM. Effects of dualtask group training on gait, cognitive executive function, and quality of life in people with Parkinson disease: results of randomized controlled DUALGAIT trial. Arch Phys Med Rehabil. 2020;101(11):1849-56. e1.

- 105. Yamada M, Aoyama T, Tanaka B, Nagai K, Ichihashi N. Seated stepping exercise in a dualtask condition improves ambulatory function with a secondary task: a randomized controlled trial. Aging Clin Exp Res. 2011;23:386-92.
- 106. Yamada M, Aoyama T, Hikita Y, et al. Effects of a DVD-based seated dual-task stepping exercise on the fall risk factors among community-dwelling elderly adults. Telemed e-Health. 2011;17(10):768-72.
- 107. Jackson PL, Lafleur MF, Malouin F, Richards C, Doyon J. Potential role of mental practice using motor imagery in neurologic rehabilitation. Arch Phys Med Rehabil. 2001;82(8):1133-41.
- 108. di Pellegrino G, Fadiga L, Fogassi L, Gallese V, Rizzolatti G. Understanding motor events: a neurophysiological study. Exp Brain Res. 1992;91:176-80.
- 109. Rizzolatti G, Craighero L. The mirror-neuron system. Annu Rev Neurosci. 2004;27:169-92.
- 110. Mellet E, Petit L, Mazoyer B, Denis M, Tzourio N. Reopening the mental imagery debate: lessons from functional anatomy. Neuroimage. 1998;8(2):129-39.
- 111. Kleynen M, Braun SM, Bleijlevens MH, et al. Using a Delphi technique to seek consensus regarding definitions, descriptions and classification of terms related to implicit and explicit forms of motor learning. PloS One. 2014;9(6):e100227.
- 112. Agmon M, Belza B, Nguyen HQ, Logsdon RG, Kelly VE. A systematic review of interventions conducted in clinical or community settings to improve dual-task postural control in older adults. Clin Interv Aging. 2014;9:477-92.
- 113. Kleynen M, Wilson MR, Jie L-J, te Lintel Hekkert F, Goodwin VA, Braun SM. Exploring the utility of analogies in motor learning after stroke: a feasibility study. Int J Rehabil Res. 2014;37(3):277-80.
- 114. Jie L-J, Goodwin V, Kleynen M, Braun S, Nunns M, Wilson M. Analogy learning in Parkinson's disease: a proof-of-concept study. Int J Ther Rehabil. 2016;23(3):123-30.
- 115. Ownsworth T, Fleming J, Tate R, et al. Do people with severe traumatic brain injury benefit from making errors? A randomized controlled trial of error-based and errorless learning. Neurorehabil Neural Repair. 2017;31(12):1072-82.
- 116. Lakens D. Sample size justification. Collabra Psychol. 2022;8(1):33267.
- 117. Lohse K, Buchanan T, Miller M. Underpowered and overworked: Problems with data analysis in motor learning studies. J Mot Learn Dev. 2016;4(1):37-58.

- 118. Kal E, Prosée R, Winters M, Van Der Kamp J. Does implicit motor learning lead to greater automatization of motor skills compared to explicit motor learning? A systematic review. PloS One. 2018;13(9):e0203591.
- 119. Minozzi S, Cinquini M, Gianola S, Gonzalez-Lorenzo M, Banzi R. The revised Cochrane risk of bias tool for randomized trials (RoB 2) showed low interrater reliability and challenges in its application. J Clin Epidemiol. 2020;126:37-44.
- 120. Dobkin BH. Motor rehabilitation after stroke, traumatic brain, and spinal cord injury: common denominators within recent clinical trials. Curr Opin Neurol. 2009;22(6):563-9.
- 121. Tarquinio C, Kivits J, Minary L, Coste J, Alla F. Evaluating complex interventions: perspectives and issues for health behaviour change interventions. Psychol Health. 2015;30(1):35-51.
- 122. Jie L-J, Kleynen M, Meijer K, Beurskens A, Braun S. Implicit and explicit motor learning interventions for gait in people after stroke: a process evaluation of a randomized controlled trial. medRxiv. 2020:2020.01. 17.20017897.
- 123. Salas Apaza JA, Franco JVA, Meza N, Madrid E, Loézar C, Garegnani L. Minimal clinically important difference: The basics. Medwave. 2021;21(3).
- 124. Jette AM. Opening the black box of rehabilitation interventions. Phys Ther. 2020;100(6):883-4.

List of figure legends

Figure 1. PRISMA flowchart for the inclusion of studies.

Figure 2. Visualisation of the number of studies identified per learning strategy including the sub-

populations covered.

Figure 3. The year of publication per motor learning strategy. The identified motor learning strategies are based on the seven best-known and most-used motor learning strategies as embedded in the framework of Kleynen et al.¹¹ Data of six motor learning strategies were included, as no studies for discovery learning were identified.

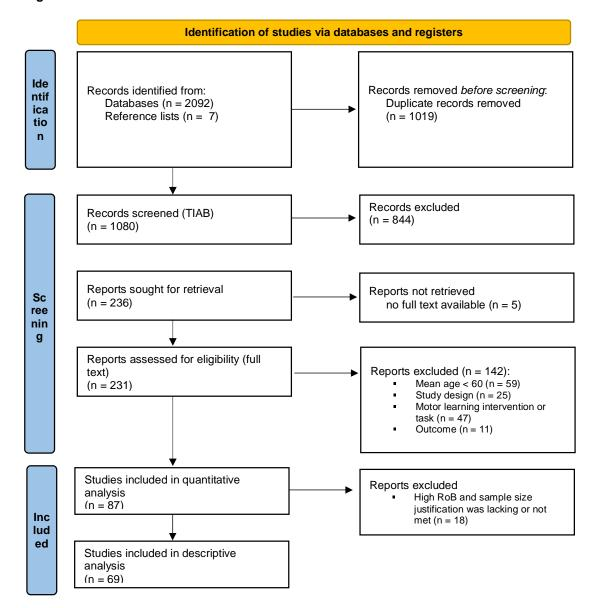


Figure 1. PRISMA flowchart for the inclusion of studies

Figure 2. Visualisation of the number of studies identified per learning strategy including the sub-

populations covered.

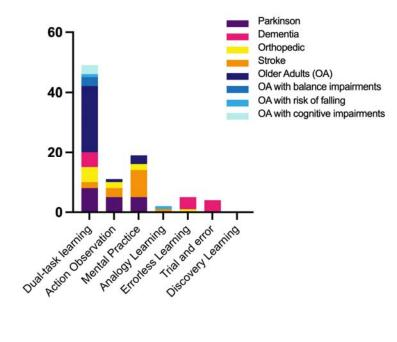


Figure 3. The year of publication per motor learning strategy. The identified motor learning strategies are based on the seven best-known and most-used motor learning strategies as embedded in the framework of Kleynen et al.¹¹ Data of six motor learning strategies were included, as no studies for discovery learning were identified.

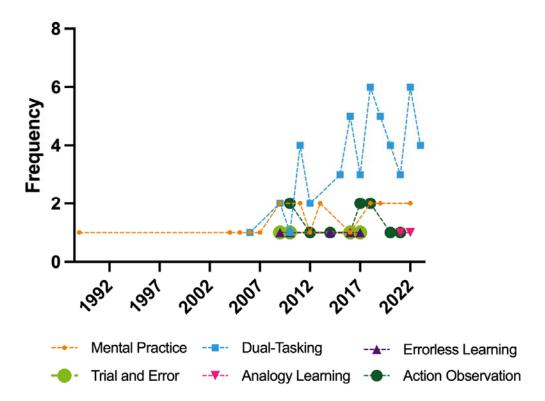


Table 1. Overview of selection criteria.

	Inclusion	Exclusion			
Population	Mean ≥ 60 years	Mean age < 60 years			
Intervention	Errorless learning, analogy learning,	Multimodal training interventions to ensure training			
	observational learning, trial-and-error learning,	effects are due to one of the seven interventions rathe			
	dual-task learning, discovery learning, and	than other training modalities or combined interventions			
	mental imagery				
	≥ 1 training session	< 1 training session			
Outcome	Physical movement performance outcome	No motor performance outcome was measured, e.g			
	assessed immediately after the intervention	only magnetic resonance imaging c			
	(acquisition) and/or at a delayed time point	electroencephalogram. No serial reaction time			
	(retention/ transfer)	outcomes			
Study Design	Randomised controlled trial	Any other non-randomised trial design			
Language	English, German, or Dutch	-			
Accessibility	-	No full text available			

Reference	Population	Overall RoB2	Power	Group size	Task	Difference k	etween groups			
Analogy learning										
Stroke	Jie et al., 2021	+	+	N = 79	Walking	Post: NS	Follow-up: NS			
Older adults with risk of falling	Mak et al., 2022	•	•	N = 56	Walking	Post: NS	Follow-up: NS			
Errorless le	arning		1							
Orthopaedic	Donaghey et al., 2010	!	•	N = 30	Arm-hand function ability	Post: S (2/5 outcomes)	Follow-up: NA			
Alzheimer's	Bourgeois et al., 2016	-	•	N = 74	ADL	Post: NS	Follow-up: NS			
	Thivierge et al., 2014	•	•	N = 17	ADL	Post: NS	Follow-up: NS			
	Kessels et al., 2009	!	•	N = 60	Arm-hand function ability	Post: S (1/1 outcome)	Follow-up: S (1/1 outcome)			
	Voigt-Radloff et al., 2017	+	•	N = 161	ADL	Post: NS	Follow-up: NS			
Mental prac	tice									
Parkinson's	Braun et al., 2011	!	+	N = 47	Walking and sit-to-stand	Post: NS	Follow-up: NS			
	Silva et al., 2019	•	•	N = 18	Walking and balance	Post: NS	Follow-up: NA			
	El-wishy et al., 2013	!		N = 26	Walking	Post: S (6/6 outcomes)	Follow-up: NA			
	Marques de Melo Santiago et al., 2015	•	-	N = 20	Walking	Post: NS	Follow-up: <mark>NS</mark>			
	Monteiro et al., 2018			N = 14	Mobility and balance	Post: S (3/3 outcomes)	Follow-up: NA			
Older adults	Batson et al., 2007		•	N = 6	Dynamic exercises	Post: <mark>NS</mark>	Follow-up: NA			
	Linden et al., 1989	e	•	N = 23	Walking balance	Post: NS	Follow-up: NA			
	Nicholson et al., 2018		•	N = 30	Walking (obstacle course)	Post: NS	Follow-up: NA			
Orthopaedic	Korbus & Schott., 2022		-	N = 29	Wrist movements	Post: NS	Follow-up: NA			
	Paravlic et al., 2019	•	+	N = 34	Knee extension	Post: S (8/11 outcomes)	Follow-up: NA			
Stroke	Braun et al., 2012	!	-	N = 36	Multiple functional tasks	Post: NS	Follow-up: NS			
	Dickstein et al., 2013	!	+	N = 23	Walking	Post: NR	Follow-up: NR			
	Guerra et al., 2022	-	+	N = 16	Walking, standing up	Post: NS	Follow-up: NA			
	letswaart et al., 2011	!	+	N = 121	Upper limb activities	Post: NS	Follow-up: NA			
	Liu et al., 2004	!		N = 46	ADL tasks	Post: S (3/5 outcomes)	Follow-up: S (1/1 outcomes)			

Table 2. Risk of bias scores, power, group size, task, and overall outcome of the included studies

	Liu et al., 2009	!	- N = 35	ADL tasks	Post: S (5/8 outcomes)	Follow-up: NA
	Malouin et al., 2009	!	• N = 12	Standing up and sitting down	Post: S (2/2 outcomes)	Follow-up: NS
	Page et al., 2005	!	- N = 11	Upper limb activities of daily living	Post: S (1/2 outcomes)	Follow-up: NA
	Park et al., 2016	-	• N = 30	Upper limb activities through Wii	Post: S (3/3 outcomes)	Follow-up: NA
Observation	nal learning			games		
Orthopaedic	Bellelli et al., 2010	!	- N = 60	Daily actions with the leg or trunk	Post: S (6/9 outcomes)	Follow-up: NA
	Villafañe et al., 2017	!	• N = 31	Mobilisation exercises & transfers	Post: S (3/10 outcomes)	Follow-up: NA
Parkinson's	Agosta et al., 2017	!	• N = 25	Strategies to circumvent FoG	Post: S (1/9 outcomes)	Follow-up: NS
	Jaywant et al., 2016	!	+ N = 23	Walking	Post: NS	Follow-up: NA
	Mezzarobba et al., 2018 & 2020	!	+ N = 22	Strategies to circumvent FoG	Post: S (5/19 outcomes)	Follow-up 1: S (8/19 outcomes) Follow-up 2: S (8/19 outcomes)
	Pelosin et al., 2010	!	- N = 18	Strategies to circumvent FoG	Post: NS	Follow-up: S (2/6 outcomes)
	Pelosin et al., 2018	!	- N = 64	Strategies to circumvent FoG	Post: NR	Follow-up: NR
Stroke	Franceschini et al., 2012	!	+ N = 102	Functional upper limb activities	Post: S (1/7 outcomes)	Follow-up: S (1/7 outcomes)
	Sale et al., 2014	!	- N = 67	Functional upper limb activities	Post: S (4/6 outcomes)	Follow-up: S (4/6 outcomes)
	Mancuso et al., 2021	!	• N = 36	Functional upper limb activities	Post: S (1/4 outcomes)	Follow-up: NA
Older adults	Rojasavastera et al., 2020	!	+ N = 33	Walking	Post: S (2/6 outcomes)	Follow-up: S (2/6)
Dual-task le	earning	I		<u> </u>	<u> </u>	
Stroke	An et al., 2021	!	- N = 30	Activities of daily living	Post: S (1/1 outcomes)	Follow-up: NA
	Fishbein et al., 2019	! (- N = 22	Gait training	Post: NS	Follow-up: NA
	Meester et al., 2019	<u> </u>	- N = 50	Walking	Post: NS	Follow-up: NA
Orthopaedic	Conradsson & Halvarsson, 2019	•	+ N = 68	Balance training programme	Post: S (10/32 outcomes)	Follow-up: NA
	Karagül et al., 2023		- N = 43	Balance exercises	Post: S (4/10 outcomes)	Follow-up: NA
	Konak et al., 2016	!	+ N = 42	Static and dynamic balance	Post: S (3/6 outcomes)	Follow-up: NA

	Uzunkulaoğlu et al., 2020	!	+	N = 50	Balance training programme	Post: NS	Follow-up: NA
	Vaillant et al., 2006	•	•	N = 56	Walking and balancing	Post: S (1/4 outcomes)	Follow-up: S (1/4 outcomes)
Dementia	Chen et al., 2018	!	•	N = 28	Walking	Post: NS	Follow-up: NS
	Ghadiri et al., 2022	!	+	N = 38	Walking and manipulative skills	Post: S (2/9 outcomes) ³	Follow-up: S (2/ 9 outcomes) ³
	Lemke et al., 2018	+	•	N = 105	Walking and balance	Post: S (25/55 outcomes)	Follow-up: S (10 /55 outcomes)
	Menengiç et al., 2022	!	+	N = 20	Simple chair- based exercises	Post: S (4/6 outcomes)	Follow-up: NA
	Schwenk et al., 2010	!		N = 61	Walking and balance	Post: S (1/2 outcomes)	Follow-up: NA
Parkinson's	Fernandes et al., 2015	!	•	N = 15	Balance training	Post: S (2/5 outcomes)	Follow-up: NA
	Geroin et al., 2018	+	+	N = 121	Gait and functional training	Post: S (14/26 outcomes)	Follow-up: S (14/26 outcomes)
	Jäggi et al., 2023	!	+	N = 40	Balance and coordination	Post: NS	Follow-up: NA
	Park et al., 2021	•	•	N = 12	Drumming	Post: S (1/13 outcomes)	Follow-up: NA
	Silva et al., 2019, 2023	!	•	N = 25	Aquatic exercise	Post: S (4/6 outcomes), NR (2/6 outcomes)	Follow-up: S (4/6 outcomes), NR (2/6 outcomes)
	do Nascimento Silva et al., 2021	•	•	N = 10	Gait and balance training	Post: NS	Follow-up: NA
	Valenzuela et al., 2020	!	+	N = 40	Gait training	Post: S (11/20 outcomes)	Follow-up: Post S (11/23 outcomes)
	Yang et al., 2019	!	+	N = 18	Gait training	Post: S (2/21 outcomes)	Follow-up: NA
Older adults	Brustio et al., 2017	!	+	N = 60	Balance and walking	Post: NS	Follow-up: NA
	Pessoa et al., 2020	!	•	N = 30	Walking and balance exercises	Post: S (3/6 outcomes)	Follow-up: NA
	Gregory et al., 2016	!	+	N = 44	Aerobic exercises	Post: S (3/6 outcomes)	Follow-up: S (3/6 outcomes)
	Hiyamizu et al., 2012	!	•	N = 36	Strength and balance training	Post: NS	Follow-up: NA
	Javadpour et al., 2022	+	+	N = 69	Balance training	Post E1 vs C: S (10/10 outcomes) Post E2 vs C: S (9/10 outcomes)	Follow-up: NA
	Kitazawa et al., 2015	!	-	N = 60	Step exercise programme	Post: NS	Follow-up: NA
	Castillo de Lima et al., 2023	•	•	N = 16	Agility training	Post: NS	Follow-up: NA
	Nascimento et al., 2023		+	N = 44	Walking and balancing	Post: NR	Follow-up: NA

	Nematollahi et al., 2016	•		N = 44	Balancing	Post: NS	Follow-up: NA
	Norouzi et al., 2019	!	•	N = 60	Resistance training	Post E1 vs E2 & C: S (1/1 outcome)	Follow up E1 vs E2 & C: S (1/1 outcome)
	Plummer-D'Amato et al., 2012	!	•	N = 17	Walking and balancing	Post: NS	Follow-up: NA
	Raichlen et al., 2020	!	+	N = 74	Stationary biking	Post: NS	Follow-up: NA
	Sinaei et al., 2016	!	-	N = 24	Balance training	Post: NS	Follow-up: NA
	Tasvuran Horata et al., 2021	•	+	N = 32	Walking and balancing	Post: S (5/8 outcomes)	Follow-up: NA
	Trombetti et al., 2011	+	+	N = 134	Balance training	Post: S (8/17 outcomes)	Follow-up: NA ²
	Uemura et al., 2012	!	-	N = 15	Agility and strength	Post: NR	Follow-up: NA
	Wollesen et al., 2015	!		N = 38	Walking and Balancing	Post: S (7/36 outcomes)	Follow-up: NA
	Wollesen et al., 2017A	!	+	N = 78	Walking and balancing	Post: S (8/22 outcomes)	Follow-up: NA
	Wollesen et al., 2017B	•	+	N = 95	Walking and balancing	Post: S (3/12 outcomes)	Follow-up: NA
	Yamada et al., 2011A	•	+	N = 84	DVD group training	Post: S (1/4 outcomes)	Follow-up: NA
	Yamada et al., 2011B	!	+	N = 53	DVD group training	Post: NR	Follow-up: NA
	You et al., 2009	•	•	N = 13	Gait training	Post: NR	Follow-up: NA
Older adults with balance impairments	Azadian et al., 2016	!	•	N = 30	Gait training and balancing	Post E1 & E2 vs C: S (5/13 outcomes) Post E2 vs E1 & C: S (3/13 outcomes)	Follow-up: NA
	Khan et al., 2018	!	-	N = 39	Balance training	Post: S (2/4 outcomes) ³	Follow-up: NA
	Silsupadol et al., 2009A & B	!	+	N = 21	Balance training	Post E1 & E2 vs C: S (2/10 outcome) Post E1 vs E2 & C: S (1/10 outcome)	Follow-up: NA
Older adults with history of falls	Park et al., 2022	!	+	N = 58	Walking and balance training	Post: S (2/2 outcomes)	Follow-up: NA
Older adults with cognitive	Delbroek et al., 2017	!	•	N = 20	BioRescue balance training	Post: NR	Follow-up: NA
impairments	Kuo et al., 2022	!	+	N = 30	Walking	Post: E1 & E2 vs C: S (4/20 outcomes)	Follow-up: E2 vs C: S (4/20 outcomes)
	Parial et al., 2023	+	+	N = 60	Dancing	Post: NR	Follow-up: NR

C: control group; ADL: activities of daily living; FoG: Freezing of Gait; S: significant (p < 0.05); NS: not significant (p > 0.05); NR: not reported; NA: not applicable; ¹ task trained in experimental condition; ² cross-over trial; ³ effects in favour of control group

Reference	Population	Intervention	Amount of supervised practice	Measurement instruments, moments, and outcome
Jie et al., 2021	N = 79 persons after stroke in chronic phase	<u>Task trained in experimental group</u> : Walking. The to-be-improved gait parameter was chosen based on the therapist's expertise and the participants' needs.		<u>Measurement instrument:</u> - 10 Meter Walk Test - Dual Task Costs motor task - Dual Task Costs cognitive task - Modified Dynamic Gait Index
	<u>Analogy learning group:</u> n = 38; 64.6 yrs (SD: 9.4)	A learning environment was created where participants were not (or minimally) aware of the underlying rules of the practised motor skill. Participants received <i>personalised analogy</i> <i>instructions</i> based on their individual walking problems and preferences.	9 sessions of 30 minutes in 3 weeks	<u>Measurement moment:</u> Pre- and post-intervention and 4-week follow-up <u>Between-group differences:</u> No significant differences in any of the outcomes
	Explicit learning group: n = 41; 67.8 yrs (SD: 11.6)	A learning environment was created so participants were very aware of the learning process. Participants received <i>detailed explicit instructions</i> on how to improve their gait performance.	9 sessions of 30 minutes in 3 weeks	

Table 3. Detailed study characteristics of one analogy learning study STROKE

N = number of participants in total, n = number of participants per group, SD = standard deviation, NA = not applicable, NR = not reported

Reference	Population	Intervention	Amount of supervised practice	Measurement instruments, moments, and outcome
Kessels et al., 2009	N = 60 persons with mild-to- moderate, severe dementia, or no dementia Errorless learning group: Group 1 – severe dementia	Task trained in experimental group:Functional arm-hand tasks, e.g. removing a cork from a tube.To prevent errors, participants received cues before completing a sequence of	1 session (duration of session NR)	Measurement instruments: - Behavioural Assessment of the Dysexecutive Syndrome (BADS) Measurement moments:
	n = 10; 83.6 yrs (SD: 8.1) Group 2 - mild-to-moderate dementia n = 10; 76.5 yrs (SD: 7.9) Group 3 - controls: no dementia n = 10; 72.7 yrs (SD: 11.0)	the to-be-completed task (e.g. 'You can use the hook to remove the lid').		Pre- and post-intervention and 1-3 days follow-up <u>Between-group differences:</u> Difference in task performance on the BADS in favour of the errorless learning groups in persons with severe, mild-to-moderate, or no dementia.
	Trial-and-error learning group: Group 1 - severe dementiaInitially, cues were not complete the task. Cues were only provided (in the second instance) if they were unable to find and complete the correct next step, i.e. errors were made.1 session (duration of session NR) $n = 10; 83.2 \text{ yrs} (SD: 7.1)$ Group 2 - mild-to-moderate dementia $n = 10; 77.1 \text{ yrs} (SD: 9.4)$ Group 3 - controls: no dementia $n = 10; 71.9 \text{ yrs} (SD: 8.9)$ Initially, cues were not provided (in the second instance) if they were unable to find and complete the correct next step, i.e. errors were made.1 session (duration of session NR)			
Voigt- Radloff et al., 2017	N = 161 persons with Alzheimer's or mixed-type dementia	<u>Task trained in experimental group</u> : By shared decision-making, participants practised two tasks relevant to daily living.		Measurement instruments: Core Elements Method (CEM: a 7-point scale for each task where 1 = not performed at all as trained by the therapist; 7 = performed exactly as trained by the
	Errorless learning group: n = 81; 77.1 yrs (SD: 7.8)	The therapist divided the task into appropriate steps, demonstrated and (verbally) guided the participants through the steps. If potential errors occurred, then the therapist anticipated through providing a short demonstration of the correct performance, i.e. errors were prevented	9 sessions of 60 min in 10 weeks	therapist) <u>Measurement moments:</u> Pre- and post-intervention, and 6- and 16-week follow up <u>Between-group differences:</u> No significant differences in any of the outcomes.
	Trial-and-error group: n = 80; 76.1 yrs (SD: 6.8)	Participants were asked to perform the task but did not receive instructions or demonstration. After 3 insufficient trials, open-ended questions were asked about the purpose of the task to find solutions.	9 sessions of 60 min in 10 weeks	

Table 4 (continued). Detailed study characteristics of three studies on errorless learning and trial and error

ORTHOPAEL	DICS			
Reference	Population	Intervention	Amount of supervised practice	Measurement instruments, moments, and outcome
Donaghey et al., 2010	N = 30 persons with unilateral transtibial amputations	<u>Task trained in experimental group</u> : Fitting a prosthetic limb.	All participants were first shown how to put on the prosthetic limb.	Measurement instruments: Video analyses of the final trial included: - Total number of correct steps - Number of omissions
	Errorless learning group: n = 15; 62 yrs (SD: 14.6)	The participants were 'talked through' the sequence of tasks, such that they were unable to make any errors. Participants received the appropriate limb parts	1 session of 15-30 min	 Number of deviations Number of hesitations Time taken to complete the fitting sequence
		needed to move correctly to the next stage of the fitting sequence.		<u>Measurement moments:</u> Post-intervention
	Trial-and-error group:	Learning proceeded via a trial-and-error	1 session of 15-30	
	<i>n</i> = 15; 66 yrs (SD: 6.8)	process.	min	Between-group differences: Difference in correct steps in the fitting sequence and number of errors in favour of the errorless learning group

N = number of participants in total, n = number of participants per group, SD = standard deviation, NA = not applicable, NR = not reported, BADS = Behavioural Assessment of the Dysexecutive Syndrome,

Table 5. Detailed study	characteristics of 11	studies on mental practice
-------------------------	-----------------------	----------------------------

PARKINSO Reference	Population	Intervention	Amount of	Measurement instruments, moments, and	
Reference	Fopulation		supervised practice	outcome	
Braun et al., 2011	N = 47 persons with Parkinson's	<u>Task trained in experimental group:</u> Mobility tasks, e.g. walking and sit-to-stand exercises.		<u>Measurement instruments:</u> - Visual Analogue Scale on walking performance - Timed Up and Go	
	$\frac{\text{Mental practice group:}}{n = 25; 70.0 \text{ yrs (SD: 8.0)}}$	Usual care according to national guidelines and embedded mental practice, based on a pre-described 4-phase protocol (individual or group). Unguided mental practice was encouraged.	12 sessions of 30 min (or 6 sessions of 60 min) in 6 weeks	- 10-Metre Walking Test <u>Measuring moments:</u> Pre- and post-intervention and 1-month follow-up	
	Control (relaxation) group: n = 22; 69.0 yrs (SD: 8.0)	Usual care according to national guidelines and embedded relaxation therapy, based on the principles of progressive muscle relaxation (individual or group). Unguided relaxation therapy was encouraged.	12 sessions of 30 min (or 6 sessions of 60 min) in 6 weeks	Between-group differences: No significant differences in any of the outcomes.	
El-wishy et al., 2013	N = 26 persons with Parkinson's	Task trained in experimental group: Mobility task and gait performance		<u>Measurement instruments:</u> - Gait speed - Step length	
	Locomotor imagery training group: n = 13; 71.0 yrs (SD: 4.2)	Protocolised physical therapy and locomotor imagery training. Participants watched 2 videos of a healthy older adult and patient walking (displayed from anterior, posterior, and side views). Motor imagery in accordance with a five-stage protocol: progressive relaxation, external imagery (analysis of task sequences), problem identification, internal imagery, and mental rehearsal.	12 sessions of 50-70 min in 4 weeks	 Hip excursion Knee excursion Ankle excursion Functional Gait Assessment (FGA) Measuring moments: Pre- and post-intervention <u>Between-group differences:</u> Differences in gait speed and stride length in favour the locomotor imagery training group. The ankle, kne 	
	$\frac{\text{Control (physical therapy)}}{\text{group:}}$ $n = 13; 72.0 \text{ yrs (SD: 3.5)}$	Protocolised physical therapy training programme. Participants watched a documentary television programme on topics related to health for the same period of time.	12 sessions of 50-70 min in 4 weeks	and hip excursions were larger in the imagery train group. Difference on the FGA in favour of the image training group.	

ORTHOPAE	EDICS			
Reference	Population	Intervention	Amount of supervised practice	Measurement instruments, moments, and outcome
Paravlic et al., 2019	N = 34 persons after knee arthroplasty Movement imagery group	Task trained in experimental group: voluntary isometric knee extension contraction.Routine physical therapy plus movement	Daily 45-minute continuous passive- motion session and various functional everyday movement exercises. 20 sessions of 9 min	Measurement instruments: - Maximal isometric knee extension strength - 30-second chair stand test - Self-selected gait speed - Self-selected gait speed DT - Brisk-paced gait speed DT - Brisk-paced gait speed DT
	<u>(Mlp):</u> n = 17; 62.2 yrs (SD: 4.9)	imagery. MI was practised both during hospitalisation and at home. During the hospitalisation period, participants had been advised to imagine maximal voluntary isometric contractions. After discharge, at home, the MI was supported by an audio description (mp3 file) of the MI session.	in 4 weeks	 Single support period Double support period Stride length Cadence Self-reported physical function <u>Measuring moments:</u> Pre- and post-intervention
	<u>Control group:</u> n = 17; 60.0 yrs (SD: 5.7)	Routine physical therapy (no MI).	NA	Between-group differences: Differences in maximal isometric knee extension strength, sit-to-stand performance, self-selected gait speed (in single- and dual-task conditions), and brisk- paced gait speed (in single- and dual-task conditions) in favour of the Mlp.

Table 5. Detailed study characteristics of 11 studies on mental practice (continued)

Table 5. Detailed study characteristics of 11	studies on mental practice (continued)
---	---

Reference	Population	Intervention	Amount of	Measurement instruments, moments, and
			supervised practice	outcome
Braun et al., 2012	N = 36 persons after stroke in the subacute phase	<u>Task trained in experimental group:</u> Functional tasks: walking, one self-chosen arm activity and one leg activity.	Multi-professional rehabilitation for 6 weeks.	Measurement instruments: - Numeric Rating Scale - Rivermead Mobility Index
intervention	$\frac{\text{Mental practice}}{\text{intervention:}}$ $n = 18; 77.7 \text{ yrs (SD: 7.2)}$	Mental practice based on a 4-stage framework embedded in therapy as usual. Participants were encouraged to practice unguided imagery training.	In some patients, between 10-20 minutes were added to the regular rehabilitation programme.	- Barthel Index - Berg Balance Scale - Motricity Index - Nine-Hole Peg Test - 10-Metre Walking Test
	<u>Control group:</u> n = 18; 77.9 yrs (SD: 7.4)	Therapy as usual, and participants were encouraged to practice physically (unguided).	NR	<u>Measuring moments:</u> Pre- and post-intervention, 6-month follow-up <u>Between-group differences:</u> No significant differences in any of the outcomes.
Dickstein et al., 2013	N = 23 persons after stroke in the chronic phase	<u><i>Task</i></u> : Walking tasks based on patients' goals.		Measurement instruments: - 10-Metre Walking Test
u., 2010	Integrated motor imagery: n = 12, 71.3 yrs (SD: NR)	Individual integrated motor imagery with three standardised imagery scripts (one/week) combining kinesthetics, visual imagery, and motivational imagery.	12 sessions of 15 min in 4 weeks	 Falls-Efficacy Scale Step activity monitor Maximal activity (number of steps taken/min during the most active hour of the day
	$\frac{Control group (before}{cross-over):}$ <i>n</i> = 11, 72.2 yrs (SD: NR)	Physical therapy for the affected upper extremity with three standardised types of exercises (one/week).	12 sessions of 15 min in 4 weeks	Measuring moments: Pre- and post-intervention, 2-week follow-up
				Between-group differences: No significant differences in any of the outcomes.

Table 5. Detailed study characteristics of 11 studies on mental practice (continued)

Reference	Population	Intervention	Amount of	Measurement instruments, moments, and
			supervised practice	outcome
Guerra et al., 2022	N = 16 persons after stroke in the subacute phase	<u>Task trained in experimental group</u> : standing up from a chair and walking.	Sessions within both groups were followed by a physical practice session of 40 min.	Measurement instruments: - Timed Up and Go Test - Gait speed - Timed Up and Go Test – Assessment of Biomechanical Strategies - Muscle strength - Hip abduction (left and right) - Hip flexion and extension (left and right) - Knee flexion and extension (left and right) - Ankle dorsi- and plantarflexion (left and right) Measuring moments: Pre- and post-intervention Between-group differences: No significant differences in any of the outcomes.
	$\frac{\text{Mental practice group:}}{n = 8; 61.5 \text{ yrs (range 59.5-} 65.5)}$	Mental practice based on a 5-stage protocol: physical practice, familiarisation with kinematic components, memorisation, relaxation, and mental practice.	12 sessions of 30 min in 4 weeks	
	Cognitive training group: n = 8; 66.5 yrs (range 57.0-74.5)	Cognitive exercise related to memorising, naming, and reasoning activities.	12 sessions of 30 min in 4 weeks	
letswaart et al., 2011	N = 121 persons after stroke (within 6 months post-stroke)	<u>Task trained in experimental group</u> : A variety of elementary movements, goal-directed movements, and activities of daily living of the upper limb.	All participants received physical therapy and normal care.	Measurement instruments: - Action Research Arm Test score - Grip strength - Manual dexterity performance speed - Barthel Index - Functional limitations profile Measuring moments: Pre- and post-intervention Between-group differences: No significant differences in any of the outcomes.
	<u>Motor imagery training:</u> n = 41; 69.3 yrs (SD: 10.8)	Motor imagery according to a standardised protocol which did not allow tasks to be individualised.	12 sessions of 45 min in 4 weeks	
	Attention-placebo control: n = 39; 68.6 yrs (SD: 16.3)	Training of mental rehearsal unrelated to motor control such as visual imagery of objects. Received the same amount of attention as the motor imagery training group.	12 sessions of 45 min in 4 weeks	
	Normal care: n = 42; 64.4 yrs (SD: 15.9)	Normal care with no additional training.	NA	

Table 5. Detailed study characteristics of 11 studies on mental practice (continued)	tudy characteristics of 11 studies on mental practice (conti	nued)
--	--	-------

STROKE	Deputation	Intervention	Amount of	Measurement instruments, memorie, and
Reference	Population	Intervention	Amount of supervised practice	Measurement instruments, moments, and outcome
Liu et al., 2004	N = 46 people after stroke (average 13.8 days after stroke) <u>Mental imagery:</u> n = 26; 71.0 yrs (SD: 6.0) <u>Functional retraining:</u> n = 20; 72.7 yrs (SD: 9.4)	Task trained in experimental group: ADLtasks incl. household, cooking, and shoppingtasks.Mental imagery-based intervention accordingto a 9-step protocol (task analysis, problemidentification, task performance) guided by acomputer program.A functional retraining programme with ademonstration, then practice. Patients wererequired to practise the same tasks followinga sequence and training schedule similar tothat of the mental imagery programme.	15 sessions of 60 min in 3 weeks 15 sessions of 60 min in 3 weeks	Measurement instruments: - Average performance of 5 trained tasks (Week 1) - Average performance of 5 trained tasks (Week 2) - Average performance of 5 trained tasks (Week 3) - Average performance 5 untrained tasks (Week 3) - Average performance of 5 trained tasks (Week 3) - Average performance of 5 trained tasks (Week 3) - Average performance of 5 trained tasks (follow-up) - Fugl-Meyer Assessment Measure moments: Pre- and post-intervention, 1-month follow-up Between-group differences: Differences in performance assessments of the trained and untrained tasks in favour of the mental imagery
Liu et al., 2009	N = 33 persons in the acute phase of recovery $\frac{Mental imagery:}{n = 16; 70.8 \text{ yrs (SD: 9.3)}}$ $\frac{Functional rehabilitation:}{n = 17; 69.7 \text{ yrs (SD: 7.4)}}$	Task trained in experimental group:ADLtasks incl. household, cooking, and shoppingtasks.Mental imagery programme includingtruncating the task (chunking), self-reflectingon deficits in performing it, feedback (usingvideo playback), mentally rehearsing as ifperforming it (rehearsal), and actuallycarrying the task out.Conventional occupational therapy involvingthe demonstration and practice of the taskunder supervision.	1-hour daily physical therapy – mobilisation, strengthening, and walking exercises 15 sessions of 60 min in 3 weeks 15 sessions of 60 min in 3 weeks	group at Week 2, Week 3, and follow-up. <u>Measurement instruments:</u> - Performance of 5 trained ADL tasks - Performance of 3 untrained ADL tasks <u>Measure moments:</u> Pre- and post-intervention <u>Between-group differences:</u> Differences were for 3 trained tasks (fry vegetables with meat, tidy table after meal, and go to park) and two untrained tasks (clean refrigerator, go to resource centre) in favour of the intervention group.

Table 5. Detailed study characteristics of 11 studies on mental practice (continued)

STROKE				
Reference	Population	Intervention	Amount of supervised practice	Measurement instruments, moments, and outcome
Malouin et al., 2009	N = 12 persons after stroke in the chronic phase	<u>Task trained in experimental group:</u> Standing up from a chair and sitting down.		Measurement instruments: - Loading of the affected leg whilst rising. - Loading of the affected leg when sitting down.
	$\frac{\text{Mental practice + physical}}{\text{practice:}}$ $n = 5; 61.3 \text{ yrs (SD: 7.2)}$ $\frac{\text{Cognitive practice +}}{\text{physical practice:}}$ $n = 3; 61.0 \text{ yrs (SD: 8.5)}$	A combination of mental practice with physical repetitions including preparation, instructions, mental repetitions, auto- estimation of motor imagery vividness, physical repetitions, and rest periods. A combination of cognitive training (e.g. mental calculation, recall of numbers, questions about sports) with physical	12 sessions of 60 min in 4 weeks 12 sessions of 60 min in 4 weeks	Measuring moments: Pre- and post-intervention, 3-week follow-up Between-group differences: Differences in limb loading whilst both standing up and sitting down in favour of the mental practice group post-intervention. No difference was found between the cognitive practice group and the group without training.
	<u>No training:</u> n = 4; 61.8 yrs (SD: 9.5)	repetitions and rest periods. No training.	NA	
Page et al., 2005	N = 11 persons after stroke in the chronic phase; 62.3 yrs (range, 53-71 yrs)	<u>Task trained in experimental group:</u> Functional movements of ADLs using affected arm, standardised for all patients of the experimental group.	All participants received therapy for the more affected arm for 12 sessions of 30 min in 6 weeks	Measurement instruments: - Motor Activity Log - Action Research Arm Test Measuring moments:
	$\frac{\text{Mental practice group:}}{n = 6; \text{ (SD: NR)}}$	Participants followed a pre-recorded audio mental practice intervention (audiotape) including relaxation, mental practice, and refocusing.	12 sessions of 30 min in 6 weeks	Pre- and post-intervention <u>Between-group differences:</u> Differences in the Action Research Arm Test were
	$\frac{\text{Control group:}}{n = 5: (\text{SD: NR})}$	Participants followed relaxation techniques according to a progressive relaxation protocol (audiotape).	12 sessions of 30 min in 6 weeks	found in favour of the mental practice group.

N = number of participants in total, n = number of participants per group, SD = standard deviation, NA = not applicable, NR = not reported, FGA = Functional Gait Assessment

Reference	Population: Orthopaedic	Intervention and task	Amount of supervised practice	Measurement instruments, moments, and outcome
Bellelli et al., 2010	N = 60 persons after hip fracture or hip or knee replacement	Task: Daily actions with the leg or trunk.	Conventional post- orthopaedic rehabilitation programme for 1 hour a day, 6 days a week, for 3 weeks	Measurement instruments: - Functional Independence Measure (FIM) at discharge - FIM absolute functional gain (AFG) (change in scores from admission) - FIM absolute functional efficiency (AFG / length of stay) to discharge
	Action observation group: n = 30; 71.9yrs (SD: 8.4)	Participants observed 3 short movies showing an actor performing daily actions with the leg or trunk (e.g. moving lower limbs, walking). Each short movie included 4 different 2-minute actions. After observation, participants performed the observed actions.	18 sessions of 24 min in 3 weeks	 FIM relative functional gain (AFG / (maximal possible FIM score – actual admission FIM) Motor FIM subscore at discharge Motor FIM subscore AFG Tinetti at discharge Tinetti AFG Use of walking aids
	<u>Control group:</u> n = 30; 71.8yrs (SD: 6.9)	Participants observed short movies (for the same time as patients in the case group) showing scenes with no motor content (e.g. geographic documentaries). After observation, participants performed the same actions as in the experimental group.	18 sessions of 24 min in 3 weeks	Measurement moments: Pre- and post-intervention Between-group differences: Between-group differences were found for the following outcomes in favour of the action observation group: FIM absolute functional gain, absolute functional efficiency, relative functional gain, Motor FIM subscore AFG, Tinetti AFG, and use of walking aids.
Villafañe et al., 2017	N=31 persons after primary hip replacement	Task: Mobilisation exercises and transfer practice.	Both groups: Continuous Passive Movements	Measurement instruments: - Pain - Barthel index - Active flexion - Short Form-36 – motor
	Action observation group: n = 14; 70.4 yrs (SD:7.5)	Participants watched a video of the exercise before performing independent exercise.	20 sessions (twice a day) of 30 min in 2 weeks	Active extension Passive flexion Passive extension Active extension Acti
	<u>Control group:</u> n = 17; 70.1 yrs (SD:7.7)	Participants watched a video nature scene before performing independent exercise.	20 sessions (twice a day) of 30 min in 2 weeks	Pre- and post-intervention <u>Between-group differences:</u> Between-group differences were found for the followin outcomes in favour of the action observation group: active flexion and extension and Tinetti.

Table 6. Detailed study characteristics of eleven studies on observational learning

Table 6. Detailed study characteristics of eleven studies on observational learning (continued)

Reference	Population	Intervention and task	Amount of supervised practice	Measurement instruments, moments, and outcome
Agosta et al 2017	N = 25 persons with PD	Task: Strategies useful in circumventing FOG.		Measurement instruments: - Unified Parkinson's Disease Rating Scale III (1x off, 1x
	Action observation training (AOT): n = 12; 69.0 yrs (SD: 8.0 yrs)	Participants watched videos of strategies useful in circumventing freezing of gait (FOG) episodes; auditory cues were associated with the movements. Afterwards, patients were asked to imitate the observed actions to the beat of the auditory cues.	12 sessions of 60 min in 4 weeks	 on) Freezing of Gait Questionnaire Unified Parkinson's Disease Rating Scale II – FOG (1x off, 1x on) Parkinson's Disease Questionnaire (PDQ-39) Berg Balance Scale 10-Metre Walking Test (1x comfortable, 1x speed)
	Landscape: n = 13; 64.0 yrs (SD: 7.0 yrs)	Performance of the same movements/actions used for the AOT group in the same order and amount of time with the same instructions, but video clips of landscapes were shown for the same length of time.	12 sessions of 60 min in 4 weeks	Measuring moments: Pre- and post-intervention, 4-week follow-up Between-group differences: Differences were found on the UPDRS III ON in favou of the AOT intervention.
Jaywant et al 2016	N = 23 persons with PD	Task: Watching and judging videos.		Measurement instruments: Measured in three conditions: straight line, walking with
	Gait observation: n = 13; 63.7 yrs (SD: 6.2)	Participants viewed videos of actors with and without PD who were walking. They judged whether their walking in each video appeared healthy or resembled a PD-like gait pattern.	8 sessions, 1 session per day for 8 days	turns, dual-task - Walking speed (m/s) - Stride frequency (strides/s) - Walking speed variability - Stride frequency variability - Stride length (m) - Swing time (% of stride) - Stride length variability - Swing time % variability
	Landscape observation: n = 10; 65.8 yrs (SD: 8.7)	Participants viewed videos of landscapes with moving water in oceans, rivers, lakes, and waterfalls. Participants judged whether the water was moving 'roughly' or 'calmly'.	8 sessions, 1 session per day for 8 days	 Gait asymmetry Gait asymmetry Home walking assessment (accelerometer) Stride frequency Number of walking periods Duration of each walking period Parkinson's Disease Questionnaire (PDQ-39) Measuring moments: Pre- and post-intervention Between-group differences: No between-group differences were found in any of the outcomes.

Reference	Population	Intervention and task	Amount of	Measurement instruments moments and
Reference	Fopulation			Measurement instruments, moments, and outcome
			supervised	outcome
			practice	
Mezzarobba	N = 22 persons with PD	Task: Gait-related movements to circumvent	All participants were	Measurement instruments:
et al., 2018		freezing of gait.	instructed not to	2018
& 2020			practice further	- New Freezing of Gait Questionnaire (NFOGQ)
			rehabilitation/physioth	- Unified Parkinson's Disease Rating Scale (UPDRS) II
	Action choon ation plus	Action charaction plus conification was	erapy treatments.	- Unified Parkinson's Disease Rating Scale (UPDRS) III
	Action observation plus sonification:	Action observation plus sonification was applied. Participants watched eight videos with	16 sessions of 60 min in 8 weeks	- Modified Parkinson's Activity Scale - Berg Balance Scale (BBS)
	n = 12;74.7 yrs (SD: 5.9)	eight different gait-related movements (e.g.	III o weeks	- 6-min Walking Test
	<i>II</i> = 12, <i>I</i> = <i>I</i> (30, 3.3)	weight shifting). Each video was composed of		- Timed Up and Go
		images and sounds (obtained with		- 39-item PD Questionnaire (PDQ39) – mobility
		sonification). Afterwards, patients performed		- 39-item PD Questionnaire – activities of daily living
		the actions for the same time twice (once		- 39-item PD Questionnaire – emotional well-being
		without watching and once while watching		- 39-item PD Questionnaire – stigma
		again).		- 39-item PD Questionnaire – social support
	Cue control:	The same eight motor gestures were	16 sessions of 60 min	 - 39-item PD Questionnaire – cognitions
	<i>n</i> = 10; 72 yrs (SD: 5.8)	performed also in the cue control group with	in 8 weeks	- 39-item PD Questionnaire – communication
		the same order and amount of time by using		- 39-item PD Questionnaire – bodily discomfort
		attentional strategies (e.g. stripes on the floor		- 39-item PD Questionnaire – total
		on beat of the metronome).		- Centre of Mass (COM)
				- Centre of Pressure (COP) – time - Centre of Pressure (COP) – position
				(all during sit-to-walk task)
				Measuring moments:
				Pre- and post-intervention, 4-week and 12-week follow-
				up
				Between-group differences:
				Between-group differences were found in favour of the
				action observation group at all three measurement
				moments for NFOGQ, UPDRS III, PDQ39 – mobility,
				and PDQ39 – bodily discomfort. Between-group
				differences were also found in favour of the action
				observation group for PDQ39 – total and UPDRS II (4 and 12 weeks), BBS (4 weeks), and the 6-min walking
				test (12 weeks), BBS (4 weeks), and the 6-min waiking test (12 weeks). Significant differences were found in
				the COP profiles.
L				

Table 6. Detailed study characteristics of eleven studies on observational learning (continued)

Reference	Population	Intervention and task	Amount of supervised practice	Measurement instruments, moments, and outcome
Pelosin et al., 2010	N = 18 persons with PD	<u>Task:</u> Strategies useful in circumventing freezing of gait.		<u>Measurement instruments:</u> - Freezing of Gait Questionnaire (FOG-Q) - Freezing of Gait (FOG) diary (number of FOG
	Action observation: n = 9; 68.8 (SD: 4.1)	Participants watched six 6-min video clips twice each showing strategies to prevent FOG. After observation, patients were asked to practice (for the remaining time of the session – 36 minutes).	12 sessions of 60 min in 4 weeks	episodes, three conditions: start, turn, and obstacle) -Timed Up and Go Test -10-Metre Walking Test - Tinetti Scale - 39-item PD questionnaire
	Landscape observation: n = 9; 70.2 (SD: 6.8)	Participants watched videos with landscape pictures for the same amount of time. They performed the same movement as the experimental group.	12 sessions of 60 min in 4 weeks	Measuring moments: Pre- and post-intervention, 4-week follow-up Between-group differences: Between-group differences were found in favour of action observation group for the FOG-Q (at follow-u and the number of FOG episodes at follow-up (over and for the start condition).
Pelosin et al., 2018	N = 64 persons with PD	<u>Task:</u> Strategies useful in circumventing freezing of gait (FOG).		<u>Measurement instruments:</u> - A new FOG questionnaire - Timed Up and Go Test - 10-Metre Walking Test - Berg Balance Scale
	<u>Action observation:</u> n = 32; 70.4 (SD: 4.5)	Participants watched six 6-min video clips twice each showing strategies to prevent FOG. After observation, patients were asked to practice (for the remaining time of the session – 36 minutes).	10 sessions of 45 min in 5 weeks	Measuring moments: Pre- and post-intervention, 4-weeks follow-up Between-group differences: Between-group differences were not reported.
	Landscape observation: n = 32; 72.8 (SD: 3.1)	Participants watched videos with landscape pictures for the same amount of time. They performed the same movement as the experimental group.	10 sessions of 45 min in 5 weeks	

Table 6. Detailed study characteristics of eleven studies on observational learning (continued)

Reference	Population	Intervention and task	Amount of supervised practice	Measurement instruments, moments, and outcome
Franceschini et al., 2012	N = 102 persons after stroke in the subacute phase	<u>Task</u> : 20 different daily routine tasks carried out with the upper limb (e.g. drinking from a glass, combing hair).	All participants underwent inpatient rehabilitation with at least 3 hours/day of physiotherapy. 20 sessions of 2 x 15 min in 4 weeks	Measurement instruments: - Frenchay Arm Test - Fugl-Meyer Test - Box and Block Test - Ashworth Scale – Shoulder
	Effect of action <u>observation:</u> n = 53; 67.0 yrs (SD: 12.4)	Participants watched a video of one of the 20 tasks and imitated the action under supervision and with verbal feedback and assistance if needed.		 Ashworth Scale – Elbow Ashworth Scale – Wrist Functional Independence Measure – Motor Score <u>Measurement moments</u>: Pre- and post-intervention, 4-5 months follow-up
	<u>'Sham' observation:</u> n = 49; 65.7 yrs (SD: 11.9)	Participants were shown 5 static images displaying objects and executed a cognitive task. They performed limb movements according to a standard sequence, simulating those performed by the EG, involving shoulder and elbow joint mobilisation.	20 sessions of 2 x 15 min in 4 weeks	Between-group differences: Differences in favour of the action observation group were found on Box and Block Test post-intervention and at follow-up.
Mancuso et al., 2021	N = 36 persons with stroke in acute phase	Task: Functional activities with the upper limbs. All participants received conventional therapy with a range of different patient-tailored interventions, not involving AOT or TOT objects.	All subjects underwent rehabilitative treatment for 4 consecutive weeks, 5 days per week. Each session consisted of 60 min.	Measurement instruments: - Fugl-Meyer Assessment for Upper Extremity - Box and Block Test - Functional Independence Measure (FIM) - Modified Ashworth Scale Measurement moments: Pre- and post-intervention
	Action observation training (AOT): n = 16; median: 64.5 yrs (IQR: 15.8) (mean/SD: NR)	Participants observed 20 different videos of daily activities carried out with the upper limb and performed the activities afterwards (3 min of observation and 2 min of action performance for 3 motor sequences, repeated twice).	20 sessions of 30 min for 4 wks (additional to the rehabilitative treatment)	Between-group differences: Differences in favour of the action observation group were found for the FIM.
	Task-oriented training (TOT): n = 16; median: 76.5 yrs (IQR: 13.7) (mean/SD: NR)	Participants performed the same functional activities with the upper limbs, in both unimanual and bimanual modalities, without watching the video beforehand.	20 sessions of 30 min for 4 wks (additional to the rehabilitative treatment)	

Table 6. Detailed study characteristics of eleven studies on observational learning (continued
--

Reference	Population	Intervention and task	Amount of supervised practice	Measurement instruments, moments, and outcome
Sale et al., 2014	N = 67 persons after stroke in the subacute phase 66.5 yrs (SD: 12.7)	<u>Task</u> : Functional upper limb activities.	All subjects underwent in-patient rehabilitation consisting of at least 3 hours/day	Measurement instruments:- Fugl-Meyer Test (FMT) – all subjects- Fugl-Meyer Test – right hemiparetic subjects- Fugl-Meyer Test – left hemiparetic subjects- Box and Block Test (BBT)-all subjects- Box and Block Test – right hemiparetic subjects
	Action observation training: n = 33; data on age NR	Participants watched one of 20 videos with different routine actions carried out with the upper limb and performed the same movement afterwards.	20 sessions of 2x15 mins for 4 weeks	- Box and Block Test – left hemiparetic subjects <u>Measurement moments</u> : Pre- and post-intervention, and 4-5 months follow-up
	<u>Control group:</u> n = 34; data on age NR	Participants watched static images of objects and performed a cognitive task to keep their attention high. Afterwards, they performed the same movements as in the EC.	20 sessions of 2x15 mins for 4 weeks	Between-group differences: Between-group differences were found in favour of the action observation group for FM and BBT (post- intervention and follow-up, all subjects and left hemiparetic subjects).
Rojasav et al., 2020	N = 33 elderly persons with mild cognitive impairment	Task: Walking.		Measurement instruments: - Gait speed (m/s) - Stride time variability (% coefficient of variation)
	Action observationwith gait training (AOGT): $n = 11; 67.6$ yrs (SD:4.6)	Participants watched a video of walking acted out by a normal healthy individual followed by gait training.	12 sessions of 65 mins for 4-6 weeks	 Stride length variability (% coefficient of variation) in both single- and dual-task conditions Measurement moments:
	<u>Gait training (GT):</u> n = 11; 67.5 yrs (SD: 5.6)	Participants watched a video of abstract pictures followed by the same gait training as in the experimental group.	20 sessions of 15 mins for 4-6 weeks	Pre- and post-intervention, 4 wks follow-up Between-group differences:
	<u>Control group (CT):</u> n = 11; 65.7 yrs (SD: 2.5)	Participants received no training programme but were educated about dementia on the screening day.	1 session	Between-group differences between the AOGT and CT groups were found in favour of the AOGT group for gait speed during single-task and dual-task conditions post-intervention and at follow-up.

N = number of participants in total, n = number of participants per group, SD = standard deviation, NA = not applicable, NR = not reported, FIM = Functional Independence Measure, AFG = absolute functional gain, FOG = Freezing Of Gait, UPDR = Unified Parkinson's Disease Rating Scale, PDQ = Parkinson's Disease Questionnaire, NFOGQ = New Freezing of Gait Questionnaire, COP = Centre of Pressure, BBS = Berg Balance Scale, FOG-Q = Freezing of Gait Questionnaire, FIM = Functional Independence Measure, FMT = Fugl-Meyer Test, BBT = Box and Block Test, AOGT: = Action observation with gait training group, CT = control group

Reference	Population	Intervention	Amount of	Measurement instruments, moments, and
			supervised practice	outcome
An et al., 2021	N = 30 persons after stroke in sub-acute phase <u>Dual-task training group</u> (<u>DTG):</u> n = 15; 65.2 yrs (SD: 12.2)	Task trained in experimental group: Activities of daily living such as climbing stairs, making tea, folding tops or bottoms. The secondary task included: • Attention tasks: subtracting or counting numbers, reading words backwards, or simple word games. • Executive function tasks: reacting to a virtual situation, explaining the order of wearing clothes, talking about daily routines, making a shopping list, naming certain categories, e.g. types of drinks.	All participants received 10 min of occupational therapy 25 sessions of 20 min in 5 weeks	Measurement instruments: - Manual Function Test (MFT) <u>Measurement moments</u> : Pre- and post-intervention <u>Between-group differences:</u> Differences were found in the MFT in favour of the CT
	Single-task training: <i>n</i> = 15; 65.3 yrs (SD: 12.7)	Sensory stimulation training (paralysed side), upper extremity muscle strength training, cognitive and perceptual training, and fine motor skill training.	25 sessions of 20 min in 5 weeks	
Fishbein et al., 2019	N = 22 persons after stroke in chronic phase	Task trained in experimental group: Walking All participants trained on a treadmill.		Measurement instruments: - Timed Up and Go Test - 10-Metre Walk Test
	Dual-task walking group: n = 11; 64.4 yrs (SD: NR)	Walking while training with three VR games (ballgame, reactive boxing, and cleaning windows).	8 sessions of 20 min in 4 weeks	 Functional Reach Test Lateral Reach Test Activity-Specific Balance Confidence Berg Balance Scale Measurement moments:
	Single-task walking group: n = 11; 66 yrs (SD: NR)	Participants walked on a treadmill at a set speed.	8 sessions of 20 min in 4 weeks	Pre- and post-intervention, follow-up Between-group differences: No significant differences in any of the outcomes.

Table 7. Detailed study characteristics of 43 studies on dual-task learning

STROKE				
Reference	Population	Intervention and Task	Amount of supervised practice	Measurement instruments, moments, and outcome
Meester et al., 2019	N = 50 persons after stroke in chronic phase <u>Dual-task training group</u> (<u>DTG):</u> n = 26; 60.9 yrs (SD: 14.9)	Task trained in experimental group: Walking. All participants trained on a treadmill. Secondary tasks included listening or talking tasks: auditory Stroop task, serial subtraction, clock face task, letter fluency task, alternative uses, creativity task, radio (listening), planning of daily life activities.	20 sessions of 45 min in 10 weeks	Measurement instruments: walking distance was measured under single- and dua task walking. Step activity was measured with a StepWatch Activity Monitor™: - Walking distance - Dual tasking walking distance change (effect) - Dual tasking walking distance and cognitive responses
	Single-task training: n = 24; 62.3 yrs (SD: 15.5)	Participants were asked to walk with a focus on walking, with as little distraction as possible.	20 sessions of 45 min in 10 weeks	- Step activity per day <u>Measurement moments</u> : Pre- and post-intervention <u>Between-group differences:</u> No significant differences in any of the outcomes.
ORTHOPAL	EDIC			
Reference	Population	Intervention	Amount of supervised practice	Measurement instruments, moments, and outcome
Conradsson & Halvarson, 2019	N = 68 older adults with osteoporosis	Task trained in experimental group: Balance training programme.	•	Measurement instruments: Gait parameters were measured on the GAITRite walkway system under single- and dual-task walking:
	Dual-task training group (DTG): n = 43; 76.0 yrs (SD: 6)	Each session included seated, standing, and walking exercises targeting aspects of postural control. Concurrent motor and cognitive tasks were performed (e.g. counting, carrying objects).	36 sessions of 45 min in 12 weeks	- Step velocity - Step time - Step length - Stance time - Cadence - Step time asymmetry - Swing time - Swing time asymmetry - Step width - Stance time asymmetry - Step length asymmetry - Stance time asymmetry
	<u>Control group:</u> n = 25; 76.0 yrs (SD: 5)	Participants were encouraged to maintain their normal physical activities and were not restricted from participating in ongoing training regimens.	NA	<u>Measurement moments</u> : Pre- and post-intervention <u>Between-group differences:</u> Differences were found for cadence, swing time, and swing time asymmetry during normal gait and for step velocity, cadence, swing time, step time, swing time,

F		1	
			stance time, and step time variability during dual-
			tasking gait post-intervention in favour of the DTG.
Column Break Table	7. Detailed study characteristics of 43 studies	s on dual-task learning	(continued)

ORTHOPAE	ORTHOPAEDIC					
Reference	Population	Intervention	Amount of supervised practice	Measurement instruments, moments, and outcome		
Konak et al., 2016	N = 42 older adults with osteoporosis	Task trained in experimental group: Exercise programmes on static balance, dynamic balance, and activity-specific balance confidence.		<u>Measurement instruments:</u> - One Leg Stance - Sports Kinesthetic Ability Trainer 4000 - Timed Up and Go		
	$\frac{\text{Dual-task balance}}{\text{training group (DTBG):}}$ $n = 22; 67.9 \text{ yrs (SD:}$ 12.5)	Balance exercises (e.g. semi-tandem stance, one-leg stance, circle turns, or toe stance) under dual-task conditions (e.g. counting backwards, counting the days of the week, or naming objects).	12 sessions of 45 min in 4 weeks	- Berg Balance Scale (BBS) - Gait speed (in single- and dual-task conditions) <u>Measurement moments</u> : Pre- and post-intervention		
	Single-task balance training group: n = 20; 68.8 yrs (SD: 10.1)	Balance exercises (e.g. semi-tandem stance, one-leg stance, circle turns, or toe stance) without a secondary task.	12 sessions of 45 min in 4 weeks	Between-group differences: Differences were found for the BBS and walking speed in favour of the DTBG.		
Uzunkulaoğl u et al., 2020	N = 50 older adults with osteoporosis Dual-task balance training group: n = 25; 72.3 yrs (SD: 5.5)	Task trained in experimental group:Task trained in experimental group:training programme.Balance exercises (e.g. tandem stance, semi- tandem stance, one- and two-legged stance, tandem walk, circle turns, heels and toes stance) were combined with a simultaneous cognitive task (e.g. singing a song, counting backwards from 10, and counting the days of the week).	12 sessions of 45 min in 4 weeks	Measurement instruments: - Sports Kinesthetic Ability Trainer 2000 - Timed Up and Go - Berg Balance Scale (BBS) - Walking speed (in single- and dual-task conditions) - Activities-Specific Balance Confidence Scale Measurement moments: Pre- and post-intervention		
	Single-task balance training group: n = 25; 72.6 yrs (SD: 5.6)	Balance exercises (e.g. tandem stance, semi- tandem stance, one- and two-legged stance, tandem walk, circle turns, heel and toe stance) without a secondary task.	12 sessions of 45 min in 4 weeks	Between-group differences: No significant differences in any of the outcomes.		

Reference	Population	Intervention	Amount of	Measurement instruments, moments, and
			supervised practice	outcome
Chen et al., 2018	N = 28 persons with mild- to-moderate dementia	Task trained in experimental group: Walking (forward or stepped sideways).		Measurement instruments: Gait parameters in three conditions (two dual tasks and
	$\frac{\text{Musical dual-task training}}{\text{group:}}$ n = 15; 77.3 yrs (SD: 9.4)	Walking while responding to obstacles (visual stimuli) and engaging in conversation (auditory stimuli). Other secondary tasks included singing or playing a (simple percussive) musical instrument.	8 sessions of 60 min in 8 weeks	one single task) - Walking speed - Stride length - DTC - Timed Up and Go
	Single-tasking condition: n = 13; 77.3 yrs (SD: 10.0)	Activities involving 1) non-musical cognitive tasks and 2) walking exercises (single-task conditions)	8 sessions of 60 min in 8 weeks	Measurement moments: Pre- and post-intervention Between-group differences:
Ghadiri et al., 2022	N = 38 older adults with dementia	Task trained in experimental group: Various locomotor tasks and manipulative skills (e.g. walking, running, jumping, hopping, galloping, catching, and throwing) in different displacement directions (e.g. forwards, backwards, left, right, straight, curvy, and diagonal).		No significant differences in any of the outcomes. <u>Measurement instruments</u> : Gait parameters in two conditions (single- and dual-task) - Walking speed - Stride length - Cadence Dual-task costs were calculated for
	Dual-task intervention group (DTI): n = 19; 72.5 yrs (SD: 6.0)	Fundamental movement skills with cognitive activities, and locomotor and manipulative skills while completing a cognitive task (i.e. memory, attention, language, and executive function) were trained.	30 sessions of 50 min in 10 weeks	- walking speed - stride length - cadence <u>Measurement moments</u> :
	Iranian dance group (IDI): n = 19; 73 yrs (SD: 6.5)	Dance exercises chosen from the solo improvisation and folk categories of Iranian dance.	30 sessions of 50 min in 10 weeks	Pre- and post-intervention <u>Between-group differences:</u> Difference was found in stride length in favour of the IDI compared to the DTI. Differences in cadence costs were found in favour of the IDI as evidenced by higher percentage change (reduction of cadence costs) compared to the DTI group.

DEMENTIA				
Reference	Population	Intervention	Amount of supervised practice	Measurement instruments, moments, and outcome
Lemke et al., 2018	N = 105 persons with dementia	Task trained in experimental group: Walking, sit- to-stand, and balance manoeuvres. Both groups received similar dementia-specific, patient- centred therapy sessions.		Measurement instruments: Gait parameters in 5 different conditions: - Gait speed - Cadence
	$\frac{\text{Dual-task training group:}}{n = 56; 82.7 \text{ yrs (SD: 6.2)}}$	Walking and counting in low- and high-demand dual-task conditions (2-forward and 3-backward calculations). Walk and calculate as fast as possible without prioritising one task.	20 sessions of 90 min in 10 weeks	 Stride length Single support Dual-task costs In total, 55 outcomes related to motor performance
	Single-task training <u>group:</u> n = 49; 82.6 yrs (SD: 5.8)	Supervised motor placebo group training, including unspecific, low-intensity strength training and flexibility exercises for the upper body while seated.	20 sessions of 90 min in 10 weeks	were measured; see article for details. <u>Measurement moments</u> : Pre- and post-intervention and at 3-month follow-up
				Between-group differences: Differences in task performance between groups were observed for various outcomes. For all outcomes, the differences were always in favour of the dual task in comparison to the control condition.
Menengiç et al., 2022	N = 20 persons with early-middle-stage Alzheimer's disease	Task trained in experimental group: Simple chair-based exercises.		Measurement instruments: - Five Times Sit to Stand Test (5XSST) - Timed Up and Go Test (TUG)
		Real-time supervised motor-cognitive dual-task exercise treatment. Cognitive tasks were added to the physical exercises. Difficulty of cognitive tasks gradually increased each week.	25 sessions of 30 min in 6 weeks	One-Leg Stance Test (for the left and right leg) Katz Activities of Daily Living Scale (KATZ) Functional Independence Measurement (FIM) Measurement moments:
	<u>Control group (CG):</u> n = 10; 80.6 yrs (SD: 6.11)	No physical or cognitive intervention was given.	NA	Pre- and post-intervention <u>Between-group differences:</u> Differences were found in 5XSST, TUG, KATZ, and FIN in favour of the motor-cognitive dual-tasking via TR group.

DEMENTIA				
Reference	Population	Intervention	Amount of supervised practice	Measurement instruments, moments, and outcome
Schwenk et al., 2010	N = 61 persons with mild to moderate dementia Specific dual-task training group (SDTG): n = 26; 80.4 yrs (SD: 7.1) Single-task training group: n = 35; 82.3 yrs (SD: 7.9)	Task trained in experimental group: Walking, stepping, sitting, and balance training in static and dynamic conditions. Specific dual-task training and additional progressive resistance-balance and functional-balance training. Secondary tasks included motor (e.g. throwing or catching a ball) or cognitive (e.g. arithmetic, repeating names of animals) tasks. Unspecific low-intensity exercise activities including flexibility exercise, calisthenics, and ball games while seated.	24 sessions of 60 min in 12 weeks 24 sessions of 60 min in 12 weeks	Measurement instruments: Gait performance in two conditions (serial 2-forward calculation and serial 3-backward calculation): - Gait speed - Cadence - Stride time - Stride length - Single support - Dual-task costs (DTC: only for this outcome were between-group differences calculated) Measurement moments: Pre- and post-intervention Between-group differences: Differences were found for DTC (within the 3-backward calculation condition) in favour of the SDTG. For the other outcomes, no between-group differences were reported.
PARKINSO	N'S			
Reference	Population	Intervention	Amount of supervised practice	Measurement instruments, moments, and outcome
Fernandes et al., 2015	N = 15 persons with Parkinson's	<u>Task trained in experimental group:</u> Balance training.		Measurement instruments: Postural sway was measured on a force platform under eyes-open and -closed conditions. - Postural sway (anteroposterior and mediolateral) - Timed Up and Go Test Measurement moments: Pre- and post-intervention

PARKINSOI	PARKINSON'S				
Reference	Population	Intervention	Amount of supervised practice	Measurement instruments, moments, and outcome	
Fernandes et al., 2015 (continued)	Dual-task training group (DTG): n = 7; 63.4 yrs (SD: 9.5 yrs) Single-task training	Participants performed motor tasks (e.g. walking backwards while holding a basket) while they performed cognitive tasks (e.g. spelling words). Participants performed the same exercise as the	12 sessions of 60 min in 6 weeks 12 sessions of 60	Between-group differences: Differences were found in anteroposterior and mediolateral sway post-intervention in favour of the DTG.	
	<u>group:</u> n = 8; 62.3 yrs (SD: 12.9 yrs)	dual-task training group minus the secondary cognitive task.	min in 6 weeks		
Geroin et al., 2018	N = 121 persons with Parkinson's	<u>Task trained in experimental group:</u> Gait and functional training.	Both groups also performed 30 minutes of unsupervised training twice a week	Measurement instruments: Gait parameters were measured on the GAITRite walkway system under Auditory Stroop Task and Digit Span Task conditions: - Stride length - Swing time - Stride length SD - Stance %	
	Integrated dual-task training (IDTG): n = 56; 65.8 yrs (SD: 9.2 yrs)	Participants performed gait training (e.g. turning and manoeuvring around the house) in combination with cognitive tasks (e.g. verbal fluency).	24 sessions of 40 min in 12 weeks	- Cadence - Stance time - Stride time - Double support % - Stride time SD - Support base - Swing % - Step length asymmetry	
	<u>Consecutive task</u> <u>training:</u> n = 65; 66.1 yrs (SD: 9.3 yrs)	Participants only practised single tasks. First, walking was practised; then, the cognitive task was practised.	24 sessions of 40 min in 12 weeks	Other outcomes: - Fall rate - Activities-Specific Balance Confidence Scale	
				Measurement moments: Pre-, midterm, and post-intervention and at follow-up	
				Between-group differences: Differences were found for stride length, cadence, stride time, swing %, stance %, stance time, double support % post-intervention and in the follow-up during dual- task walking in favour of IDTG.	

Table 7. Detailed stud	ly characteristics of 43 studies or	n dual-task learning (continued).
------------------------	-------------------------------------	-----------------------------------

PARKINSO	N'S			
Reference	Population	Intervention	Amount of supervised practice	Measurement instruments, moments, and outcome
Jäggi et al., 2023	N = 40 persons with Parkinson's	<u>Task trained in experimental group:</u> Balance and coordination. All participants received a conventional rehabilitation programme.		<u>Measurement instruments</u> : - Go/No Go Test - Gait speed
	<u>Dual-task training:</u> n = 19; 71.9 yrs (SD: 9.1)	Participants trained on the exergaming device Dividat Senso. The training contained motor tasks (e.g. stepping in four directions) with simultaneous cognitive tasks (e.g. attentional focus).	15 sessions of 15 min in 3 weeks	Short physical performance battery Timed Up and Go Test <u>Measurement moments:</u> Pre- and post-intervention
	Single-task training: <i>n</i> = 21; 72.9 yrs (SD: 10.1)	Participants underwent the conventional rehabilitation programme.	NR	Between-group differences: No significant differences in any of the outcomes.
Silva et al., 2019, 2023	N = 25 persons with Parkinson's Dual-task training (DTG):	Task trained in experimental group: Aquatic exercise. Motor tasks (e.g. aquatic walking exercises or	20 sessions of 60	Measurement instruments: - Timed Up and Go Test (TUG) - Five Times Sit to Stand Test (FTSTS)
	n = 14; 63.1 yrs (SD: 13.6)	passing a ball in a group) were combined with cognitive tasks (e.g. responding to whistle blows).	min in 10 weeks	 Berg Balance Scale (BBS) Dynamic Gait Index (DGI) Unified Parkinson's Disease Rating Scale (UPDRS ADL motor examination
	<u>Control group:</u> n = 11; 64.2 yrs (SD: 13.5)	Continuation of daily living.	NA	Measurement moments: Pre- and post-intervention, and at follow-up
				Between-group differences: In Silva et al. (2019), differences were found for the TUG, FTSTS, BBS, and DGI post-intervention and a follow-up in favour of the DTG.
				In Silva et al. (2023), differences for the UPDRS we NR.

PARKINSON	PARKINSON'S						
Reference	Population	Intervention	Amount of supervised practice	Measurement instruments, moments, and outcome			
Valenzuela et al., 2020	N = 40 persons with Parkinson's	Task trained in experimental group: Gait training.		Measurement instruments: Gait parameters were measured under single-tasking			
	$\frac{\text{Dual-task training (DTG):}}{n = 23; 66.4 \text{ yrs (SD: 7.1)}}$	Participants performed gait training while performing a secondary cognitive (e.g. answering a complex question) or motor task (e.g. removing an item from your pocket).	20 sessions of 60 min in 10 weeks	 and four different dual-tasking conditions (visual, verbal, auditory, and motor): Gait velocity - Cadence Stride length - Step width 			
	Single-task training: n = 17; 64.8 yrs (SD: 8.8)	Gait training without secondary task.	20 sessions of 60 min in 10 weeks	Measurement moments: Pre- and post-intervention, and at follow-up			
				Between-group differences: Differences were found for gait velocity and stride length in all conditions, and single-tasking cadence post-intervention in the follow-up, in favour of the DTG.			
Yang et al., 2019	N = 18 persons with Parkinson's	Task trained in experimental group: walking forwards, obstacle crossing walking, walking on an S-shaped route, tandem walking, and walking backwards. Participants were progressively trained with increased difficulty of tasks.		Measurement instruments: Gait parameters in 3 different conditions (two dual-task and one single-task): - Walking speed - Double support time - Stride length - Stride time variability			
	Cognitive dual-task gait training group (CDTT): n = 6; 65.0 yrs (SD: NR)	Cognitive dual tasks: repeating words, counting a 3-digit number, answering simple questions 'yes' or 'no', reciting a shopping list, reciting a short sentence backwards, and singing.	12 sessions of 30 min in 4 weeks	- Cadence - Dual-task cost-speed - Timed Up and Go			
	$\frac{\text{Motor dual-task gait}}{\text{training group (MDTT):}}$ n = 6; 69.5 yrs (SD: NR)	Motor dual tasks: holding one ball with both hands; bouncing a basketball with both hands; bouncing a basketball with either hand; bouncing one basketball with one hand and concurrently holding another basketball with the other hand.	12 sessions of 30 min in 4 weeks	Measurement moments: Pre- and post-intervention Between-group differences: Differences were found for double support time in the			
	$\frac{\text{Control training group}}{(CG):}$ n = 6; 66.5 yrs (SD: NR)	Practised the task without secondary tasks.	12 sessions of 30 min in 4 weeks	cognitive dual-task condition in favour of the CDTT in comparison to the MDTT and CG. Differences were also found for stride time variability during motor dual- tasking in favour of the MDTT compared to the CDTT and CG.			

Reference	Population	Intervention	Amount of	Measurement instruments, moments, and
	•		supervised practice	outcome
Brustio et al., 2017	N = 60 older adults	Task trained in experimental group: Physical training based on balance and walking exercises. Motor tasks based around activities of daily living.		<u>Measurement instruments:</u> - Timed Up and Go Test - 6-Minute Walk Test - Four Square Step Test
	Dual-task training group: n = 19; 74.3 yrs (SD: 2.6)	Holding progressively more difficult static postures or walking on a circular route, in a straight line, forwards, and backwards, was combined with ADL motor tasks (e.g. unbuttoning a shirt or unscrewing a nut and bolt).	32 sessions of 60 min in 16 weeks	Measurement moments: Pre- and post-intervention Between-group differences: No significant differences in any of the outcomes.
	Single-task training group: n = 19; 75.2 yrs (SD: 3.4)	The same exercises were performed as in the dual-tasking group minus the concurrent ADL motor tasks.	32 sessions of 60 min in 16 weeks	
	<u>Control group:</u> n = 22; 74.0 yrs (SD: 3.2)	Maintenance of their usual lifestyle without additional training.	NA	
Pessoa et al., 2020	N = 30 older adults	Task trained in experimental group: A variety of walking and balancing exercises.		Measurement instruments: Measurements were performed under single- and mo
un, 2020	Dual-task training group (DTG): n = 15; 70.0 yrs (SD: NR)	Nine different motor-motor or motor-cognitive tasks were practised (e.g. walking the figure of eight while passing a ball around the waist, putting beans in a container with the non- dominant hand while singing a song, or throwing a ball against the wall and picking it up while reciting the days of the week backwards)	1 session of 40 min	and cognitive dual-tasking: - Figure of 8 Walk (F8W) - Timed-up and Go Test (TUG) <u>Measurement moments</u> : Pre- and post-intervention <u>Between-group differences:</u>
	Single-task training group: n = 15; 70.0 yrs (SD: NR)	The same exercises were performed as in the dual-tasking group minus the concurrent motor or cognitive task.	1 session of 40 min	Differences were found for TUG, TUG with concurren motor task, and F8W with concurrent cognitive task ir favour of the DTG.

Reference	Population	Intervention	Amount of supervised practice	Measurement instruments, moments, and outcome
Gregory et al., 2016	N = 44 older adults	Task trained in experimental group: Group- based exercise programme with aerobic exercise, strength, balance, and flexibility training.		Measurement instruments: Gait parameters were measured on the GAITRite walkway system under single- and dual-task walking: - Gait velocity
	$\frac{\text{Dual-task training group}}{(\text{DTG}):}$ n = 23; 72.6 yrs (SD: 7.0)	Participants performed square stepping exercises (following a pattern of forward, lateral, and diagonal foot placements on a mat) while answering cognitive challenging questions (e.g. semantic and phonemic verbal fluency task and 2- or 3-digit subtraction).	52 to 78 sessions of 75 min in 26 weeks	- Step length - Stride time <u>Measurement moments</u> : Pre- and post-intervention, and at follow-up
	Exercise only group: n = 21; 74.5 yrs (SD: 7.4)	Participants received the same exercises as the dual-tasking group minus the cognitive task.	52 to 78 sessions of 75 min in 26 weeks	Between-group differences: Differences were found for gait velocity, step length, an stride time variability during dual-task walking post- intervention and in the follow-up in favour of the DTG.
Hiyamizu et al., 2012	N = 36 older adults	Task trained in experimental group: Strength and balance training.		Measurement instruments: - Chair Stand Test
	Dual-task training group: n = 17; yrs (SD: 5.1)	Balance training was carried out on a regular floor, a balance pad plus, and a balance beam. This was combined with concurrent cognitive tasks (e.g. four-function calculation of up to two-digit numbers, comparing drawings and naming differences, or naming words in a category).	24 sessions of 60 min in 12 weeks	- Functional Reach Test - Timed Up and Go Test <u>Measurement moments</u> : Pre- and post-intervention Between-group differences:
	Single-task training group: n = 19; yrs (SD: 4.4)	Balance and strength exercises without secondary tasks.	24 sessions of 60 min in 12 weeks	No significant differences in any of the outcomes.

OLDER ADU	JLTS			
Reference	Population	Intervention	Amount of supervised practice	Measurement instruments, moments, and outcome
Javadpour et al., 2022	N = 69 older adults	Task trained in experimental group: Balance training.		Measurement instruments: Harmonic ratio and walking speed measured in single-
	Dual-task training group (DTG): n = 23; 68.9 yrs (SD: 3.4)	Participants performed balance exercises (e.g. tandem stance, walking on a foam surface, or a lateral lunge) while simultaneously performing a cognitive task (e.g. naming cities, naming boys' or girls' names, or counting	18 sessions of 40-60 min in 6 weeks	 and dual-task: Harmonic ratio (in three axes) Walking speed Other outcomes: Fullerton Advanced Balance Scale
	Single-task training group (STG): n = 23; 67.7 yrs (SD: 2.4)	backwards by four). The same balance exercises as the dual-task training group were performed minus the secondary tasks.	18 sessions of 40-60 min in 6 weeks	Activities-Specific Balance Confidence Scale Timed Up and Go Test <u>Measurement moments</u> : Pre- and post-intervention
	<u>Control group (CG):</u> n = 23; 69.3 yrs (SD: 3.7)	Continuation of daily life.	NA	Between-group differences: Differences were found for all outcomes post- intervention (except for single-task gait speed) in favour of the STG and DTG compared to the CG. Differences between the STG and DTG were NR.
Kitazawa et al., 2015	N = 60 older adults	Task trained in experimental group: Net step exercise programme.		Measurement instruments: - Timed Up and Go Test
	Dual-task training group: n = 30; 76.8 yrs (SD: 4.4)	Stepping exercises on a Fumamat (a grid made out of ropes) that started with a trial to get acquainted with the steps. Then, participants were instructed to follow the rhythm and direction of others while simultaneously singing children's songs.	8 sessions of 60 min in 8 weeks	<u>Measurement moments:</u> Pre- and post-intervention <u>Between-group differences:</u> No significant differences in any of the outcomes.
	<u>Control group:</u> n = 30; 75.5 yrs (SD: 3.7)	Continuation of daily living.	NA	

OLDER AD	ULTS			
Reference	Population	Intervention	Amount of supervised practice	Measurement instruments, moments, and outcome
Nascimento et al., 2023	N = 44 older adults	Task trained in experimental group: Walking and Balancing.		Measurement instruments: - Timed Up and Go Test
	<u>Dual-task training group:</u> n = 22; 66.1 yrs (SD: 4.1)	Different walking exercises and balance exercises (e.g. standing with eyes closed, walking on a soft surface, or walking with big steps) were combined with cognitive exercises (e.g. spelling words, memorising 3-5 words as quickly as possible).	24 sessions of 60 min in 12 weeks	Manual Timed Up and Go Test Cognitive Timed Up and Go Test Postural Balance Test Sit to Stand Test <u>Measurement moments</u> :
	Education control group: n = 22; 66.3 yrs (SD: 4.0)	Participants in this group joined educational workshops organised by a multidisciplinary team.	24 sessions of 60 min in 12 weeks	Pre-intervention, midterm, and post-intervention Between-group differences: No significant differences in any of the outcomes.
Norouzi et al., 2019	N = 60 older adults	Task trained in experimental group: Isokinetic resistance training.		Measurement instruments: - Berg Balance Scale (BBS)
	$\frac{\text{Motor-motor training}}{\text{group (MMDTG):}}$ n = 20; 68.3 yrs (SD: 4.1)	Isokinetic resistance training on a machine for the lower limbs while performing motor tasks (e.g. throwing, holding, or balancing objects).	12 sessions of 60-80 min in 4 weeks	Measurement moments: Pre- and post-intervention, and at follow-up <u>Between-group differences:</u> Differences were found for the BBS both post- intervention and at follow-up in favour of the MMD' compared to the MCDTG and CG.
	$\frac{\text{Motor-cognitive training}}{\text{group (MCDTG):}}$ $n = 20; 68.5 \text{ yrs (SD: 3.7)}$	Isokinetic resistance training on a machine for the lower limbs while performing cognitive tasks (e.g. remembering shapes and colours).	12 sessions of 60-80 min in 4 weeks	
	$\frac{\text{Control group:}}{n = 20; 68.1 \text{ yrs (SD: 3.7)}}$	Participants met in groups to discuss issues related to daily life and retirement and to explore coping strategies.	12 sessions of 60-80 min in 4 weeks	

Reference	Population	Intervention	Amount of supervised practice	Measurement instruments, moments, and outcome
Plummer- D'Amato et al., 2012	N = 17 older adults	Task trained in experimental group: Walking and balance exercises.		Measurement instruments: - Timed Up and Go Test - Gait speed - Activities-Specific Balance Confidence Scale - 6-Metre Obstacle Course Measurement moments: Pre- and post-intervention Between-group differences: No significant differences in any of the outcomes.
	$\frac{\text{Dual-task training group:}}{n = 10; 76.6 \text{ yrs (SD: 5.6)}}$	Gait agility training and balance training (e.g. walking on foam, obstacle negotiation, or a rope ladder) while performing cognitive tasks (e.g. naming words starting with the letter P, backward recitation, or naming a recent shopping list).	4 sessions of 45 min in 4 weeks	
	Single-task training <u>group:</u> n = 7; 76.7 yrs (SD: 6.0)	Identical gait agility and balance training without the cognitive secondary task.	4 sessions of 45 min in 4 weeks	
Raichlen et al., 2020	N = 74 older adults	Task trained in experimental group: Stationary biking.		Measurement instruments: Gait parameters were measured with accelerome - Stride length - Stride length variability - Stride duration - Stride duration variability - Stride velocity - Stride velocity variability
	Cognitive training group: n = 21; 66.4 yrs (SD: 3.9)	The main task of training was navigating through a maze on a screen with handheld controllers with added tasks completed along the way (e.g. verbal paired associates or the N-back).	36 sessions of 30-40 min in 12 weeks	
	<u>Exercise training group:</u> n = 19; 68.1 yrs (SD: 3.9)	Aerobic exercise training on a stationary recumbent bicycle at 50-80% of HRR.	36 sessions of 30-40 min in 12 weeks	Measurement moments: Pre-intervention, midterm, and post-intervention Between-group differences:
	Cognitive and exercise training group: n = 20; 67.7 yrs (SD: 4.7)	Simultaneous cognitive and aerobic exercise training. A combination of the cognitive and exercise training groups.	36 sessions of 30-40 min in 12 weeks	No significant differences in any of the outcomes.
	<u>Control group:</u> n = 14; 69.3 yrs (SD: 4.3)	Participants watched videos that were relatively neutral in terms of interest and content.	36 sessions of 30-40 min in 12 weeks	

N = 24 older adults Dual-task training group: n = 12; 63.8 yrs (SD: 5.0)	<u>Task trained in experimental group</u> : Balance training. Participants performed balance tasks (e.g. catching and throwing a ball in stance,	12 sessions of 45 min	Measurement instruments: - Fullerton Advanced Balance Scale
	Participants performed balance tasks (e.g.	12 sossions of 45 min	
	controlling balance during the Romberg test, or balancing on a gym ball) while performing a cognitive task (e.g. naming streets, naming flowers, or counting backwards).	in 4 weeks	Measurement moments: Pre- and post-intervention Between-group differences: No significant differences in any of the outcomes.
<u>Single-task training</u> <u>roup:</u> a = 12; 65.2 yrs (SD: 4.9)	Participants performed the same exercises as the dual-tasking training group minus the cognitive task.	12 sessions of 45 min in 4 weeks	
I = 32 older adults	Task trained in experimental group: Walking and Balancing.		Measurement instruments: Gait parameters in single- and dual-tasking condit - Gait speed - Cadence - Step length (left and right) Measurement moments: Pre- and post-intervention
<u>Dual-task training group</u> <u>DTG):</u> n = 16; 65.6 yrs (SD: 2.6)	Participants performed gait and balance tasks (e.g. reaching, fast walking, or single-leg stance) while performing cognitive tasks (e.g. recalling a number sequence, counting forwards, or drawing a letter on the floor with your foot).	12 sessions of 60 min in 6 weeks	
<u>Single-task training</u> <u>(roup:</u> n = 16; 64.6 yrs (SD: 3.3)	Participants performed the same motor exercises as the dual-task training group without the secondary tasks.	12 sessions of 60 min in 6 weeks	Between-group differences: Differences were found for gait speed in single- and dual-tasking, right step length in dual-tasking, and cadence in single- and dual-tasking post-intervention favour of the DTG.
$\frac{1}{2}$	bup: = 12; 65.2 yrs (SD: 4.9) = 32 older adults Jal-task training group TG): = 16; 65.6 yrs (SD: 2.6) ngle-task training pup:	ngle-task training oup:Participants performed the same exercises as the dual-tasking training group minus the cognitive task.= 12; 65.2 yrs (SD: 4.9)Task trained in experimental group: Walking and Balancing.= 32 older adultsTask trained in experimental group: Walking and Balancing.= 16; 65.6 yrs (SD: 2.6)Participants performed gait and balance tasks (e.g. reaching, fast walking, or single-leg stance) while performing cognitive tasks (e.g. recalling a number sequence, counting forwards, or drawing a letter on the floor with your foot).ngle-task training oup:Participants performed the same motor exercises as the dual-task training group	Image task training oup: = 12; 65.2 yrs (SD: 4.9)Participants performed the same exercises as the dual-tasking training group minus the cognitive task.12 sessions of 45 min in 4 weeks= 32 older adultsTask trained in experimental group: Walking and Balancing.12 sessions of 45 min in 4 weeks= 32 older adultsTask trained in experimental group: Walking and Balancing.12 sessions of 60 min in 6 weeks= 16; 65.6 yrs (SD: 2.6)Participants performed gait and balance tasks (e.g. reaching, fast walking, or single-leg stance) while performing cognitive tasks (e.g. recalling a number sequence, counting forwards, or drawing a letter on the floor with your foot).12 sessions of 60 min in 6 weeksmgle-task training oup:Participants performed the same motor exercises as the dual-task training group12 sessions of 60 min in 6 weeks

OLDER AD	ULTS		· ·	
Reference	Population	Intervention	Amount of supervised practice	Measurement instruments, moments, and outcome
Trombetti et al., 2011	N = 134 older adults	Task trained in experimental group: Walking and balancing. Both groups received dual-task training, but one from the start and the other after 6 months.		Measurement instruments: GAITRite walkway system during single- and dual- tasking: - Gait velocity - Support base
	Early intervention group (EIG): n = 66; 75.0 yrs (SD: 8.0)	Participants in this group performed walking and balancing exercises (e.g. multidirectional weight shifting, turn sequences, or exaggerated upper body movements while walking and standing). The secondary task was a musical cue (e.g. walking to the rhythm, playing a percussion instrument, or adapting to a change in rhythms).	26 sessions of 60 min in 26 weeks	 Stride length - Stride time variability Cadence - Stride length variability Double support phase Other outcomes: Timed Up and Go Test Tinetti Test Fall rate
	Delayed intervention control group: n = 68; 76.0 yrs (SD: 6.0)	Subjects in the delayed control group were instructed to maintain their usual lifestyle for the first part of the study, whereafter they commenced the same intervention as the early intervention group.	26 sessions of 60 min in 26 weeks	Measurement moments: Pre- and post-intervention and at follow-up Between-group differences: Differences were found in fall rate, gait velocity, stride length, stride time variability during single-task walkin post-intervention in favour of the EIG. Differences were also found in stride length and strid length variability during dual-task walking post-intervention in favour of the EIG. Differences were also found in stride length and strid length variability during dual-task walking post-intervention in favour of the EIG. Differences were also found in the TUG and the Tine Test post-intervention in favour of the EIG.

Reference	Population	Intervention	Amount of	Measurement instruments, moments, and
			supervised practice	outcome
Uemura et al., 2012	N = 15 older adults	Task trained in experimental group: Weight shifting exercises, start and stop exercises, and walking exercises with directional shifts.	All participants received 30 min of seated group training once a week	<u>Measurement instruments</u> : - Gait initiation test - 10-metre steady-state gait test
	<u>Dual-task switch group:</u> n = 8; 82.4 yrs (SD: 5.9)	The secondary task included performing cognitive tasks (e.g. forward counting and reciting of letters from the Japanese alphabet, reciting as many things as possible from a category, and responding to an auditory cue as fast as possible). The focus of the STE was to improve the ability to initiate and switch movements quickly under a dual-task condition.	24 sessions of 5 min in 24 weeks	Measurement moments: Pre- and post-intervention Between-group differences: No significant differences in any of the outcomes.
	<u>Control exercise group:</u> n = 7; 82.4 yrs (SD: 6.8)	Walking exercises (e.g. backwards and sideways) were followed by cognitive exercises (e.g. reciting letters of the Japanese alphabet). The focus of the control group was to improve steady-state walking training under dual-task conditions.	24 sessions of 5 min in 24 weeks	

OLDER ADU	JLTS			
Reference	Population	Intervention	Amount of supervised practice	Measurement instruments, moments, and outcome
Wollesen et al., 2015	N = 38 older adults	Task trained in experimental group: Walking and balancing.		Measurement instruments: Gait measurements during single- and dual-tasking: - Step width
	Dual-task training group (DTG): n = 19; 73.2 yrs (SD: NR)	Participants performed motor tasks (e.g. brisk walking, starting and stopping, and avoiding obstacles) with cognitive tasks (e.g. paying attention to tripping hazards or speed rating). In the second phase of the trial, difficulty was increased with e.g. time pressure and task prioritisation.	12 sessions of 60 min in 12 weeks	 Step length (left and right) Gait line (left and right) Step length SD (left and right) Step width COV Step length COV (left and right) Peak pressure forefoot (left and right) Peak pressure midfoot (left and right)
	<u>Control group:</u> n = 19; 72.1 yrs (SD: NR)	Continuation of daily living.	NA	Peak pressure heel (left and right) <u>Measurement moments</u> : Pre- and post-intervention <u>Between-group differences:</u> Differences were found for gait line left and right (length of foot rolling movements) during single- and dual-task walking post-intervention in favour of the DTG. Differences were also found for midfoot peak pressure left during single-tasking and left and right during dual- tasking post-intervention in favour of the DTG.

OLDER AD	ULTS		,	
Reference	Population	Intervention	Amount of supervised practice	Measurement instruments, moments, and outcome
Wollesen et al., 2017A	N = 78 older adults	Task trained in experimental group: Walking and balancing.		Measurement instruments: Gait measurements were made with a treadmill under
	Balance and task managing training group (BDT): n = 29; 70.7 yrs (SD: 4.9)	Participants performed motor tasks (e.g. brisk walking, starting and stopping, and avoiding obstacles) together with cognitive tasks (e.g. paying attention to tripping hazards or speed rating). Also, task managing strategies were taught, such as, 'lf you need to stop your walking, quickly bend your knees.'	12 sessions of 60 min in 12 weeks	single- and dual-tasking: - Step length (left and right) - Step width - Gait line (left and right) - Peak pressure – forefoot (left and right) - Peak pressure – midfoot (left and right) - Peak pressure – heel (left and right)
	Strength and resistance training group (SRG): n = 23; 71.7 yrs (SD: 4.9)	General strength training of major muscle groups.	12 sessions of 60 min in 12 weeks	<u>Measurement moments</u> : Pre- and post-intervention <u>Between-group differences:</u> Between-group differences were found for step length
	<u>Control group (CG):</u> n = 26; 73.7 yrs (SD: 5.0)	Continuation of daily living.	NA	and gait line during single- and dual-task walking in favour of the BDT intervention compared to the SRG and CG.
Wollesen et al., 2017B	N = 95 older adults	Task trained in experimental group: Walking and balancing.		Measurement instruments: Gait measurements were made with a treadmill under single- and dual-tasking:
	$\frac{\text{Dual-task + no-fear group}}{(\text{DTG}):}$ $n = 26; 72.2 \text{ yrs (SD: 4.6)}$ $\frac{\text{Dual-task + fear group}}{(\text{DTGF}):}$ $n = 30; 69.8 \text{ yrs (SD: 5.7)}$	Participants performed motor tasks (e.g. brisk walking, starting and stopping, and avoiding obstacles) with concurrent cognitive tasks (e.g. changing directions or following rhythms) which increased in difficulty over time. Participants were later subdivided into groups with a fear of falling and no fear of falling.	12 sessions of 60 min in 12 weeks	 Step length (left and right) Step width Gait line (left and right) Other outcomes: Short Physical Performance Battery Stroop walking test

$\frac{\text{Control + no-fear group:}}{n = 19; 72.9 \text{ yrs (SD: 4.4)}}$	Continuation of daily living. Participants were later subdivided into groups with a fear of falling and no fear of falling.	NA	Measurement moments: Pre- and post-intervention
$\frac{\text{Control + fear group:}}{n = 20; 72.7 \text{ yrs (SD: 5.3)}}$			Between-group differences: Differences were found for step length in both feet and gait line in the right foot post-intervention in favour of the DTG groups.

Reference	Population	Intervention	Amount of supervised practice	Measurement instruments, moments, and outcome
Yamada et al., 2011A	N = 84 older adults	Task trained in experimental group: DVD group training from a seated position. Stepping up and down, aerobic exercise with arm and leg movements targeting the major muscle groups, strength training with an elastic band around the leg, and balance training with weight shifting.		Measurement instruments: - 10-Metre Walking Test (10MWT) - Timed Up and Go Test - 5 Chair Stand Test <u>Measurement moments</u> : Pre- and post-intervention
	$\frac{\text{Dual-task training group}}{(\text{DTG}):}$ n = 41; 83.0 yrs (SD: 6.7)	During the stepping up and down exercise, participants performed cognitive tasks (e.g. naming animals, vegetables, and fruits, or words that start with an A).	48 sessions of 20 min in 24 weeks	Between-group differences: Differences were found in the 10MWT during dual-task walking post-intervention in favour of the DTG.
	<u>Control group:</u> n = 43; 82.9 yrs (SD: 5.5)	Continuation of daily living.	NA	
Yamada et al., 2011B	N = 50 older adults	Task trained in experimental group: DVD group training from a seated position. Stepping up and down, aerobic exercise with arm and leg movements targeting the major muscle groups, strength training with an elastic band around the leg, and balance training with weight shifting.		Measurement instruments: Gait parameters were measured under single-tasking and cognitive and motor dual-tasking: - Gait speed - 10 m walking step - 10 m walking cadence - Dual-task costs
	Dual-task training group: n = 26; 80.3 yrs (SD: 5.4)	During the stepping up and down exercise, participants performed cognitive tasks (e.g. naming animals, vegetables, and fruits, or words that start with an A).	24 sessions of 50 min in 24 weeks	Other outcomes: - Timed Up and Go Test - Functional reach - Single-leg stance
	Single-task training <u>group:</u> n = 24; 81.2 yrs (SD: 7.6)	Participants performed the same exercise as the dual-task training group minus the secondary cognitive task.	24 sessions of 50 min in 24 weeks	- Number of steps/5sec - Number of stepped figures/5sec <u>Measurement moments</u> : Pre- and post-intervention <u>Between-group differences:</u> NR

OLDER AD	OLDER ADULTS WITH BALANCE IMPAIRMENTS				
Reference	Population	Intervention	Amount of supervised practice	Measurement instruments, moments, and outcome	
Azadian et al., 2016	N = 30 older adults with balance impairments <u>Dual-task training group</u> (DTG): n = 10; 73.9 yrs (SD: 5.5	Task trained in experimental group:Gaittraining and balancing.Standing and walking exercises (e.g. weightshifting in stance) with a concurrent cognitivetask (e.g. naming animals), the difficulty of	24 sessions of 45 min in 8 wks	Measurement instruments: Gait analysis was measured with the Vicon system: - Cadence (steps/min) - Gait speed - Stride time - Stride length - Stance time - Step length - Swing time - Opposite foot off - Step time - Opposite foot contact - Single support - Foot off	
	yrs)	A mix of 20 tasks involving working memory,	24 sessions of 45 min		
	$\frac{\text{training EFG}}{n = 10; 73.8 \text{ yrs (SD: 3.9 yrs)}}$	and inhibitory and speed processing tasks.	in 8 wks	- Double support	
	<u>Control group (CG):</u> n = 11; 73.7 yrs (SD: 4.4 yrs)	Continuation of daily living.	NA	Pre- and post-intervention <u>Between-group differences:</u> Differences were found for cadence, stride time, stance time, swing time, and single support time in favour of the DTG and EFG compared to the CG.	
				Differences were also found for gait speed, step time, and double support time in favour of the EFG compared to the DTG and CG.	
Khan et al., 2018	N = 39 older adults with balance impairments	Task trained in experimental group: Balance training, e.g. practising weight shifting, transfer, and static/dynamic standing.		<u>Measurement instruments</u> : - Functional Reach Test - Timed Up and Go Test (TUG)	
	Dual-task training group: n = 19; 63 yrs (SD: NA)	The secondary motor task included holding a glass of water, throwing/catching a ball, placing pencils in holes of a covered cup, cardboard nin plugging a board in 2 different	18 sessions of 40-50 min in 6 weeks	- Berg Balance Scale (BBS) - 10-Metre Walk Test Measurement moments:	
		pin plugging, pegging a board in 2 different containers, transferring objects at different heights.		Pre- and post-intervention	
	Turning and cognitive training group (TCG): n = 20; 63 yrs (SD: NA)	The secondary cognitive tasks included verbal fluency, sentence completion, forward/backward counting from 1-10, 3-serial subtraction, an auditory choice reaction task, and visuospatial tasks.	18 sessions of 40-50 min in 6 weeks	Between-group differences: Differences were found for TUG and BBS post- intervention in favour of the TCG group.	

Table 7. Detailed study characteristics of 43 studies on dual-task learning (continued)
OLDED ADULTS WITH DALANCE IMPAIDMENTS

Reference	Population	Intervention	Amount of supervised practice	Measurement instruments, moments, and outcome
Silsupadol et al., 2009 A&B	N = 21 older adults with balance impairments	Task trained in experimental group: Balance training.		Measurement instruments: Gait speed and stride length were measured for narrowalk and obstacle course in single- and dual-tasking: - Gait speed - Stride length Other outcomes: - Berg Balance Scale - Activities-Specific Balance Confidence Scale Measurement moments: Pre- and post-intervention Between-group differences: Differences were found for dual-tasking gait speed pointervention in favour of the DTVG and DTFG compare to the STG. Differences were also found for the dual-tasking narrowalk post-intervention in favour of the DTVG compare to the DTFG and STG.
	Dual-tasking variable priority group (DTVG): n = 6; 76.0 yrs (SD: 4.7)	Progressive balance exercise programme related to body stability and transport while performing cognitive tasks (e.g. remembering numbers). Focus was first put on the motor task and later on the cognitive task.	12 sessions of 45 min in 4 weeks	
	Dual-tasking fixed priority group (DTFG): n = 8; 74.4 yrs (SD: 6.2)	Progressive balance exercise programme related to body stability and transport while performing cognitive tasks (e.g. remembering numbers). Participants were instructed to maintain focus on both tasks.	12 sessions of 45 min in 4 weeks	
	Single-task training group (STG): n = 7; 74.7 yrs (SD: 7.8)	Progressive balance exercise programme related to body stability and transport.	12 sessions of 45 min in 4 weeks	
OLDER ADU	JLTS WITH A HISTORY C	OF FALLS	1	
Reference	Population	Intervention	Amount of supervised practice	Measurement instruments, moments, and outcome
Park et al., 2022	N = 58 older adults with a history of falls	Task trained in experimental group: Walking and balance training.		<u>Measurement instruments:</u> - One Leg Standing Test - Timed Up and Go Test
	Dual-task training group (DTG):	Motor tasks (e.g. alternatively placing a foot on a step, walking, or stepping over an obstacle) were combined with cognitive tasks (e.g.	12 sessions of 45 min in 6 wks	Measurement moments: Pre- and post-intervention
	<i>n</i> = 29; 71.8 yrs (SD: 3.2)	reciting days backwards, double-digit subtraction, or carrying a grocery bag).		Between-group differences:
	Balance training group: n = 29; 70.9 yrs (SD: 2.8)	Stability exercises (e.g. tandem stance, walking backwards, transfer from one chair to another) without secondary tasks.	12 sessions of 45 min in 6 wks	Differences were found for all outcomes in favour of the DTG.

Reference s	Population	Intervention	Amount of supervised practice	Measurement instruments, moments, and outcome
Delbroek et al., 2017	N = 60 older adults with mild cognitive impairment	Task trained in experimental group: Standing balance tasks including weight-bearing exercises on BioRescue platform.		Measurement instruments: - Performance-Oriented Mobility Assessment
	$\frac{\text{Dual-task training (with}}{\text{the BioRescue) group:}}$ n = 10; 86.9 yrs (SD: 5.6)	Training programme with the BioRescue (RM Ingenierie, France). The secondary tasks included memory exercises (e.g. remembering cards) or avoiding objects.	12 sessions of 24 min in 6 weeks	Instrumented Timed Up and Go Test during single- tasking: - Total duration - Turn: duration
	<u>Control group:</u> n = 10; 87.5 yrs (SD: 6.6)	Continuation of usual care in the nursing home if applicable.	6 weeks (sessions NR)	 Sit to stand: duration Turn to sit: duration Turn: step-time before turn
				iTUG during dual-tasking: - Turn: duration - Sit to stand: duration - Turn: step time before turn - Error rate
				Measurement moments: Pre- and post-intervention Between-group differences: NR
Kuo et al., 2022	N = 30 older adults with mild cognitive impairment	Task trained in experimental group: Walking.		Measurement instruments: Gait performance under single and under cognitive
	Cognitive dual-task training group (CDTT): n = 9; 80 yrs (SD: NA)	Cognitive tasks during walking on level surface. Cognitive tasks included repeating phrases, counting forwards or backwards, playing phonemic word chain games, reciting a poem, having conversations, and reciting a sentence backwards.	24 sessions of 45 min in 8 weeks	<u>motor</u> dual-task conditions - Speed - Cadence - Stride length - Stride time - Spatial variability
	Motor dual-task training Group (MDTT): n = 11; 87 yrs (SD: NA)	Motor tasks during walking on level surface. Motor tasks included holding balls, raising an umbrella with both hands, waving a rattle, beating a castanet, bouncing a basketball, and holding one ball and concurrently kicking a basketball.	24 sessions of 45 min in 8 weeks	 Temporal variability Dual-task costs (only within dual-task conditions) <u>Measurement moments:</u> Pre- and post-intervention and 4-week follow-up

Table 7. Detailed study characteristics of 43 studies on dual-task learning (continued) OLDER ADULTS WITH COGNITIVE IMPAIRMENTS

Reference s	Population	Intervention	Amount of supervised practice	Measurement instruments, moments, and outcome
Kuo et al., 2022 (continued)	Conventional physical therapy group (CPT): n = 10; 79 yrs (SD: NA)	A multicomponent exercise programme consisting of muscle strengthening, balance, and gait training.	24 sessions of 45 min in 8 weeks	Between-group differences: Differences were found for motor dual-task walking performance in favour of the MDTT and CDTT groups compared to the CPT group. Only the MDTT maintained this result in the follow-up.
Parial et al., 2022	N = 60 older adults with mild cognitive impairment	Task trained in experimental group: Zumba dance		Measurement instruments: - Short Physical Performance Battery
	<u>Dual-task Zumba Gold:</u> n = 30; 63.3 yrs (SD: 4.5)	Besides the Zumba Gold dancing routine, the following secondary tasks were performed: answering questions about the participants' orientation to a person (identifying their names), time (date, month, or year), and place (current location); forward and backward serial counting; doing arm-clock positions based on prompts; forward and backward recall of word/number series; and forward and backward spelling.	36 sessions of 60 min in 12 weeks	<u>Measurement moments</u> : Pre- and post-intervention, and 6-week follow-up <u>Between-group differences:</u> NR
	<u>Control group:</u> n = 30; 643 yrs (SD: 5.9)	Participants received health education on dementia risk reduction, which highlighted the importance of physical activities and lifestyle factors for preventing cognitive decline. Participants were instructed to perform moderate physical/leisure activities.	36 sessions of 60 min in 12 weeks	

N = number of participants in total, n = number of participants per group, SD = standard deviation, NA = not applicable, NR = not reported, DTG = Dual-task training group; STG = Single-task training group, CG = control group, MFT = Manual Function Test, DTBG = Dual-Task Balance training Group, BBS = Berg Balance Scale, DTI = dual-task intervention group, IDI = Iranian dance group, 5XSST = Five Times Sit to Stand Test, TUG = Timed Up and Go Test, KATZ = Katz Activities of Daily Living Scale, FIM =Functional Independence Measurement, SDTG = Specific dual-task training group, DTC = Dual-task costs, IDTG = Integrated dual-task training group, FTSTS = Five Times Sit to Stand Test, DGI = Dynamic Gait Index, UPDR = Unified Parkinson's Disease Rating Scale, CDTT = Cognitive dual-task gait training group, MDTT = Motor dual-task gait training group, CTT= Control training group, F8W = Figure of 8 Walk, MMDTG = Motor-motor training group, MCDTG = Motor-cognitive training group, EIG = Early intervention group, 10MWT = 10-Metre Walking Test, EFG = Executive function training, DTVG = Dual-tasking variable priority group, DTFG = Dual-tasking fixed priority group, CDTT =Cognitive dual-task training group, MDTT = Motor dual-task training group, CDT = Conventional physical therapy group