# Evidence for a shared genetic contribution to loneliness and Borderline Personality Disorder

Anna Schulze<sup>1\*</sup>; Fabian Streit, PhD<sup>2\*</sup>; Lea Zillich<sup>2</sup>; Swapnil Awasthi<sup>3,4</sup>; Alisha S M Hall<sup>2,5,6</sup>; Martin Jungkunz, PhD<sup>7</sup>; Nikolaus Kleindienst, PhD<sup>8</sup>; Josef Frank<sup>2</sup>; Cornelia E Schwarze, PhD<sup>9</sup>; Norbert Dahmen, MD<sup>10</sup>; Björn H Schott, MD, PhD<sup>11,12,13</sup>; Markus Nöthen, MD<sup>14</sup>; Arian Mobascher, MD<sup>15</sup>; Dan Rujescu, MD<sup>16</sup>; Klaus Lieb, MD<sup>10</sup>; Stefan Roepke, MD<sup>17</sup>; Sabine C Herpertz, MD<sup>18</sup>; Christian Schmahl, MD<sup>8</sup>; Martin Bohus, MD<sup>8,19</sup>; Stephan Ripke, MD, PhD<sup>3,4,20</sup>; Marcella Rietschel, PhD<sup>2</sup>; Stefanie Lis, PhD<sup>1,8\*</sup>, Stephanie Witt, PhD<sup>2\*</sup>

\*contributed equally

Word Count: 4.664

<sup>1</sup>Department of Clinical Psychology, Central Institute of Mental Health, Medical Faculty Mannheim, Heidelberg University, Mannheim, Germany

<sup>2</sup>Department of Genetic Epidemiology in Psychiatry, Central Institute of Mental Health, Medical Faculty Mannheim, Heidelberg University, Mannheim, Germany

<sup>3</sup>Stanley Center for Psychiatric Research, Broad Institute of MIT and Harvard, Cambridge, MA, USA

<sup>4</sup>Department of Psychiatry and Psychotherapy, Charité Universitätsmedizin Berlin, Campus Mitte, Berlin, Germany

<sup>5</sup>Department of Clinical Medicine, Aarhus University, Aarhus, Denmark

<sup>6</sup>Department of Affective Disorders, Aarhus University Hospital-Psychiatry, Aarhus, Denmark

<sup>7</sup>Section for Translational Medical Ethics, National Center for Tumor Diseases, German Cancer Research Center (DKFZ), Heidelberg, Germany

<sup>8</sup>Department of Psychosomatic Medicine and Psychotherapy, Central Institute of Mental Health, Medical Faculty Mannheim, Heidelberg University, Germany

<sup>9</sup>Department of Developmental and Biological Psychology, Heidelberg University, Heidelberg, Germany

<sup>10</sup>Department of Psychiatry and Psychotherapy, University Medical Center Mainz, Mainz, Germany

<sup>11</sup>Leibniz Institute for Neurobiology, Magdeburg, Germany

<sup>12</sup>Department of Psychiatry and Psychotherapy, University Medical Center Göttingen, Göttingen, Germany

<sup>13</sup>German Center for Neurodegenerative Diseases (DZNE), Göttingen, Germany

<sup>14</sup>Institute of Human Genetics, University Hospital Bonn, Bonn, Germany

<sup>15</sup>Department of Psychiatry and Psychotherapy, St. Elisabeth Krankenhaus Lahnstein, Lahnstein, Germany

<sup>16</sup>Department of Psychiatry and Psychotherapy, Medical University of Vienna, Vienna, Austria

<sup>17</sup>Department of Psychiatry and Neuroscience, Charité – Universitätsmedizin Berlin, Berlin, Germany

<sup>18</sup>Department of General Psychiatry, Center for Psychosocial Medicine, Medical Faculty, Heidelberg University, Heidelberg, Germany

<sup>19</sup>Department of Clinical Psychology, Ruhr University Bochum, Bochum, Germany

<sup>20</sup>Massachusetts General Hospital and Department of Medicine, Harvard Medical School, Analytic and Translational Genetics Unit, Boston, MA, USA

NOTE: This preprint reports new research that has not been certified by peer review and should not be used to guide clinical practice. Corresponding Author: Anna Schulze (anna.schulze@zi-mannheim.de, +49 621 1703 4409) Co-Corresponding Author: Fabian Streit (fabian.streit@zi-mannheim.de) Central Institute of Mental Health, P.O. Box 12 21 20, 68072 Mannheim, Germany

Genetic overlap of loneliness and Borderline Personality Disorder

### 1 Abstract

2 Loneliness, influenced by genetic and environmental factors such as childhood maltreatment, is one 3 aspect of interpersonal dysfunction in Borderline Personality Disorder (BPD). Numerous studies link 4 loneliness and BPD and twin studies indicate a genetic contribution to this association. The aim of 5 our study was to investigate whether genetic predisposition for loneliness and BPD risk overlap and 6 whether genetic risk for loneliness contributes to higher loneliness reported by BPD patients, using 7 genome-wide genotype data. We assessed the genetic correlation of genome-wide association 8 studies (GWAS) of loneliness and BPD using linkage disequilibrium score regression and tested 9 whether a polygenic score for loneliness (loneliness-PGS) was associated with case-control status in 10 two independent genotyped samples of BPD patients and healthy controls (HC; Witt2017-sample: 11 998 BPD, 1545 HC; KFO-sample: 187 BPD, 261 HC). In the KFO-sample, we examined associations of 12 loneliness-PGS with reported loneliness, and whether the loneliness-PGS influenced the association 13 between childhood maltreatment and loneliness. We found a genetic correlation between the GWAS of loneliness and BPD in the Witt2017-sample (rg = .23, p = .015), a positive association of loneliness-14 15 PGS with BPD case-control status (Witt2017-sample: NkR<sup>2</sup> = 2.3%,  $p = 2.7*10^{-12}$ ; KFO-sample: NkR<sup>2</sup> = 16 6.6%,  $p = 4.4 \times 10^{-6}$ ), and a positive association between loneliness-PGS and loneliness across patient 17 and control groups in the KFO-sample ( $\beta = .185$ , p = .002). The loneliness-PGS did not moderate the 18 association between childhood maltreatment and loneliness in BPD. Our study is the first to use genome-wide genotype data to show that the genetic factors underlying variation in loneliness in the 19 20 general population and the risk for BPD overlap. The loneliness-PGS was associated with reported 21 loneliness. Further research is needed to investigate which genetic mechanisms and pathways are involved in this association and whether a genetic predisposition for loneliness contributes to BPD 22 risk. 23

24 Keywords: Borderline Personality Disorder; Loneliness; Polygenic Score

2

Genetic overlap of loneliness and Borderline Personality Disorder

### 25 1 Introduction

26 A pervasive feeling of loneliness is one aspect of interpersonal dysfunction in Borderline Personality Disorder (BPD) [1]. It is defined as a negative affective state resulting from the discrepancy between 27 desired and experienced social connectedness [2]. Objective social isolation may contribute to feelings 28 29 of loneliness, but it is neither necessary nor sufficient to fully explain them: for example, people who 30 are embedded in a large social network may feel lonely, whereas people with a small number of social contacts may not [3]. A short-lasting acute experience of loneliness is assumed to have a beneficial 31 32 evolutionary function, promoting behaviours to reconnect to the social environment [4]. In contrast, 33 long-lasting feelings of loneliness have been linked to an increased risk to health and a detrimental effect on the course of both somatic and mental disorders [5-7]. It has been discussed for a long time 34 35 that loneliness is partly attributable to environmental factors like childhood maltreatment as well as 36 to genetic factors, which is supported by the results of family and twin studies [8-10]. In the recent years, genome-wide association studies (GWAS) have identified genetic variation associated with 37 38 loneliness [11] and, to a lesser degree, with BPD [12]. Despite findings from twin studies supporting a 39 genetic correlation between BPD and loneliness, it has not yet been investigated whether the genetic 40 variants associated with loneliness are more common in individuals with BPD. Therefore, the current 41 study uses genome-wide genetic data to assess the genetic and phenotypic overlap between loneliness and BPD and explore its association with childhood maltreatment. 42

43 While loneliness is a transdiagnostic feature of psychopathology, it plays a central role in interpersonal 44 dysfunction in BPD: individuals with BPD often report a lack of sense of belonging and the fear of being abandoned or socially excluded [13]. BPD is a personality disorder with a prevalence of 0.92–1.90 % in 45 46 western countries [14], associated with a high economic burden to the health care system and 47 economy [e.g. 15] and partly attributable to genetic factors [12]. Adler and Buie observed intensely 48 painful aloneness as a core experiential state in their characterological work with BPD patients already in 1979 [16], Gunderson emphasized that the fear of aloneness discriminates BPD from other 49 50 personality disorders [1] and contributes to their high sensitivity towards social rejection [17, 18].

3

Genetic overlap of loneliness and Borderline Personality Disorder

Additionally, the interpersonal style of BPD patients, characterized as intense and unstable, maintains 51 52 the pattern of recurrent interpersonal problems [17]. Several studies have shown increased levels of loneliness in BPD, which have been linked to smaller social networks [19, 20]. Furthermore, loneliness 53 in BPD is linked to impairments of social-cognitive processing such as the experienced confidence in 54 55 one's own social-emotional judgments [21] and the strength of basic affiliative behaviors, such as 56 behavioral mimicry [22]. BPD patients describe the feeling of loneliness as a persisting state arising as early as in childhood [23], suggesting that an increased propensity towards loneliness might be 57 apparent at an early age already. Disorder-specific therapeutic interventions are successful in 58 59 improving acute symptoms such as impulsivity or non-suicidal self-harming behaviours, but are less effective in reducing the feeling of loneliness with consequences for persistence of impairments in the 60 patients' social functioning level [24, 25]. Therefore, a deeper understanding of the determinants of 61 62 loneliness in BPD is of particular interest.

Genetic studies have contributed substantially to our understanding of inter-individual differences in 63 64 mental health [26]. Twin and family studies aim to estimate the influence of genetic and environmental 65 influences on the variation of traits or disorder risk using the information on genetic relatedness and 66 shared family environment [27]. As a complementary approach, genome-wide association studies 67 (GWAS) aim to identify single nucleotide polymorphisms (SNPs), i.e. common changes of single base pairs in the DNA, associated with a specific phenotype. For psychiatric symptoms and disorders, the so 68 69 called SNP-based heritability, i.e. the variance explained by the common variants assessed in a GWAS, 70 usually accounts for around one third of the heritabilities estimated in twin studies [26]. Besides 71 insights into specific genes and pathways involved in disease etiology, GWAS also allow the estimation 72 to what degree the association signal, and thereby the underlying genetic factors, are shared between 73 disorders and traits. For example, genetic correlations are point estimates of the genetic similarity, and can be estimated using summary statistics of independent GWAS with linkage disequilibrium (LD)-74 score regression [28]. Another approach is the calculation of polygenic scores (PGS) based on the 75 76 identified associations in GWAS (discovery samples) in independent target samples of healthy or

Genetic overlap of loneliness and Borderline Personality Disorder

77 affected individuals, representing the individual's propensity towards a disease or trait [29]. PGS of 78 psychiatric phenotypes still only explain a limited amount of variance and are therefore not applicable in clinical practice. However, they have the advantage that they can be also computed in smaller 79 samples, and have proven to be a useful tool in research to investigate, for example, the association 80 81 of the genetic predisposition to a trait with related phenotypes.

82 Family and twin studies demonstrate that genetic factors contribute to BPD as well as to loneliness. The heritability of BPD is estimated to be around 46-69% [30, 31], while genetic factors explain 83 84 approximately 38-48% of the variance in loneliness in adults [8-10]. Analyses of shared genetic and 85 environmental factors for borderline personality features and loneliness revealed a high genetic correlation of r = .64, but also a unique environmental correlation of r = .40 in a twin study [32]. 86 Findings of another twin study indicated that loneliness might mainly be a consequence of the genetic 87 88 determinants of BPD traits [33].

A GWAS assessing borderline personality features as a dimensional trait found a SNP-heritability of 89 90 23% [34]. Moreover, the polygenic score (PGS) for borderline personality features based on this GWAS 91 was found to have a positive association with neuroticism [35], a personality trait associated with loneliness [36]. So far, one case-control GWAS, i.e. comparing BPD patients diagnosed using 92 established diagnostic systems to controls, has been performed which did not identify associated 93 single variants but indicated significant gene-based associations in the genes coding for 94 95 dihydropyrimidine dehydrogenase (DPYD) and plakophilin-4 (PKP4), which have been previously linked 96 to other mental disorders, e.g. schizophrenia [12]. BPD was found to have positive genetic correlations 97 with major depression, bipolar disorder, and schizophrenia [12] as well as with the personality traits 98 neuroticism and, to a lesser degree, openness to experience [37]. At the same time, a recent GWAS in 99 the UK Biobank identified 15 genome-wide significant loci associated with loneliness [11], measured by three variables assessing the feeling of loneliness, the frequency of interacting with others and the 100 possibility to confide in others. In a phenome-wide association study the PGS for loneliness was 101 102 associated with personality traits, especially neuroticism, and a wide range of somatic but also

Genetic overlap of loneliness and Borderline Personality Disorder

psychiatric disorders such as mood disorders and depression [38]. However, this approach has not
been used yet to study the association of loneliness with BPD.

Childhood maltreatment has been identified a major environmental risk factor for BPD with individuals 105 with a diagnosis of BPD being around thirteen times more likely to report childhood maltreatment than 106 107 non-clinical controls [39, 40]. Some studies suggest an interaction between adverse life events and the 108 genetic risk for mental disorders [e.g. 41, 42]. For example, the genetic correlation of major depression 109 disorder with waist circumference was significantly greater in individuals reporting exposure to trauma 110 compared to those not reporting trauma exposure [41]. Moreover, genetic vulnerability and stressful 111 life events have not only shown additive but also an interactive effect on depressive symptoms with 112 especially increased depression scores in subjects with both, stressfull life events and high polygenic risk 113 [42]. Since childhood maltreatment is also related to a higher risk for perceived social isolation in adulthood [43-45], childhood maltreatment might be crucial in gene-environment interactions 114 associated with loneliness in BPD. 115

116 The aim of the present study was to investigate the genetic and phenotypic overlap between loneliness 117 and BPD and explore its association with childhood maltreatment. For this, we analyzed data from two independent genotyped BPD samples. The first, previously published, sample (Witt2017-sample) 118 119 consisted of 998 BPD patients and 1545 HCs [12]. The second sample (KFO-sample) was an 120 independent clinical sample of 187 well-characterized patients with BPD and 261 HCs who provided 121 data on loneliness and childhood maltreatment and were part of the sample recruited by the clinical 122 research unit KFO 256 [46]. Due to the genetic correlation of loneliness with borderline personality 123 features observed in a twin study [32] and known association of loneliness-PGS with psychiatric 124 disorders in a phenomewide association study [38], we wanted to test this association in our samples in a first step. We expected 1) a positive genetic correlation between loneliness and BPD, 2) higher 125 126 loneliness-PGS in BPD cases compared to controls, and 3) a positive association of the loneliness-PGS 127 and an individual's loneliness. Furthermore, we analyzed whether our findings can be explained by the 128 genetic disposition to neuroticism, a personality trait associated with loneliness and BPD in the past

Genetic overlap of loneliness and Borderline Personality Disorder

- [36-38]. Finally, we explored whether 4) the severity of childhood maltreatment predicts loneliness
- 130 stronger for BPD patients with a high genetic risk for loneliness in the KFO-sample.
- 131 2 Materials and Methods
- 132 2.1 Witt2017-Sample characteristics and methods
- 133 2.1.1 Sample Characteristics

The Witt2017-sample consisted of a BPD GWAS sample described in detail previously in Witt et al. [12]. Briefly, controls and subjects meeting DSM-IV criteria for BPD were recruited at three university hospitals in Germany. All subjects provided written informed consent, and the study was approved by the local ethics committees. After quality control (see below), the sample consisted of 998 cases (91.58% female, mean age 29.58, range: 18–65 years, *SD* = 8.64) and 1545 controls (56.18% female, mean age 44.19 years, range: 18–72 years, *SD* = 13.24).

### 140 **2.1.2 Genetic correlation analysis**

To obtain a point estimate of the genetic correlation of loneliness with BPD, we used LD-score 141 142 regression [28]. LD-score regression allows the calculation of genetic correlations of GWAS that have 143 been carried out in independent samples. Calculations were carried out with a free intercept and the European ancestry samples from the 1000 Genomes data as LD structure reference panel [47]. 144 Summary statistics from the GWAS of loneliness (N = 445 024) [11] and the GWAS of BPD (998 cases, 145 146 1545 controls) [12] were used as input. In order to capture associations with the feeling of loneliness, 147 as assessed with the ULS-R in the current study, we used the GWAS based on the single item 'Do you 148 often feel lonely?' instead of the 3 item measure reflecting more strongly social isolation, that is, the frequency of social interaction. 149

### 150 2.1.3 Polygenic Scores

For the present analyses, PGS were calculated based on an updated quality control and imputation procedure, which has been described in detail in Streit et al. [37]. Subjects were genotyped using Illumina Infinium PsychArray-24 Bead Chips (Illumina, San Diego, CA, USA). Genetic markers and subjects were filtered after the following exclusion criteria: genotypic and individual missingness (>

Genetic overlap of loneliness and Borderline Personality Disorder

2%), missingness differences between cases and controls (> 2%), deviation from autosomal
heterozygosity (|Fhet| > 0.2) or deviation from Hardy-Weinberg equilibrium (controls: p < 1\*10-6,</li>
cases: p < 1\*10-10). Additionally, subjects were excluded when they showed sex mismatches, cryptical</li>
relatedness, or were genetic outliers.

Imputation was performed with the publicly available reference panel from the Haplotype Reference
 Consortium (EGAD00001002729), using EAGLE/MINIMAC3 [default settings, variable chunk size of 132
 genomic chunks; 48, 49], and best-guess genotypes were used for PGS analyses.

162 For PGS calculation, variants in the Witt2017-sample were filtered for imputation quality with an INFO 163 score of >=0.9, and minor allele frequency of >=5%. PGS were then calculated using PRSice 2.1.6 clumping SNPs based on the p-value in the discovery samples and LD-structure in the target sample 164 with standard settings (distance = 250kb, p = 1,  $r^2 = 0.1$ ) [50]. PGS were calculated for loneliness 165 166 (loneliness-PGS) using summary statistics from Day et al. [11] based on the GWAS for loneliness assessed as a single item, and for neuroticism using summary statistics from Nagel et al. [51], excluding 167 168 SNPs with an INFO score <0.9 in the discovery sample. PGS were calculated for 10 p-value thresholds 169 (p-value threshold (PT): 5\*10-8, 1\*10-6, 1\*10-4, 0.001, 0.01, 0.05, 0.1, 0.2, 0.5 and 1.0; see Supplementary Table S1 for number of included SNPs). There was no sample overlap of the discovery 170 samples with the Witt2017-sample. 171

PRSice2 [50] was used to calculate logistic regression models with case-control status as the dependent
variable, and loneliness-PGS as a predictor of interest and the first 5 ancestry principal components
(PC1–PC5) as covariates. As effect size measure, the increase in Nagelkerke's pseudo-R<sup>2</sup> (NkR<sup>2</sup>), was
calculated, comparing the full model (including PGS and covariates as predictors) to the reduced a
model (including only covariates as predictors).

177 2.2 KFO-Sample – characteristics and methods

### 178 2.2.1 Sample Characteristics

A total of 448 female adult individuals who passed genetic quality control were included in the present
analysis, 187 of whom met DSM-IV criteria for BPD (age *M* = 29.35, *SD* = 7.69) and 261 were healthy

Genetic overlap of loneliness and Borderline Personality Disorder

181	controls (HC, age $M = 27.56$ , $SD = 6.94$ ). Participants of the BPD group were slightly older ( $t = -2.58$ , $p$
182	= .010, $d$ =25). Data on childhood traumatization was available for subsample of 409 participants
183	(169 BPD, 240 HC), and data on loneliness for 290 individuals (155 BPD, 135 HC). For 276 subjects (144
184	BPD, 132 HC), both were available. Recruitment was carried out by the central project of the KFO 256,
185	which is a clinical research unit funded by the German Research Foundation (DFG) dedicated to
186	investigating mechanisms of disturbed emotion processing in BPD [46]. The diagnosis of BPD according
187	to DSM-IV was made by trained clinical psychologists using the International Personality Disorder
188	Examination [52], a semistructured clinical interview assessing personality disorders for both the DSM-
189	IV and the ICD-10 classification systems. All patients met at least five of the nine DSM-IV criteria for
190	BPD.

191 General exclusion criteria were a lifetime history of psychotic or bipolar I disorder, current substance 192 addiction, current pregnancy, history of organic brain disease, skull or brain damage, severe 193 neurological illness or psychotropic medication at the time of the testing as well as a positive urine 194 toxicology screen for illicit drugs. Additional exclusion criteria for the healthy controls were any lifetime 195 or current psychiatric diagnoses.

196 The study was conducted in accordance with the Declaration of Helsinki and was approved by the 197 Research Ethics Board of the University of Heidelberg. Subjects provided written informed consent 198 prior to study participation.

199 2.2.2 Measures

200 Loneliness. Loneliness, that is the subjective experience of social isolation, was assessed using the 201 Revised University of California Los Angeles Loneliness Scale (ULS-R) [53, German version: 54]. The 202 ULS-R consists of 20 items that are rated on a 5-point Likert scale (range: 1 'not at all' to 5 'totally') 203 combined in a sum score (range: 20-100) with higher scores indicating higher levels of loneliness. Internal consistency for the ULS-R was  $\alpha$  = .972 (BPD: Cronbach's  $\alpha$  = .938; HCs: Cronbach's  $\alpha$  = .886). 204 Childhood Matreatment. Severity of childhood maltreatment was assessed using the short form of 205 206 the Childhood Trauma Questionnaire (CTQ-SF) [55, German version: 56]. Subjects rated the frequency

Genetic overlap of loneliness and Borderline Personality Disorder

207 of maltreatment in childhood and adolescence in 25 items using a 5-point Likert scale (range: 1 'not at 208 all' to 5 'very often), with sum-scores ranging from 25 to 125. Internal consistency for the CTQ-SF was

209  $\alpha$  = .954 (BPD: Cronbach's  $\alpha$  = .930; HCs: Cronbach's  $\alpha$  = .873).

### 2.2.3 Genotyping, quality control and imputation 210

211 DNA was extracted from peripheral blood samples using automated DNA extraction with the chemagic

212 Magnetic Separation Module I (Chemagen Biopolymer-Technologie, Baesweiler, Germany). All

- samples were genotyped using Illumina InfiniumGlobal Screening Arrays (Illumina, San Diego, CA, 213
- 214 USA).
- 215 Genetic quality control and imputation for the KFO-sample was carried out in the frame of a larger

ongoing BPD GWAS study [57], and was done as described for the Witt2017-sample. For the present 216

- 217 analyses, the subjects from the KFO-sample were extracted from the larger data set, and homogeneity
- 218 of the dataset was ensured by excluding subjects >|4.5| SD on the first 20 PCs.

### 2.2.4 Polygenic Scores 219

220 PGS for loneliness and neuroticism were calculated and tested for association with case-control status 221 using PRSice2 as described for the Witt2017-sample. There was no sample overlap of the discovery 222 samples with the KFO-sample. The number of included SNPs for each p-value threshold are shown in Supplementary Table S1. 223

### 2.2.5 Statistical Analysis 224

225 The loneliness-PGS which showed the strongest association with case-control status in sample 2, PT = 226 0.1, was selected for further analyses in the sample. To analyze the relationship between self-reported loneliness and the loneliness-PGS, we applied multiple linear regression analysis with the loneliness-227 228 PGS as predictor and ULS-R score as dependent variable, controlling for the target cohort's specific 229 principal components (PC1–PC5). To examine whether the loneliness-PGS moderates the association 230 of the severity of childhood maltreatment and the ULS-R score in the BPD group, a moderation analysis with the z-standardized predictors CTQ score, ULS-R score and their interaction term was performed. 231 232 We used the PROCESS macro by Hayes AF [58], which uses ordinary least squares regression, yielding

Genetic overlap of loneliness and Borderline Personality Disorder

unstandardized coefficients for all effects. Bootstrapping with 5000 samples together with heteroscedasticity consistent standard errors (HC3) [59] were employed to compute the confidence intervals. In all analyses, the first five PCs were included as covariates to control for population stratification. In addition, the PGS for neuroticism (neuroticism-PGS) was included as a covariate in a second step in order to control for its often reported association to BPD and loneliness [60].

### 238 3 Results

## 239 3.1 Genetic correlation

240 In the LD-score regression analysis, the BPD GWAS [12] showed a positive genetic correlation with

241 the loneliness GWAS ([11]; rg = .23 [95% CI: .046 - .42]; p = .015).

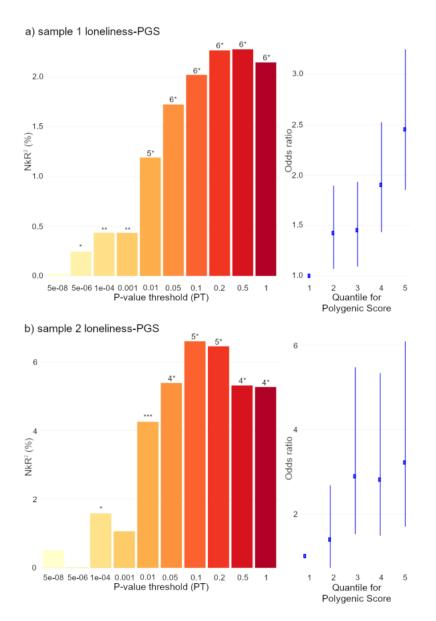
## 242 **3.2 PGS association with case-control status**

Loneliness-PGS showed a positive association with BPD case-control status: higher loneliness-PGS were observed in the BPD cases (see Figure 1, details see Supplementary Tables S2-S7). For the Witt2017-sample, the strongest association was observed for the PT = 0.5 ( $NkR^2$  = 2.3%, p = 2.7\*10<sup>-12</sup>), and the association was replicated in the KFO-sample (PT = 0.1,  $NkR^2$  = 6.6%, p = 4.4\*10<sup>-6</sup>). When adding the best fit neuroticism-PGS (both studies PT = 0.1) as a covariate, a reduced  $NkR^2$  was observed, but the association remained significant (Witt2017-sample: PT = 0.5,  $NkR^2$  = 0.6%, p = 0.00019; KFOsample: PT = 0.1,  $NkR^2$  = 2.7%, p = 0.0021).

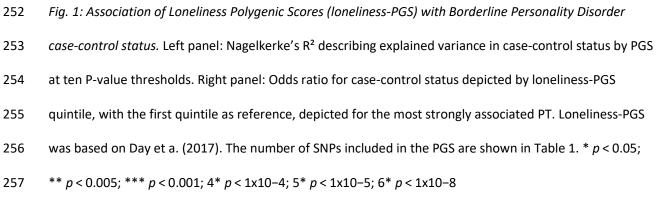
250

medRxiv preprint doi: https://doi.org/10.1101/2023.03.16.23286984; this version posted August 18, 2023. The copyright holder for this preprint (which was not certified by peer review) is the author/funder, who has granted medRxiv a license to display the preprint in perpetuity.









258

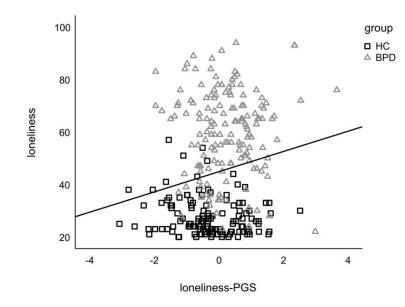
### 259 3.3 Prediction of loneliness by loneliness-PGS

BPD patients reported a higher level of loneliness than HC (t = -22.186, p < .001, d = -2.493). Multiple linear regression analyses revealed that the loneliness-PGS and PCs predicted 5.8% of the variance of

Genetic overlap of loneliness and Borderline Personality Disorder

the ULS-R score in the KFO-sample combined for patient and control groups (F(6, 283) = 2.92, p = .009, 262 adjusted  $R^2 = .038$ ), with the loneliness-PGS as the only significant predictor ( $\beta = .185$ , p = .002, Figure 263 2). This finding remained significant when we additionally controlled for the neuroticism-PGS (F(7, 282)) 264 = 3.46, p = .001, adjusted  $R^2$  = .056,  $\beta$  = .126, p = .046). Separate analyses for the BPD and HC group 265 266 revealed no significant relationship within the subgroups (BPD: F(6, 148) = 1.24, p = .287; HC: F(6, 128)267 = 1.05, p = .396, additionally controlled for neuroticism-PGS BPD: F(7, 147) = 1.06, p = .390; HC: F(7, 147)127) = 0.89, p = .513).268





270

Fig. 2. Association between the standardized loneliness-PGS and loneliness assessed with the ULS-R in HC 271 272 and BPD.

273

#### 3.4 Exploring loneliness-PGS as a potential modulating factor of the association between childhood 274

#### 275 traumatization and loneliness in BPD

To analyze the role of the genetic risk for loneliness as a vulnerability factor that might modulate the 276 association of childhood traumatization and loneliness, moderation analysis was applied for the BPD 277 group. The overall model was not significant, F(8, 135) = 1.712, p = .101,  $R^2 = .103$ . Results show that 278 the loneliness-PGS did not moderate the effect between CTQ and loneliness,  $\Delta R^2 = .004$ , F(1, 279 135) = 0.458, p = .500, [95% CI: -2.484; 5.067]. This did not change with the addition of the 280

Genetic overlap of loneliness and Borderline Personality Disorder

Neuroticism-PGS (overall F(9,134) = 1.506, p = .152,  $R^2 = .104$ ; no interaction effect: F(1, 1)281

282 134) = 0.452, 
$$p$$
 = .503,  $\Delta R^2$  = .004, 95% CI: [-2.483; 5.038]; Table 1).

283

### Table 1 284

Prediction of loneliness by childhood maltreatment and Loneliness-PGS 285

	в	SE	t	р
intercept	59.071	1.386	42.620	< .001
СТQ	3.581	1.523	2.351	.020
loneliness-PGS	-0.685	1.453	-0.471	.638
CTQ*loneliness-PGS	1.278	1.901	0.672	.503
PC1	-2.397	1.342	-1.786	.076
PC2	-0.979	1.520	-0.644	.520
PC3	-0.559	1.517	-0.369	.713
PC4	-0.855	1.378	-0.621	.536
PC5	-2.302	1.467	-1.570	.119
neuroticism-PGS	0.319	1.288	0.248	.605

Note. Predictors were z-standardized, PGS = polygenic score, CTQ = childhood trauma questionnaire 286

### **4** Discussion 288

289 The aims of the present study were to test a possible genetic overlap between loneliness and BPD, to 290 examine whether a higher genetic risk for loneliness is associated with higher loneliness experienced 291 by BPD patients, and to investigate whether the genetic risk for loneliness modulates the relationship 292 of the severity of childhood maltreatment and experienced loneliness in BPD. Therefore, we examined 293 genetic and self-report questionnaire data of patients with a clinical confirmed diagnosis of BPD and HC. We found evidence for a genetic overlap of BPD and loneliness, indicated by the genetic correlation 294 of the two GWAS, and the higher loneliness-PGS in the BPD groups in both samples. In addition, a 295 296 higher loneliness-PGS was associated with higher loneliness in the KFO-sample, but did not moderate 297 the relationship between childhood maltreatment and loneliness. The associations remained even when controlling for the neuroticism-PGS, indicating that the genetic bridge between BPD and 298 299 loneliness is partly but not only explained by a genetic propensity towards neuroticism as an anxious 300 personality trait.

<sup>287</sup> 

Genetic overlap of loneliness and Borderline Personality Disorder

301 Our findings indicate that the genetic factors contributing to BPD risk and to variation in loneliness in 302 the general population are partially shared via the observed genetic correlation of loneliness and BPD 303 as well as the positive association of the loneliness-PGS with BPD case-control status. This is in line 304 with former findings of a genetic association of borderline personality features and loneliness in a twin 305 study [32]. Together with repeated findings on increased levels of loneliness and smaller social 306 networks in BPD [19, 20], this finding underlines the relevance of loneliness in the context of BPD. The 307 fact that a genetic correlation has already been shown for several other somatic and psychiatric 308 diseases [38], supports prior research assuming loneliness as a transdiagnostically relevant risk factor 309 [5-7].

In the combined sample of patients and controls from the KFO-sample, we found loneliness-PGS to be 310 a positive predictor of self-reported loneliness, pointing towards the relevance of a genetic 311 312 vulnerability for loneliness. The small effect size suggests that other components such as actual social 313 isolation are important factors. That this association was not significant in the subgroups could be due 314 to the fact that HCs and BPD represent extreme groups regarding experienced loneliness, showing 315 reduced within-group but strong between-group variance. This suggests the need for further studies 316 that enroll participants in both groups varying more broadly in the level of loneliness. While the current 317 approach investigates the aggregate of the genetic association signal with loneliness and BPD, future studies in larger samples should examine which genes and pathways contribute to the genetic 318 319 correlation. This might generate further insight in the underlying biological contribution to loneliness. 320 In contrast to our hypothesis, the association of the severity of childhood maltreatment and reported loneliness was not moderated by the loneliness-PGS in the BPD group. While this suggests that that 321 322 there are no interacting contributions of genetics and childhood maltreatment to subjective 323 experienced loneliness, the lack of evidence may also have been caused by a lack of power due to the 324 rather small sample. Although we have not found a significant interaction, future studies in larger 325 samples should investigate whether subjects with an increased PGS for loneliness are especially 326 vulnerable when additionally exposed to childhood maltreatment.

15

Genetic overlap of loneliness and Borderline Personality Disorder

#### 4.1 Limitations 327

328 The present study has some limitations. First, due to the overrepresentation of women with BPD in the health care system, our results are largely based on female subjects. In the Witt2017-sample, 92% 329 330 of the BPD cases were female, and the KFO-sample consists of female participants only. Additionally, 331 both samples were of central European ancestry. Therefore the generalisability is limited and 332 replication in male or more balanced samples, and samples of other ancestries are needed.

Second, as already mentioned, our sample size was rather small for the investigation of the often small 333 334 genetic effects. In this regard, we consider it a strength of the study, that the evidence for a shared 335 genetic contribution to BPD and loneliness was replicated over different methods and two 336 independent samples. However, especially for the more detailed analyses in the KFO-sample, there is need for studies replicating or extending those findings in larger samples. Larger samples would 337 338 possibly allow to find effects that we could not confirm with our sample. Concurrently, larger GWAS samples, particularly for BPD, are warranted and would allow for more accurate estimations of genetic 339 340 correlations, and more detailed biostatistical analyses of the shared genetics of loneliness and BPD, 341 e.g. using methods taking both variants with equidirectional and opposing effects effect into account 342 [61], or applying methods such as Mendelian randomisation to allow for inference of causality [62]. 343 While prior studies on genes that are associated with loneliness reported enriched genetic signals for 344 genes expressed in specific brain tissues in cortical and cerebellar regions [38], a conclusion on the 345 genetic architecture is not possible based on our data, as we examined the aggregate of the genetic 346 association signal. Larger GWAS samples for BPD would also allow methods such as local genetic correlations to be applied that are suitable to identify the genes and pathways shared between 347 348 loneliness and BPD [63]. This could be helpful to further differentiate whether higher genetic risk 349 directly affects feelings of loneliness or perceptions and behaviours that may lead to more loneliness. 350 Thus, further research is needed to study the potentially complex interplay of genetic risk and e.g. 351 personality dispositions such as rejection sensitivity and behaviors such as social withdrawal which

Genetic overlap of loneliness and Borderline Personality Disorder

352 might affect not only loneliness, but also the objective social isolation as indicated by smaller social353 networks in people with BPD [17-20].

Third, as a self-report questionnaire, the CTQ represents a retrospective assessment of childhood 354 experiences rather than an objective description of the exposure and experiences of adverse childhood 355 356 experiences [64]. That should be considered in the interpretation of effects of childhood maltreatment 357 and emphasizes the need for studies with prospective designs. In addition, with the CTQ sum score we captured childhood maltreatment as a global measure, as a more detailed investigation of the interplay 358 359 of different subtypes of maltreatment with the genetic propensity to loneliness was not possible due 360 to the sample size. However, the type and timing of childhood maltreatment has been shown to influence its consequences [65] and should therefore be taken into account in future studies with 361 larger samples, which would allow finer-grained analyses of different types of maltreatment such as 362 363 emotional, physical and sexual abuse and neglect. Moreover, the measurement of the chronicity of loneliness might be the more appropriate tool to capture an association with genetic predispositions. 364 365 Although the ULS-R is the most established instrument for measuring loneliness, originally 366 conceptualized as a trait measure, it has been shown that most often it varies across time influenced 367 by an individual's current state instead of being exclusively a trait [66].

### 368 **4.2** Conclusion

Despite the limitations mentioned above, our study is, as far as we know, the first study using genome-369 370 wide genetic data to link the polygenic propensity for loneliness to BPD, finding evidence for a higher 371 genetic risk for loneliness in BPD compared to HC in two independent samples. Further studies and larger samples are needed to further dissect the genetic overlap, investigate possible effects of 372 373 different types of childhood maltreatment interacting with the loneliness-PGS and address whether 374 the association is specific for BPD or reflects a transdiagnostically relevant association. It is important 375 to note that even though our findings have shown that genetic risk for loneliness explains some of the reported loneliness, this does not mean that it is not responsive to psychotherapeutic interventions. 376 377 Therefore, our findings emphasize the importance of considering genetic risk when investigating the

Genetic overlap of loneliness and Borderline Personality Disorder

- determinants of loneliness in BPD in order to tailor interventions like social skill training or the 378
- 379 reappraisal of social interactions to the specific mechanism relevant to loneliness in people with BPD.

#### **5** Acknowledgements 380

- We thank all participants involved in the study. This project was funded the German Research 381
- 382 Foundation (KFO-256 and GRK2350/3 – 324164820).

### **6** Competing interests 383

384 The authors declare none.

385

Genetic overlap of loneliness and Borderline Personality Disorder

#### References 386

- 387 1. Gunderson JG, The borderline patient's intolerance of aloneness: insecure attachments and 388 therapist availability. Am 1 Psychiatry, 1996. 153(6): 752-8 389 https://doi.org/10.1176/ajp.153.6.752.
- 2. Peplau L & Perlman D, Loneliness: A sourcebook of current theory, research and therapy. Vol. 390
- 391 36. 1982: John Wiley & Sons Incorporated.
- 392 3. Cacioppo JT, Ernst JM, Burleson MH, McClintock MK, Malarkey WB, Hawkley LC, et al., Lonely
- 393 traits and concomitant physiological processes: The MacArthur social neuroscience studies.
- 394 International Journal of Psychophysiology, 2000. 35(2-3): 143-154 https://doi.org/10.1016/s0167-8760(99)00049-5. 395
- 396 4. Cacioppo JT, Cacioppo S, & Boomsma DI, Evolutionary mechanisms for loneliness. Cognition & emotion, 2014. 28(1): 3-21 https://doi.org/10.1080/02699931.2013.837379. 397
- 398 5. Holt-Lunstad J, Smith TB, Baker M, Harris T, & Stephenson D, Loneliness and social isolation as
- risk factors for mortality: a meta-analytic review. Perspectives on psychological science, 2015. 399
- 400 10(2): 227-237 https://doi.org/10.1177/1745691614568352.
- 401 6. Mushtag R, Shoib S, Shah T, & Mushtag S, Relationship between loneliness, psychiatric disorders and physical health? A review on the psychological aspects of loneliness. Journal of 402 clinical JCDR, 2014. 8(9): 403 and diagnostic research: WE01 https://doi.org/10.7860/JCDR/2014/10077.4828. 404
- 405 7. Pengpid S & Peltzer K, Associations of loneliness with poor physical health, poor mental health and health risk behaviours among a nationally representative community-dwelling sample of 406 middle-aged and older adults in India. International journal of geriatric psychiatry, 2021. 407
- 408 36(11): 1722-1731 https://doi.org/10.1002/gps.5592.

Genetic overlap of loneliness and Borderline Personality Disorder

- Boomsma DI, Willemsen G, Dolan CV, Hawkley LC, & Cacioppo JT, Genetic and environmental 409 8. 410 contributions to loneliness in adults: The Netherlands Twin Register Study. Behavior genetics, 2005. 35: 745-752 https://doi.org/10.1007/s10519-005-6040-8. 411
- 412 9. Distel MA, Rebollo-Mesa I, Abdellaoui A, Derom CA, Willemsen G, Cacioppo JT, et al., Familial 413 resemblance for loneliness. **Behavior** genetics, 2010. 40: 480-494 https://doi.org/10.1007/s10519-010-9341-5. 414
- 415 10. Matthews T, Danese A, Wertz J, Odgers CL, Ambler A, Moffitt TE, et al., Social isolation, 416 loneliness and depression in young adulthood: a behavioural genetic analysis. Social psychiatry

and psychiatric epidemiology, 2016. 51: 339-348 https://doi.org/10.1007/s00127-016-1178-7. 417

- 418 11. Day F, Ong K, & Perry J, Elucidating the genetic basis of social interaction and isolation. Nature
- communications, 2018. 9(1): 2457 https://doi.org/10.1038/s41467-018-04930-1. 419
- 420 12. Witt S, Streit F, Jungkunz M, Frank J, Awasthi S, Reinbold C, et al., Genome-wide association study of borderline personality disorder reveals genetic overlap with bipolar disorder, major 421 schizophrenia. Translational psychiatry, 2017. 7(6): e1155-e1155 422 depression and https://doi.org/10.1038/tp.2017.115. 423
- 424 13. Association AP, Diagnostic and statistical manual of mental disorders: DSM-5. Vol. 5. 2013: American psychiatric association Washington, DC. 425
- Volkert J, Gablonski TC, & Rabung S, Prevalence of personality disorders in the general adult 426 14. population in Western countries: systematic review and meta-analysis. Br J Psychiatry, 2018. 427
- 213(6): 709-715 https://doi.org/10.1192/bjp.2018.202. 428
- 429 15. Meuldijk D, McCarthy A, Bourke ME, & Grenyer BF, The value of psychological treatment for 430 borderline personality disorder: Systematic review and cost offset analysis of economic evaluations. PloS one, 2017. 12(3): e0171592 https://doi.org/10.1371/journal.pone.0171592. 431
- 432 16. Adler G & Buie DH, Jr., Aloneness and borderline psychopathology: the possible relevance of child development issues. Int J Psychoanal, 1979. 60(1): 83-96. 433

- 434 17. Gunderson JG, Disturbed relationships as a phenotype for borderline personality disorder. Am
- 435 *J Psychiatry*, 2007. 164(11): 1637-40 <u>https://doi.org/10.1176/appi.ajp.2007.07071125</u>.
- 436 18. Gao S, Assink M, Cipriani A, & Lin K, Associations between rejection sensitivity and mental
  437 health outcomes: A meta-analytic review. *Clin Psychol Rev*, 2017. 57: 59-74
  438 <u>https://doi.org/10.1016/j.cpr.2017.08.007</u>.
- Liebke L, Bungert M, Thome J, Hauschild S, Gescher DM, Schmahl C, et al., Loneliness, social
  networks, and social functioning in borderline personality disorder. *Personality Disorders: Theory, Research, and Treatment*, 2017. 8(4): 349-356 https://doi.org/10.1037/per0000208.
- 442 20. Nenov-Matt T, Barton BB, Dewald-Kaufmann J, Goerigk S, Rek S, Zentz K, et al., Loneliness,
- 443 social isolation and their difference: a cross-diagnostic study in persistent depressive disorder
- and borderline personality disorder. *Frontiers in Psychiatry*, 2020. 11: 608476
  https://doi.org/10.3389/fpsyt.2020.608476.
- Thome J, Liebke L, Bungert M, Schmahl C, Domes G, Bohus M, *et al.*, Confidence in facial
  emotion recognition in borderline personality disorder. *Personality Disorders: Theory, Research, and Treatment*, 2016. 7(2): 159-168 <a href="https://doi.org/10.1037/per0000142">https://doi.org/10.1037/per0000142</a>.
- Hauschild S, Winter D, Thome J, Liebke L, Schmahl C, Bohus M, *et al.*, Behavioural mimicry and
  loneliness in borderline personality disorder. *Comprehensive Psychiatry*, 2018. 82: 30-36
  https://doi.org/10.1016/j.comppsych.2018.01.005.
- 452 23. Sagan O, The loneliness of personality disorder: a phenomenological study. *Mental health and*453 social inclusion, 2017. 21(4): 213-221 <u>https://doi.org/10.1108/MHSI-04-2017-0020</u>.
- Zanarini MC, Frankenburg FR, Reich DB, & Fitzmaurice GM, Fluidity of the subsyndromal
  phenomenology of borderline personality disorder over 16 years of prospective follow-up. *American Journal of Psychiatry*, 2016. 173(7): 688-694
  <u>https://doi.org/10.1176/appi.ajp.2015.15081045</u>.

- 25. Zanarini MC, Frankenburg FR, Reich DB, Silk KR, Hudson JI, & McSweeney LB, The 458 subsyndromal phenomenology of borderline personality disorder: a 10-year follow-up study. 459 Psychiatry, 2007. 164(6): 460 American Journal of 929-935 https://doi.org/10.1176/ajp.2007.164.6.929. 461
- 462 26. Andreassen OA, Hindley GF, Frei O, & Smeland OB, New insights from the last decade of research in psychiatric genetics: discoveries, challenges and clinical implications. World 463 464 Psychiatry, 2023. 22(1): 4-24 https://doi.org/10.1002/wps.21034.
- 465 27. Shih RA, Belmonte PL, & Zandi PP, A review of the evidence from family, twin and adoption studies for a genetic contribution to adult psychiatric disorders. International review of 466
- psychiatry, 2004. 16(4): 260-283 https://doi.org/10.1080/09540260400014401. 467
- 28. Bulik-Sullivan BK, Loh P-R, Finucane HK, Ripke S, Yang J, Consortium SWGotPG, et al., LD Score 468 469 regression distinguishes confounding from polygenicity in genome-wide association studies. 470 Nature genetics, 2015. 47(3): 291-295 https://doi.org/10.1038/ng.3211.
- Wray NR, Lee SH, Mehta D, Vinkhuyzen AA, Dudbridge F, & Middeldorp CM, Research review: 471 29.
- polygenic methods and their application to psychiatric traits. Journal of child psychology and 472
- psychiatry, 2014. 55(10): 1068-1087 https://doi.org/10.1111/jcpp.12295. 473
- Skoglund C, Tiger A, Rück C, Petrovic P, Asherson P, Hellner C, et al., Familial risk and heritability 30. 474 475 of diagnosed borderline personality disorder: a register study of the Swedish population. Molecular psychiatry, 2021. 26(3): 999-1008 https://doi.org/10.1038/s41380-019-0442-0. 476
- 31. Torgersen S, Lygren S, Øien PA, Skre I, Onstad S, Edvardsen J, et al., A twin study of personality 477 478 disorders. Comprehensive psychiatry, 2000. 41(6): 416-425 https://doi.org/10.1053/comp.2000.16560. 479
- 480 32. Schermer JA, Colodro-Conde L, Grasby KL, Hickie IB, Burns J, Ligthart L, et al., Genetic and environmental causes of individual differences in borderline personality disorder features and 481

- 482 loneliness are partially shared. Twin Research and Human Genetics, 2020. 23(4): 214-220 483 https://doi.org/10.1017/thg.2020.62.
- 484 33. Skaug E, Czajkowski NO, Waaktaar T, & Torgersen S, The role of sense of coherence and 485 loneliness in borderline personality disorder traits: a longitudinal twin study. Borderline 486 Personality Disorder and Emotion Dysregulation, 2022. 9(1): 19 https://doi.org/10.1186/s40479-022-00190-0. 487
- 488 34. Lubke G, Laurin C, Amin N, Hottenga JJ, Willemsen G, van Grootheest G, et al., Genome-wide 489 analyses of borderline personality features. Molecular psychiatry, 2014. 19(8): 923-929 https://doi.org/10.1038/mp.2013.109. 490
- 491 35. Gale CR, Hagenaars SP, Davies G, Hill WD, Liewald DC, Cullen B, et al., Pleiotropy between neuroticism and physical and mental health: findings from 108 038 men and women in UK 492 Biobank. Translational psychiatry, 2016. 6(4): e791-e791 https://doi.org/10.1038/tp.2016.56. 493
- Buecker S, Maes M, Denissen JJ, & Luhmann M, Loneliness and the Big Five personality traits: 494 36.
- meta-analysis. 2020. 495 А European Journal of Personality, 34(1): 8-28 https://doi.org/10.1002/per.2229. 496
- 497 37. Streit F, Witt SH, Awasthi S, Foo JC, Jungkunz M, Frank J, et al., Borderline personality disorder and the big five: molecular genetic analyses indicate shared genetic architecture with 498 499 neuroticism openness. Translational Psychiatry, 2022. 153 and 12(1): https://doi.org/10.1038/s41398-022-01912-2. 500
- Abdellaoui A, Sanchez-Roige S, Sealock J, Treur JL, Dennis J, Fontanillas P, et al., Phenome-wide 501 38. 502 investigation of health outcomes associated with genetic predisposition to loneliness. Human 503 molecular genetics, 2019. 28(22): 3853-3865 <u>https://doi.org/10.1093/hmg/ddz219</u>.
- Porter C, Palmier-Claus J, Branitsky A, Mansell W, Warwick H, & Varese F, Childhood adversity 504 39. and borderline personality disorder: a meta-analysis. Acta Psychiatrica Scandinavica, 2020. 505 506 141(1): 6-20 https://doi.org/10.1111/acps.13118.

- Kleindienst N, Vonderlin R, Bohus M, & Lis S, Childhood adversity and borderline personality 507 40. disorder. Analyses complementing the meta-analysis by Porter et al. (2020). Acta Psychiatr 508 Scand, 2021. 143(2): 183-184 https://doi.org/10.1111/acps.13256. 509
- 510 41. Coleman JR, Peyrot WJ, Purves KL, Davis KA, Rayner C, Choi SW, et al., Genome-wide gene-511 environment analyses of major depressive disorder and reported lifetime traumatic 512 experiences in UK Biobank. Molecular psychiatry, 2020. 25(7): 1430-1446 https://doi.org/10.1038/s41380-019-0546-6. 513
- 514 42. Colodro-Conde L, Couvy-Duchesne B, Zhu G, Coventry WL, Byrne EM, Gordon S, et al., A direct test of the diathesis-stress model for depression. Molecular psychiatry, 2018. 23(7): 1590-515
- 1596 https://doi.org/10.1038/mp.2017.130. 516
- 517 Gibson RL & Hartshorne TS, Childhood sexual abuse and adult loneliness and network 43. orientation. Child abuse & neglect, 1996. 20(11): 1087-1093 https://doi.org/10.1016/0145-518 519 2134(96)00097-x.
- Sheikh MA, Childhood physical maltreatment, perceived social isolation, and internalizing 520 44. symptoms: a longitudinal, three-wave, population-based study. European Child & Adolescent 521
- Psychiatry, 2018. 27(4): 481-491 https://doi.org/10.1007/s00787-017-1090-z. 522
- 45. Shevlin M, McElroy E, & Murphy J, Loneliness mediates the relationship between childhood 523 524 trauma and adult psychopathology: Evidence from the adult psychiatric morbidity survey. 525 Social psychiatry and psychiatric epidemiology, 2015. 50: 591-601 https://doi.org/10.1007/s00127-014-0951-8. 526
- Schmahl C, Herpertz SC, Bertsch K, Ende G, Flor H, Kirsch P, et al., Mechanisms of disturbed 527 46. 528 emotion processing and social interaction in borderline personality disorder: state of 529 knowledge and research agenda of the German Clinical Research Unit. Borderline personality disorder and emotion dysregulation, 2014. 1(1): 1-17 https://doi.org/10.1186/2051-6673-1-530
- 531 <u>12</u>.

- 532 47. Consortium TGP, A map of human genome variation from population-scale sequencing.
- 533 *Nature*, 2010. 467(7319): 1061-1073 <u>https://doi.org/10.1038/nature09534</u>.
- 48. Das S, Forer L, Schönherr S, Sidore C, Locke AE, Kwong A, *et al.*, Next-generation genotype imputation service and methods. *Nature genetics*, 2016. 48(10): 1284-1287
- 536 <u>https://doi.org/10.1038/ng.3656</u>.
- Loh P-R, Danecek P, Palamara PF, Fuchsberger C, A Reshef Y, K Finucane H, *et al.*, Referencebased phasing using the Haplotype Reference Consortium panel. *Nature genetics*, 2016.
  48(11): 1443-1448 https://doi.org/10.1038/ng.3679.
- 540 50. Choi SW & O'Reilly PF, PRSice-2: Polygenic Risk Score software for biobank-scale data.
- 541 *Gigascience*, 2019. 8(7): giz082 <u>https://doi.org/10.1093/gigascience/giz082</u>.
- 542 51. Nagel M, Jansen PR, Stringer S, Watanabe K, De Leeuw CA, Bryois J, et al., Meta-analysis of 543 genome-wide association studies for neuroticism in 449,484 individuals identifies novel 50(7): 920-927 544 genetic loci and pathways. Nature genetics, 2018. https://doi.org/10.1038/s41588-018-0151-7. 545
- 546 52. Loranger AW, International personality disorder examination: IPDE; DSM-IV and ICD-10; 547 interviews. 1999: PAR.
- 54853.Russell D, Peplau LA, & Cutrona CE, The revised UCLA Loneliness Scale: concurrent and549discriminant validity evidence. Journal of personality and social psychology, 1980. 39(3): 472-
- 550 480 <u>https://doi.org/10.1037//0022-3514.39.3.472</u>.
- 551 54. Döring N & Bortz J, Psychometrische Einsamkeitsforschung: Deutsche Neukonstruktion der
  552 UCLA Loneliness Scale. *Diagnostica*, 1993. 39(3): 224–239.
- 55. Bernstein DP, Stein JA, Newcomb MD, Walker E, Pogge D, Ahluvalia T, *et al.*, Development and
  validation of a brief screening version of the Childhood Trauma Questionnaire. *Child abuse & neglect*, 2003. 27(2): 169-190 https://doi.org/10.1016/S0145-2134(02)00541-0.

- Klinitzke G, Romppel M, Häuser W, Brähler E, & Glaesmer H, The German Version of the 556 56. Childhood Trauma Questionnaire (CTQ): psychometric characteristics in a representative 557 sample of the general population. Psychotherapie, Psychosomatik, Medizinische Psychologie, 558
- 2011. 62(2): 47-51 https://doi.org/10.1055/s-0031-1295495. 559
- 560 57. Witt S, Awasthi S, Rietschel M, Ripke S, Streit F, & Consortium IBG, 45. GENOME-WIDE ASSOCIATION STUDY OF BORDERLINE PERSONALITY DISORDER-AN UPDATE FROM THE 561 562 INTERNATIONAL BORDERLINE GENOMICS CONSORTIUM. European Neuropsychopharmacology, 2022. 63: e69 https://doi.org/10.1016/j.euroneuro.2022.07.133. 563
- Hayes AF, Introduction to mediation, moderation, and conditional process analysis: A 564 58. regression-based approach. 2017: Guilford publications. 565
- Davidson R & MacKinnon JG, Estimation and inference in econometrics. Vol. 63. 1993: Oxford 566 59. New York. 567
- 60. Abdellaoui A, Chen HY, Willemsen G, Ehli EA, Davies GE, Verweij KJ, et al., Associations 568 569 between loneliness and personality are mostly driven by a genetic association with neuroticism. Journal of personality, 2019. 87(2): 386-397 https://doi.org/10.1111/jopy.12397. 570
- 571 61. Smeland OB, Bahrami S, Frei O, Shadrin A, O'Connell K, Savage J, et al., Genome-wide analysis reveals extensive genetic overlap between schizophrenia, bipolar disorder, and intelligence. 572 Molecular psychiatry, 2020. 25(4): 844-853 https://doi.org/10.1038/s41380-018-0332-x. 573
- 574 62. Burgess S, Butterworth A, & Thompson SG, Mendelian randomization analysis with multiple genetic variants using summarized data. Genetic epidemiology, 2013. 37(7): 658-665 575 576 https://doi.org/10.1002/gepi.21758.
- Werme J, van der Sluis S, Posthuma D, & de Leeuw CA, An integrated framework for local 577 63. genetic correlation analysis. Nat Genet, 2022. 54(3): 274-282 https://doi.org/10.1038/s41588-578 022-01017-y. 579

580	64.	Baldwin JR, Reuben A, Newbury JB, & Danese A, Agreement between prospective and
581		retrospective measures of childhood maltreatment: a systematic review and meta-analysis.
582		JAMA psychiatry, 2019. 76(6): 584-593 <u>https://doi.org/10.1001/jamapsychiatry.2019.0097</u> .
583	65.	Herzog JI & Schmahl C, Adverse Childhood Experiences and the Consequences on
584		Neurobiological, Psychosocial, and Somatic Conditions Across the Lifespan. Front Psychiatry,
585		2018. 9: 420 https://doi.org/10.3389/fpsyt.2018.00420.
586	66.	Martín-María N, Caballero FF, Lara E, Domènech-Abella J, Haro JM, Olaya B, et al., Effects of

- 587 transient and chronic loneliness on major depression in older adults: A longitudinal study.
- 588 International journal of geriatric psychiatry, 2021. 36(1): 76-85
- https://doi.org/10.1002/gps.5397. 589