1

# **1 COVID-19 onset reduced the sex ratio at birth in**

# 2 South Africa

2	
3	

4 Gwinyai Masukume<sup>1,\*</sup>, Margaret Ryan<sup>2</sup>, Rumbidzai Masukume<sup>3</sup>, Dorota Zammit<sup>4</sup>, Victor

5	Grech <sup>1</sup> ,	Witness	Mapanga <sup>5,6</sup>
---	----------------------	---------	------------------------

- 6
- <sup>7</sup> <sup>1</sup>Academic Department of Paediatrics, Medical School, Mater Dei Hospital, Malta
- <sup>8</sup> <sup>2</sup>School of Social Work and Social Policy, Trinity College Dublin, Dublin, Ireland
- <sup>3</sup>Department of Obstetrics and Gynaecology, Faculty of Health Sciences, University of the
- 10 Witwatersrand, Johannesburg, South Africa
- <sup>4</sup>National Statistics Office, Malta
- <sup>5</sup>Noncommunicable Diseases Research Division, Wits Health Consortium (PTY) Ltd,
- 13 Johannesburg, South Africa
- <sup>6</sup>Division of Medical Oncology, Department of Medicine, School of Clinical Medicine,
- 15 Faculty of Health Sciences, University of the Witwatersrand, Johannesburg, South Africa
- 16
- 17
- 18 \* parturitions@gmail.com
- 19
- 20
- 21
- 22
- 23
- 24

2

## 25 Abstract

#### 26 Background

- 27 The sex ratio at birth [defined as male/(male+female) live births] is anticipated to
- approximate 0.510 with a slight male excess. Following sudden unexpected stressful events,
- this ratio has been observed to decrease transiently around 3-5 months following such events.
- 30 We hypothesised that stress engendered by the onset of the COVID-19 pandemic may have
- 31 caused such a decrease in South Africa 3-5 months after March 2020 since in this month,
- 32 South Africa reported its first COVID-19 case, death and nationwide lockdown restrictions
- 33 were instituted.

#### 34 Methods

35 We used publicly available recorded monthly live birth data from Statistics South Africa. The

36 most recent month for which data was available publicly was December 2020. We analysed

- 37 live births for a 100-month period from September 2012 to December 2020, taking
- 38 seasonality into account. Chi-squared tests were applied.

#### 39 **Results**

40 Over this 100-month period, there were 8,151,364 live births. The lowest recorded monthly

sex ratio at birth of 0.499 was in June 2020, 3 months after March 2020. This June was the

42 only month during this period where the sex ratio inverted i.e., fewer male live births

occurred. The predicted June 2020 ratio was 0.504. The observed June 2020 decrease was
statistically significant p = 0.045.

### 45 **Conclusions**

46 The sex ratio at birth decreased and inverted in South Africa in June 2020, for the first time,

47 during the most recent 100-month period. This decline occurred 3 months after the March

48	2020 onset of COVID-19 in South Africa. As June 2020 is within the critical window when
49	population stressors are known to impact the sex ratio at birth, these findings suggest that the
50	onset of the COVID-19 pandemic engendered population stress with notable effects on
51	pregnancy and public health in South Africa. These findings have implications for future
52	pandemic preparedness and social policy.
53	
54	
55	
56	
57	
58	
59	
60	
61	
62	
63	
64	
65	
66	

## 67 Introduction

68 The sex ratio at birth (SRB) also known as the secondary sex ratio is defined as 69 [male/(male+female) live births] [1]. At population level it approximates 0.510 with male 70 live births slightly exceeding female live births. The SRB may act as a sentinel health 71 indicator underscoring adverse circumstances through its decrease, but also highlighting 72 improved circumstances with its increase [2, 3]. Following sudden unexpected stressful 73 events, the population SRB has been observed to decrease transiently usually some 3-5 74 months following events such as the death of a highly popular public figure [4], terrorist 75 attacks [5] and wide spread protesting/rioting [6]. Such stressful life events impact on 76 maternal neuroimmunoendocrine condition; male fetuses are more vulnerable to such 77 changes in condition [7]. Another potential window is 9 months after such events as was the 78 case in Japan when the SRB dipped 9 months after the Kobe earthquake [8]. However, these 79 windows of SRB decline are not a universal phenomenon due to varying contextual factors 80 [9, 10]. 81 It has been proposed that COVID-19 stress might result in SRB decline [11]. In March 2020, 82 South Africa reported its first known polymerase chain reaction (PCR) confirmed COVID-19 83 case [12]. During that same month the World Health Organization declared COVID-19 to be 84 a pandemic [13], and this was accompanied by a surge in local and global media attention on 85 COVID-19 [14]. In addition, during March 2020, South Africa declared a national state of 86 disaster and instituted nationwide lockdown measures which included school closures, and 87 restrictions on gatherings, domestic and international travel [15]. Furthermore, the first death 88 attributed to COVID-19, in South Africa also occurred [16]. In short, March 2020 was a momentous month in relation to COVID-19 in South Africa. 89

5

90	Our primary hypothesis was that stress engendered by the onset of the COVID-19 pandemic
91	might have caused a transient decrease in SRB in South Africa 3-5 months after March 2020.
92	The secondary hypothesis was that an SRB dip occurred 9 months later, in December 2020.
93	

## 94 Materials and Methods

#### 95 Data and statistical analysis

96 Monthly male and female recorded live births, from the national birth registration system,

97 were obtained from Statistics South Africa's publicly available annual reports [17]. For the

98 intercensal period 2011–2016, completeness of birth registration was estimated at 88.6%.

99 Data was extracted for a 100-month period from September 2012 to December 2020. The last

100 year the SRB, in South Africa, was known to have been influenced by an event was in 2011

101 [18]. December 2020 was the most recent month for which data was available. We conducted

102 post-hoc analysis considering 3-5 and 9 months after the April 2015 protests/riots [19], as the

103 SRB might have been affected consequent to stress induced by this event.

104 To take seasonality into account, similar months across the years were compared. Restriction

105 [20] was used to control for potential confounding factors. Chi-squared tests were used. This

106 methodology is an alternative to time series analysis that has previously been used with

similar South African data [21]. P < 0.05 was considered to be statistically significant. For

analysis, Stata version 17BE (College Station, TX) was used.

109

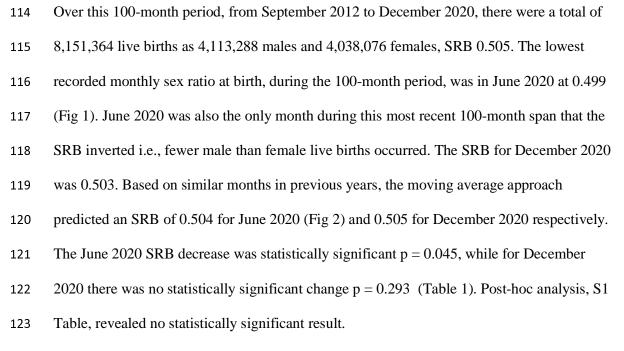
### 110 Ethical considerations

111 Due to the anonymized nature of the data, ethical approval was not required.

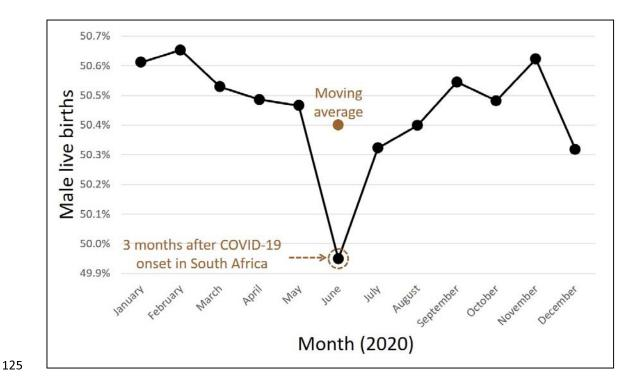
112

### 113 **Results**

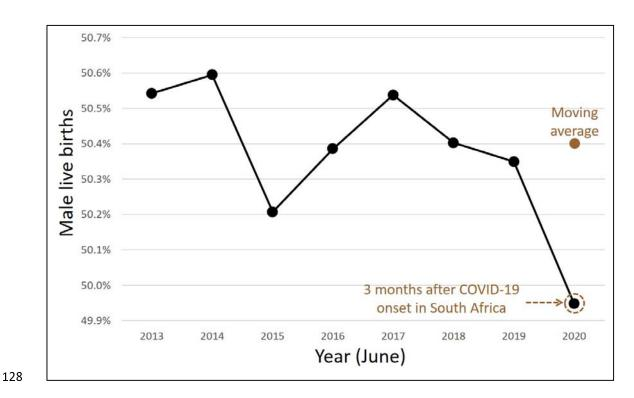
6

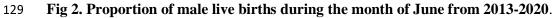






126 Fig 1. Monthly proportion of male live births in 2020.





130

#### 131 Table 1. Sex ratio at birth restricted from 2018-2020.

Period	Male live births	Female live births	Sex ratio at birth
June 2018 + 2019	81,078	79,870	0.504
June 2020	42,022	42,109	0.499
	Pearsons's Chi-squa	ared = 4.0292	
	P = 0.045	P = 0.045	
December 2018 +	81,237	79,495	0.505
2019			
December 2020	41,795	41,268	0.503
	Pearsons's Chi-squared = 1.1058		
	P = 0.293		

# 133 **Discussion**

134	In this study, we provide insight into how the SRB, in South Africa, was influenced by the
135	onset of the COVID-19 pandemic. Over the study period of 100 months, we observed the
136	lowest SRB of 0.499 in June 2020, 3 months after the first COVID-19 case, death and
137	lockdown occurred in March 2020. Notably, the SRB had inverted i.e. fewer male live births
138	occurred. This is the only month this happened during the 100-month period, from September
139	2012 through to December 2020. Our findings are inline with the hypothesis that COVID-19
140	stress would result in SRB decline [11], driven by the Trivers-Willard hypothesis which
141	posits that adverse environmental conditions can lower the ratio of males to females [22]. Our
142	findings are also consistent with studies that have reported a transient SRB decline 3-5
143	months following unexpected events which stressed populations acutely and severely [4-6].
144	Although an SRB decline has been reported 9 months after an acute unanticipated severe
145	stressor [8], we did not find evidence of this in South Africa, and the SRB, in December
146	2020, was not appreciably different in comparison to previous Decembers.
147	The timing of the SRB dip, 3 months following the onset of COVID-19 in South Africa
148	suggests a mechanism operating in ongoing pregnancies whereby, due to stress, there is an
149	elevated risk of fetal death among males [23] resulting in fewer live born males. Thus beyond
150	the direct adverse effects of the pandemic pathogen on pregnant women evidenced by a
151	higher maternal mortality rate among women admitted with SARS-CoV-2 infection [24],
152	anxiety and stress likely generated by news of the impending pandemic [14], in March 2020,
153	led to disproportionate male fetal loss in June 2020. Triangulation with antepartum deaths
154	from South Africa's perinatal mortality audit system, when the data becomes publicly
155	available, would be needed to directly confirm this excess male fetal loss [25]. Had a dip

9

been witnessed in December 2020, 9 months after the onset of COVID-19, this would havepointed to a conception mechanism.

158

159	It is plausible that the June 2020 SRB decline could have been attributed to an event
160	approximately 9 months earlier [8], in September 2019. Indeed there were protests/riots
161	during that September which garnered significant media attention [26]. However, several
162	factors are not consistent with this paradigm of the South African June 2020 SRB decrease
163	being primarily related to September 2019 events. First, there is the precedent of the Los
164	Angeles protests/riots [6] where the SRB perturbation occurred during the 3-5 month post-
165	event window. Second, similar protests/riots to the aforementioned ones have occurred before
166	in South Africa during the most recent 100-month period, in April 2015 [19], but with no
167	significant SRB decline either 3-5 or 9 months later (post-hoc analysis). Third, contrary to
168	COVID-19, which had broader nationwide ramifications, these protests [6, 19, 27] were
169	confined to certain locations with possibly more localised effects.
170	

171 Ecological fallacy, the limited ability to extrapolate findings to the individual level applies to 172 this study [28]. Nonetheless, the ecologic study technique is arguably best suited to 173 investigate how a population outcome is influenced by a population stressor [29]. In late 174 March 2020, due to the institution of nationwide lockdown measures, the Department of 175 Home Affairs (DHA) only offered limited civic services. Due to this, there was a decline in 176 the number of live births registered early (< 30 days). With the easing of restrictions, services 177 resumed in early May 2020. In 2020, there was an overall compensatory increase in the 178 number of live births registered late (> 30 days) [17]. The neonatal mortality rate, death 179 within the first 28 completed days of life, in South Africa approximates 12 deaths per 1,000

10

180	live births [30]. Nonethless, the total recorded live births for 2020 is inline with prior years.
181	Overall, this means when restrictive measures were lifted those who had missed registering a
182	live birth came forward. Thus the present analysis is unlikely to have been affected by closure
183	of the DHA offices necessitated by lockdown regulations.
184	The present analysis covers the first COVID-19 wave in South Africa. At the time of writing,
185	South Africa had experienced four waves [31]. It is possible that the SRB may have been
186	transiently perturbed in the following waves. This is an area for research when the recorded
187	live birth data for these periods becomes available.

188

## **189** Conclusions

190 The sex ratio at birth decreased and inverted in South Africa in June 2020, for the first time,

191 during the most recent 100-month period. This decline occurred 3 months after the March

192 2020 onset of COVID-19 in South Africa. As June 2020 is within the critical window when

193 population stressors are known to impact the sex ratio at birth, via elevated risk of fetal death

among males, these findings suggest that the onset of the COVID-19 pandemic engendered

195 population stress with notable effects on pregnancy and public health in South Africa. Our

196 findings can help inform future pandemic preparedness [32] and social policy [33]. Whether

197 other countries experienced a decline in the SRB, following the onset of COVID-19 is an area

198 for future research.

199

## 200 Acknowledgements

201 We acknowledge Statistics South Africa for the recorded live birth data.

1	1
Т	
_	-

202	
203	Funding
204	None
205	
206	Competing interests
207	None declared
208	
209	Author Contributions
210	Conceptualization: GM, MR, RM, DZ, VG, WM
211	Data curation: MR, GM
212	Formal analysis: GM, DZ
213	Writing – original draft: GM
214	Writing – review & editing: MR, RM, GM, DZ, VG, WM
215	
216	References
217	1. Grech V. Secular trends in newborn sex ratios. Early Hum Dev. 2014;90(11):755-60.
218	2. Davis DL, Gottlieb MB, Stampnitzky JR. Reduced ratio of male to female births in
219	several industrial countries: a sentinel health indicator? Jama. 1998;279(13):1018-23.
220	3. Grech V, Masukume G. The sex ratio at birth in South Africa may be a sentinel health

indicator. Early Hum Dev. 2016;103:225-7.

222	4.	Grech V. Historic Royal events and the male to female ratio at birth in the United
223	Kingo	lom. Eur J Obstet Gynecol Reprod Biol. 2015;191:57-61.
224	5.	Masukume G, O'Neill SM, Khashan AS, Kenny LC, Grech V. The Terrorist Attacks
225	and th	he Human Live Birth Sex Ratio: a Systematic Review and Meta-Analysis. Acta Medica
226	(Hrad	ec Kralove). 2017;60(2):59-65.
227	6.	Grech V. Terrorist attacks and the male-to-female ratio at birth: The Troubles in
228	North	ern Ireland, the Rodney King riots, and the Breivik and Sandy Hook shootings. Early
229	Hum	Dev. 2015;91(12):837-40.
230	7.	James WH, Grech V. A review of the established and suspected causes of variations
231	in hu	nan sex ratio at birth. Early Hum Dev. 2017;109:50-6.
232	8.	Fukuda M, Fukuda K, Shimizu T, Møller H. Decline in sex ratio at birth after Kobe
233	earthc	quake. Hum Reprod. 1998;13(8):2321-2.
234	9.	Bruckner TA, Lebreton É, Perrone N, Mortensen LH, Blondel B. Preterm birth and
235	select	ion in utero among males following the November 2015 Paris attacks. Int J Epidemiol.
236	2019;	48(5):1614-22.
237	10.	Grech V, Scherb H. No local birth sex ratio changes following the August 2019
238	shoot	ings in Montgomery county, Ohio and in El Paso county, Texas. Med Princ Pract. 2021.
239	11.	Abdoli A. The COVID-19 stress may influence on the sex ratio at birth. J Matern
240	Fetal	Neonatal Med. 2020:1-6.
241	12.	Jassat W, Mudara C, Ozougwu L, Tempia S, Blumberg L, Davies MA, et al.
242	Diffe	rence in mortality among individuals admitted to hospital with COVID-19 during the
243	first a	nd second waves in South Africa: a cohort study. Lancet Glob Health. 2021;9(9):e1216-
244	e25.	
245	13.	Cucinotta D, Vanelli M. WHO Declares COVID-19 a Pandemic. Acta Biomed.
246	2020;	91(1):157-60.

- 247 14. Ng R, Chow TYJ, Yang W. News media narratives of Covid-19 across 20 countries:
- Early global convergence and later regional divergence. PLoS One. 2021;16(9):e0256358.
- 249 15. Abdool Karim SS. The South African Response to the Pandemic. N Engl J Med.
- 250 2020;382(24):e95.
- 251 16. Pillay-van Wyk V, Bradshaw D, Groenewald P, Seocharan I, Manda S, Roomaney
- 252 RA, et al. COVID deaths in South Africa: 99 days since South Africa's first death. S Afr Med
- 253 J. 2020;110(11):1093-9.
- 254 17. Statistics South Africa. Recorded live births 2020. Pretoria 2021.
- 255 18. Masukume G, Grech V. The sex ratio at birth in South Africa increased 9months after
- the 2010 FIFA World Cup. Early Hum Dev. 2015;91(12):807-9.
- 257 19. Desai A. Migrants and violence in South Africa: The April 2015 xenophobic attacks
- in Durban. The Oriental Anthropologist. 2015;15(2):247-59.
- 259 20. Howards PP. An overview of confounding. Part 1: the concept and how to address it.
- 260 Acta Obstet Gynecol Scand. 2018;97(4):394-9.
- 261 21. Masukume G, Grech V, Scherb H. Reply: Analysis of the sex ratio at birth in South
- Africa increased 9months after the 2010 FIFA World Cup. Early Hum Dev. 2016;97:11-3.
- 263 22. Trivers RL, Willard DE. Natural selection of parental ability to vary the sex ratio of
- 264 offspring. Science. 1973;179(4068):90-2.
- 265 23. Catalano R, Bruckner T, Anderson E, Gould JB. Fetal death sex ratios: a test of the
- economic stress hypothesis. Int J Epidemiol. 2005;34(4):944-8.
- 267 24. Budhram S, Vannevel V, Botha T, Chauke L, Bhoora S, Balie GM, et al. Maternal
- characteristics and pregnancy outcomes of hospitalized pregnant women with SARS-CoV-2
- 269 infection in South Africa: An International Network of Obstetric Survey Systems-based
- cohort study. Int J Gynaecol Obstet. 2021.

- 271 25. Lavin T, Allanson ER, Nedkoff L, Preen DB, Pattinson RC. Applying the
- 272 international classification of diseases to perinatal mortality data, South Africa. Bull World
- 273 Health Organ. 2018;96(12):806-16.
- 274 26. Tarisayi KS, Manik S. An unabating challenge: Media portrayal of xenophobia in
- 275 South Africa. Cogent Arts & Humanities. 2020;7(1):1859074.
- 276 27. Mavunga G. # FeesMustFall protests in South Africa: A critical realist analysis of
- selected newspaper articles. Journal of Student Affairs in Africa. 2019;7(1):81-99.
- 278 28. Hart J. On ecological studies: a short communication. Dose Response. 2011;9(4):497-
- 279 501.
- 280 29. Pearce N. Epidemiology in a changing world: variation, causation and ubiquitous risk
- 281 factors. Int J Epidemiol. 2011;40(2):503-12.
- 282 30. Damian DJ, Njau B, Lisasi E, Msuya SE, Boulle A. Trends in maternal and neonatal
- 283 mortality in South Africa: a systematic review. Syst Rev. 2019;8(1):76.
- 31. Mahase E. Omicron: South Africa says fourth wave peak has passed as it lifts curfew.
  Bmj. 2022;376:o7.
- 286 32. Marston HD, Paules CI, Fauci AS. The Critical Role of Biomedical Research in
- 287 Pandemic Preparedness. Jama. 2017;318(18):1757-8.
- 288 33. Cook S, Ulriksen MS. Social policy responses to COVID-19: New issues, old
- solutions? Global Social Policy. 2021;21(3):381-95.
- 290
- 291
- 292 293
- \_\_\_\_
- 294
- 295

15

#### 296 S1 Table. Sex ratio at birth restricted from 2013-2016.

Period	Male live births	Female live births	Sex ratio at birth
August 2013 + 2014	87,302	85,901	0.504
August 2015	40,335	39,777	0.503
	Pearsons's Chi-squa	red = 0.0691	
	P = 0.793		
January 2014 + 2015	90,339	88,510	0.505
January 2016	39,756	38,441	0.508
	Pearsons's Chi-squared = 2.3632		
	P = 0.124		