| 1 | Publish or perish: reporting characteristics of peer-reviewed publications, pre- |
|----|--|
| 2 | prints and registered studies on the COVID-19 pandemic |
| 3 | |
| 4 | Gianola S ¹ , Jesus TS ² , Bargeri S ³ , Castellini G ^{1*} |
| 5 | |
| 6 | |
| 7 | ¹ IRCCS Istituto Ortopedico Galeazzi, Unit of Clinical Epidemiology, Milan, Italy |
| 8 | |
| 9 | ² Global Health and Tropical Medicine (GHTM), WHO Collaborating Centre for Health Workforce |
| 10 | Policy and Planning, Institute of Hygiene and Tropical Medicine - NOVA University of Lisbon. Rua da |
| 11 | Junqueira 100, Lisbon 1349-008, Portugal. |
| 12 | |
| 13 | ³ Vita-Salute San Raffaele University, Milan, Italy |
| 14 | |
| 15 | |
| 16 | *greta.castellini@grupposandonato.it |
| 17 | |
| 18 | Abbreviation: COVID-19, Coronavirus disease 19; SARS-COV-2, Severe Acute Respiratory Syndrome |
| 19 | coronavirus 2; PROSPERO, international prospective register of systematic reviews; MESH, Medical |
| 20 | Subject Headings; SRs, systematic reviews; RCTs, randomized controlled trials |
| 21 | |

22 Abstract

23 Background

The COVID-19 pandemic has resulted in a mass of academic papers being published in a very brief span of time. Our aim was to compare the amount and reporting characteristics of COVID-19 related peer-reviewed and pre-prints publications. We also investigated the amount of ongoing trials and systematic reviews.

28 Methods and findings

A cross-sectional study of publications covering the COVID-19 pandemic time frame, up to May 20, 2020 was conducted. PubMed with appropriate combinations of Medical Subject Headings and COVID-19 section of MedRxiv and BioRxiv archives were searched. We examined Clinicaltrial.gov, Chinese Clinical Trial Registry, EU Register and 15 other trial registers as well as the international prospective register of systematic reviews (PROSPERO). Characteristics of each publication source were extracted. Regression analyses and Z tests were used to analyze publication trends over the weeks and compare their relative proportions.

We found 3635 peer-reviewed publications and 3805 pre-prints, of which 8.6% (n=329) were published in indexed journals. Peer-reviewed and pre-print publications amount both increased significantly over time (p<0.001). Case reports (peer-reviewed: 6% vs pre-prints: 0.9%, p<0.001) and letters (17.4% vs 0.5%, p<0.001) accounted for a greater share of the peer-reviewed compared to preprint publications. In turn, randomized controlled trials (0.22% vs 0.63% p<0.001) and systematic reviews (0.08% vs 5%) accounted for a significantly greater share of the pre-print publications. Clinicaltrials.gov, Chinese Clinical Trial Registry and EU register included 57.9%, 49.5% and 98.9%

43 trials mostly still "recruiting". PROSPERO amounted to 962 systematic review protocols.

44 Conclusion

Pre-prints were slightly more prevalent than peer-reviewed publications, yet both are growing. To fill the void given by the absence of published primary studies, immediate opinions (i.e., letters) has virulently been published in PubMed. However, preprints has been promoted as rapid responses to give direct and promptly access at scientific findings in this pandemic.

49

50 Keywords: Pandemics; Coronavirus, COVID–19, SARS-CoV-2, Coronavirus Infections,

51 Transmission, Disease outbreaks, Prevention & control, Systematic Review, Randomized Controlled

52 Trial, Publications, Preprint.

53 Introduction

A novel human coronavirus named by the World Health Organization as Severe Acute Respiratory 54 Syndrome coronavirus 2 (SARS-COV-2) has been causing a pandemic of flu-like disease from the end 55 56 of 2019 (1). The global health emergency asked for urgent research priorities needed to inform the 57 public health response to the worldwide spread of 2019-nCoV infections (2). However, the enormity of the scientific efforts and the speed at which the knowledge on this topic has been generated pose 58 59 significant difficulties for everyone to stay abreast of these developments (3). SARS-COV-2 has 60 sparked a parallel viral spread: science is being conducted, posted, and shared at an unprecedented rate. A bibliometric and scientometric analysis of publications can quantitatively examine the research 61 62 progress of any topic and offer a comprehensive assessment of scientific research trends, which is 63 widely used for mapping knowledge in different scientific disciplines (4, 5). In an effort to address 64 challenges in Coronavirus Diseases 2019 (COVID-19) era and to better organize the emerging and 65 rapidly scientific developments, scoping reviews with a bibliometric and scientometric analyses have 66 been conducted (3, 6, 7) showing and visualizing the networks of contributing authors, institutions, and 67 countries. However, none of these reviews have focused on epidemiology and reporting characteristics 68 (8, 9) of this global burden assessing the evolution of research over the pandemic time (10-12). In the 69 COVID-19 burden, the scientific effort has been spread in different sources: registers of primary 70 studies (i.e, trials) and systematic reviews, preprints and peer-reviewed publications.

71 A clinical trials registry is a platform which catalogs registered clinical trials. Clinical trials can play an 72 important role in the COVID-19 to translate evidence of experimental and observational researches into 73 clinical practice (13, 14). Whereas, a systematic review protocol registry is an international database 74 which prospectively lists systematic reviews in health and social care. Systematic reviews should be 75 registered at inception (i.e. at the protocol stage) to help avoid outcome reporting biases, publication 76 bias, unplanned duplication and waste of resource, especially true in a period of global health emergency (15, 16). Preprints are "preliminary reports of work that have not been certified by peer 77 review, at least yet. Hence, they should not be relied on to guide clinical practice or health-related 78

79 behavior and should not be reported in news media as established information" (17). Preprint servers 80 are open access online repositories housing preprint research articles that on one hand enable authors to 81 make their research immediately and freely available to receive commentary and peer review prior to journal submission accelerating the dissemination of scientific findings (18). Preprints posted during 82 83 the Ebola and Zika outbreaks included novel analyses and new data, and most of those that were 84 matched to peer-reviewed publications were available more than 100 days before publication (18). On 85 the other hand, many pre-prints never become certified by peer review: indeed, less than 5% of Ebola 86 and Zika journal articles were posted as preprints prior to publication in journals (18). Therefore, 87 information in preprints lack the scrutiny and validity of an external, scientific review (19). In the 88 pandemic era, an analysis of preprints and ongoing researches (i.e., trials and reviews) can be important 89 since timeliness is key, even though peer reviews are expedited for new relevant research.

90

91 Aims

In the context above, we aim to provide a snapshot of the amount of scientific development on COVID19 worldwide, which may inform the current status of global research and provide insights on the needs
for future research in terms of its amount, design, publication venues, and reporting characteristics.
More specifically, we aim to do so by:

1) Comparing the amount of COVID-19 related research in peer-reviewed publications or pre-prints
(not peer-reviewed), including as stratified by key reported characteristics: species (ie. humans,
animals), study design (such as systematic reviews (SRs), randomized controlled trials (RCTs)) and
research area (such as drug treatment).

100 2) Inspect the amount and key reported characteristics of COVID-19 ongoing research in the registers101 of clinical trials and systematic reviews (e.g., research Area).

103 Methods

- Design: Cross-sectional study of publications and its key study and reporting characteristics COVID-19
 related publications until May 20 2020.
- 106

107 Data sources

We searched for COVID-19 peer-reviewed publications in PubMed database through its indexation 108 109 system. PubMed is a comprehensive research database comprised of more than 30 million citations, as of May 2020, for biomedical literature from MEDLINE, life science journals, and online books (20). In 110 111 the health field, there is evidence that adding databases other than PubMed only had modest impact on 112 SR results (21). In PubMed, Medical Subject Headings (MeSH) are organized in a hierarchical tree and 113 assigned to each paper by subject-specialist indexers. For COVID-19, we used the Supplementary 114 Concept Records (SCRs). MEDLINE indexers regularly come across substances in the literature that 115 are not currently MeSH headings. When this happens, the National Library of Medicine staff adds 116 these substances to the MeSH vocabulary as Supplementary Concept Records (SCRs). While MeSH 117 headings are updated annually, new SCRs are added weekly. Therefore, COVID-19 articles are systemically indexed by research topic regardless of the specific words used by the authors. We 118 119 conducted target searches in PubMed that included the use appropriated combinations of MeSH terms and SCRs (i.e. search filters) related to COVID-19 and related terms (e.g. SARS-COV-2, coronavirus 120 121 disease), filtered for specie, research designs, and research area (See S1 Appendix. PubMed 122 database).

We searched the two popular sources for COVID-19 related preprints, MedRxiv and BioRxiv databases, proxy indicators of scientific not peer-reviewed literature. Papers are examined by in-house staff who check for issues such as plagiarism and incompleteness (22) (see S1 Appendix. Preprints MedRxiv and BioRxiv database).

We then investigated all primary registries that meet the requirements of the International Committee of Medical Journal Editors (ICMJE) according to the WHO Registry Network. Primary registries in the WHO Registry Network meet specific criteria for content, quality and validity, accessibility, unique identification, technical capacity and administration (23). Additionally, we searched for International prospective register of systematic reviews focusing on PROSPERO database (see S1 Appendix. Primary register; S1 Appendix. PROSPERO register).

133 The whole searches in all sources were run in May 20, 2020 without restrictions on languages.

134

135 Data extraction

Data records obtained from PubMed, MedRxiv and BioRxiv, Trials registers and PROSPERO database were imported to Excel for further grouping and analyses. Then the whole data extraction was performed by one author and checked by the second author. Any uncertainties were discussed among the data extractors.

140 For the peer-reviewed publications and pre-prints, we extracted the bibliometric data and then analyzed 141 and summarized the subsets focusing on the following study or reporting characteristics: specie (i.e., 142 humans, animals), publication type (i.e., SRs, RCTs, Epidemiologic Studies, Letter), the distribution by 143 research area such as vaccine, treatment drug treatment, rehabilitation, diagnostic testing, measures for 144 infection prevention and control (i.e., social distance, masking), biology, according to the indexation 145 facilities and the respective search tags or filters. Since in the pre-prints no such filters/tags exists, we 146 manually extracted and coded the above topics. The study designs such as laboratory experiments (e.g., 147 genomics), prognostic models were included in the epidemiology studies.

For the primary registers (e.g., trials), the following characteristics were filtered/tagged and extracted: country, study type, phase, recruiting status. For data of PROSPERO database species and research area/tag have been extracted.

152

153 Data analysis

Initially, descriptive statistics were used for the analysis. Over the volume of publications for each data 154 155 element (e.g. publication type), percentages and frequencies were computed and displayed in tabular 156 formats, paired between peer-reviewed and pre-print sources. After that, the amount of publications 157 over time (weekly) was plotted into a run chart. Then, simple linear regressions methods with the 158 ANOVA were used to analyze the growth of the number of COVID-19 publications over the weeks. 159 Finally, two-sample Z-tests, two tails, analyzed whether the proportion of each characteristics of peer-160 reviewed source (i.e., PubMed) significantly differed from those of pre-print sources. P values < 0.05161 were considered significant. The data were stored and analyzed using STATA 16 software.

162

163 **Results**

164 We respond to each of our two specific study objectives in the respective subsections below.

165 1) Amount and Characteristics of COVID-19 research peer vs not peer-reviewed (pre-print) publications

| 174 | prints publications over weeks. The difference of the increase rate among relative frequencies between |
|-----|--|
| 175 | the two groups was found not statistically significant over weeks ($p=0.2388$, $r^2=0.0856$). |
| 176 | |
| 177 | [Fig.1] |
| 178 | Figure 1. Linear regression over time for peer-reviewed and pre-print publications. |
| 179 | [Fig.2] |
| 180 | Figure 2. Absolute frequencies of peer-reviewed and pre-print publications over weeks. |
| 181 | [Fig.3] |
| 182 | Figure 3. Relative distribution of peer-reviewed and pre-print publications per week. |
| 183 | [Fig.4] |
| 184 | Figure 4. Linear regression of ratios between relative frequencies (peer-reviewed/pre-print |
| 185 | publications) over weeks. |
| 186 | |
| 187 | Table 1 shows the reporting characteristics for both peer-reviewed and pre-prints COVID-19 related |
| 188 | publications. In both peer-reviewed publications and pre-prints, "human" subjects were predominant as |
| 189 | well as the most addressed research areas were prevention and control (26.1%, 950/3635 peer-reviewed |
| 190 | vs 42.4%, 1615/3805 pre-prints; p<0.001) and diagnosis (21.5%, 781/3635 peer-reviewed vs 25.3%, |
| 191 | 962/3805 pre-prints; <i>p</i> <0.001). |
| 192 | Regarding the relative prevalence of study types, statistically significant differences were found among |
| 193 | peer-reviewed and pre-print publications. For instance, RCT designs were significantly more common |
| 194 | among pre-prints than among the peer-reviewed research (peer-reviewed: 0.2%; 8/3635 vs pre-prints: |
| 195 | 0.6%, 24/3805; P<0.001). Similarly, SRs were significantly more common among preprints (peer- |

196 reviewed: 0.8%, 29/3635 vs pre-prints: 5.0%, 193/3805; P<0.001). Observational studies were also 197 significantly more common in pre-print research than peer-reviewed publications (peer-reviewed: 198 0.6%, 21/3635 vs pre-prints: 24.7%, 940/3805; P<0.001). For case reports and letters, the picture was 199 reverse: these were significantly more common in peer-reviewed publications with a substantial 200 amount of letters to the editor (case reports, peer-reviewed: 6.0%, 219/3635 vs pre-prints: 0.9%, 201 35/3805; P<0.001; letters, peer-reviewed: 17.4%, 632/3635 vs pre-prints: 0.5%, 19/3805; P<0.001). 202 Overall, in both peer-reviewed publications and pre-prints the most addressed research areas were 203 prevention and control (26.1%, 950/3635 vs 42.4%, 1615/3805; P<0.001) and diagnosis (21.5%, 204 781/3635 vs 25.3%, 962/3805).

Among pre-print publications, the 8.6% (329/3805) have been converted into peer-reviewed journals, up to the covered dates, among which the two study designs most published were the observational study (87.8%, n=289/329) and the RCT (5.6%, n=18/329) while the research areas of most interest

were prevention and control (40.7%, n=134/329) and diagnosis (31.6%, n=104/329).

| 210 | Table 1. Characteristics of COVID-19 peer-reviewed (PubMed) vs not peer-reviewed (Preprints) |
|-----|--|
| 211 | publications. |

| Characteristics | | PubMed (n=3635) n, % | Preprint (n=3805) n, % | Z value | % Difference | P value |
|----------------------|--|----------------------------|------------------------------|------------|-----------------|----------|
| Specie | Humans | 3507 (96.5) | 3634 (95.5) | 2.14 | 1.0 | 0.033 |
| - | Animals | 128 (3.5) | 93 (2.4) | 2.74 | 1.1 | 0.006 |
| Publication type | Systematic Review and/or Meta-analysis | 29 (0.8) | 193 (5.0) | -10.83 | -4.2 | < 0.0001 |
| | RCT | 8 (0.2) | 24 (0.6) | -2.71 | -0.4 | 0.007 |
| | Phase I | 1 | 0 | 1.02 | 1.0 | 0.306 |
| | Phase II | 3 | 3 | 0.06 | 0.0 | 0.955 |
| | Phase III | 0 | 2 | -1.38 | -2.0 | 0.167 |
| | Phase IV | 0 | 3 | -1.69 | -3.0 | 0.090 |
| | Protocols | 0 | 4 | -1.96 | -4.0 | 0.051 |
| | Epidemiologic Studies | 222 (6.1) | 3522 (92.6) | -74.55 | -86.5 | < 0.0001 |
| | Observational studies | 21 (0.6) | 940 (24.7) | -31.02 | -24.1 | < 0.0001 |
| | Case report | 219 (6.0) | 35 (0.9) | 12.12 | 5.1 | < 0.0001 |
| | Letter | 632 (17.4) | 19 (0.5) | 25.77 | 16.9 | < 0.0001 |
| Research Area/Tag | Vaccine | 101 (2.8) | 114 (2.9) | -0.56 | -0.1 | 0.576 |
| 8 | Drug therapy | 57 (1.6) | 325 (8.5) | -13.62 | -6.9 | < 0.0001 |
| | Diagnosis | 781 (21.5) | 962 (25.3) | -3.87 | -3.8 | < 0.0001 |
| | Prevention and control (e.g., Masks, social distancing) | 950 (26.1) | 1615 (42.4) | -14.80 | -16.3 | < 0.0001 |
| | Rehabilitation (e.g., Pulmonary rehabilitation) | 23 (0.6) | 5 (0.1) | 3.53 | 0.5 | < 0.0001 |
| | Prognosis | 123 (3.4) | 844 (22.2) | -24.10 | -18.8 | < 0.0001 |
| | Biology/Genetic | 43 (1.1) | 866 (22.8) | -28.41 | -21.7 | < 0.0001 |

212

Note: the sum of the characteristics does not respect the total number of publications since anoverlapping among the specifications or other options can occur.

215

216 2) Characteristics of COVID-19 ongoing research in the registers (trials and systematic
 217 reviews)

| 218 | Table 2 shows that, in the Clinicaltrials.gov, 1621 of the 339863 records were focused on COVID-19 |
|-----|--|
| 219 | disease (0.5%). In turn, 652 of the 32553 records included in the Chinese Clinical Trial Registry |
| 220 | (ChiCTR), were focused on COVID-19 disease (2%). No other register had over 200 records of |
| 221 | COVID-19 research. |
| | |
| 222 | Table 3 reported characteristics of the two primary registries with most volume of research COVID-19 |
| 223 | related. The most investigated study type were the interventional studies in Clinicaltrials.gov as well as |
| 224 | in ChiCTR (respectively, 60% and 50%), with the phase 3 most reported in Clinicaltrials.gov (15%). |
| 225 | Regarding recruiting status, the most prevalent was "ongoing" across all registers (min-max: 47%- |

- 226 99%).
- Table 4 provided reporting characteristics of PROSPERO database about the registered COVID-19
 related systematic reviews. Almost all are focused on humans (99.7%) with the two most research areas
 addressed to the treatments (19.1%) and health impacts (16.6%).

232 Table 2. Primary Registries.

| | Publica | tions |
|---|--|------------------------|
| | N° of Covid- 19 related records (n,%) | N° total of records |
| Clinicaltrials.gov (USA) | 1561(0.5) | 339863 |
| Chinese Clinical Trial Registry (ChiCTR) | 648 (2.0) | 32553 |
| EU Clinical Trials Register (EU-CTR) | 196 (0.5) | 37185 |
| Iranian Registry of Clinical Trials (IRCT) | 195 (0.8) | 24573 |
| Clinical Trials Registry - India (CTRI) | 99 (7.0) | 1475 |
| German Clinical Trials Register (DRKS) | 67 (1.7) | 3959 |
| Japan Primary Registries Network (JPRN) | 64 (0.2) | 28794 |
| Australian New Zealand Clinical Trials Registry (ANZCTR) | 52 (0.2) | 27187 |
| The Netherlands National Trial Register (NTR) | 52 (0.6) | 8613 |
| ISRCTN | 35 (0.4) | 11381 |
| Brazilian Clinical Trials Registry (ReBec) | 10 (0.2) | 4085 |
| Pan African Clinical Trial Registry (PACTR) | 6 (0.5) | 1162 |
| Clinical Research Information Service (CRiS), Republic of Korea | 2 (0.4) | 505 |
| Lebanese Clinical Trials Registry (LBCTR) | 2 (3.0) | 71 |
| Peruvian Clinical Trial Registry (REPEC) | 0 (0.0) | 1849 |
| Sri Lanka Clinical Trials Registry (SLCTR) | 1 (0.3) | 349 |
| Thai Clinical Trials Registry (TCTR) | 9 (3.0) | 336 |
| Cuban Public Registry of Clinical Trials(RPCEC) | 19 (NA) | NA |

235 Table 3. Characteristics of Primary Registries with most volume of research COVID-19 related.

- 236 (Absolute frequencies). Na*: records not available due to not possible search
- 237

| Characteristics | | Clinicaltrials.gov (n total=1621) n, % | Chinese Clinical Trial Registry (ChiCTR) (n total=652) n, % | EU register (n total=196) n, % | |
|-----------------|-----------------------------------|--|--|---------------------------------------|--|
| Country | Africa | 56 (3.5) | - | - | |
| | Central America | 3 (0.2) | - | - | |
| | East Asia | 120 (7.4) | - | - | |
| | Japan | 4 (0.2) | - | - | |
| | Europe | 628 (38.7) | - | 196 (100.0) | |
| | Middle east | 83 (5.1) | - | - | |
| | North America | 380 (23.4) | - | - | |
| | Canada | 44 (2.7) | - | - | |
| | United States | 326 (20.1) | - | - | |
| | Mexico | 18 (1.1) | - | - | |
| | North Asia | 13 (0.8) | - | _ | |
| | Pacifica | 10 (0.6) | - | - | |
| | South America | 48 (2.9) | - | _ | |
| | South Asia | 20 (1.2) | - | - | |
| | East Asia | 18 (1.1) | 652 (100.0) | _ | |
| Study Type | Interventional | 940 (57.9) | 323 (49.5) | - | |
| | Observational | 663 (40.9) | 260 (39.9) | - | |
| | Other (i.e.Patient Registries) | 125 (7.7) | 69 (10.6) | - | |
| Phase | Early Phase 1 | 19 (1.2) | 218* (33.4) | - | |
| | Phase 1 | 91 (5.6) | 13 (2.0) | 6 (3.1) | |
| | Phase 2 | 375 (23.1) | 8** (1.2) | 99 (50.5) | |
| | Phase 3 | 241 (14.9) | 3***(0.5) | 75 (38.3) | |
| | Phase 4 | 55 (3.4) | 67 (10.3) | 33 (16.8) | |
| | Not applicable | 282 (17.4) | 212 (32.5) | - | |
| Recruiting | Recruiting | 795 (49.0) | 308 (47.2) | 194 (98.9) | |
| status | Complete | 76 (4.7) | 53 (8.1) | 0 | |
| | Suspended/temporarily halted | 7 (0.4) | 16 (2.5) | 0 | |
| | Other (e.g., withdrawn) | 8 (0.5) | 275 (42.2) | 1 (0.5) | |

- 238 Legend: Data were collected as reported from Primary registers.
- 239
- 240 * phase 0 for ChiCTR
- 241 **3 trials were I-II phase
- 242 ***1 trial was II-III phase
- 243
- 244

| Characteristics | | N° Prospero registration (n=962) | | |
|-----------------|--------------------------------|-------------------------------------|------|--|
| | | Ν | % | |
| Species | Humans | 959 | 99.0 | |
| | Animals | 3 | 0.3 | |
| Research | Chinese Medicine | 70 | 7.0 | |
| Area/Tag as | Diagnosis | 52 | 5.0 | |
| reported in | Epidemiological | 155 | 16.0 | |
| PROSPERO | Genetics | 7 | 0.7 | |
| | Health impacts | 160 | 17.0 | |
| | Mental Health | 76 | 8.0 | |
| | Other | 31 | 3.0 | |
| | Personnel Protective Equipment | 17 | 2.0 | |
| | Prognosis | 50 | 5.0 | |
| | Public Health | 10 | 1.0 | |
| | Transmission | 26 | 3.0 | |
| | Treatments | 184 | 19.0 | |
| | Vaccines | 3 | 0.3 | |

245 Table 4. Characteristics of COVID-19 protocol of systematic reviews.

247 **Discussion**

248 The spread of COVID-19 has rapidly been matched by an impressive rise in related publications in 249 both peer-reviewed journals and pre-print servers (respectively, 3805 and 3635 records in about five 250 months, with both a significant statistically increase [p < 0.001]). However, it is critical for clinicians, 251 researchers and other stakeholders (e.g., government officers) to be able to identify, in a timely manner, 252 accurate, reliable and trustworthy research. The snapshot we obtained reveals the publication and study 253 register data on the first scientific endeavors to pandemic. To fill the void given by the absence of the 254 published primary studies, immediate opinions (i.e., letters, editorials and comments) has virulently 255 been published in the peer-reviewed literature, whereas empirical studies, including epidemiologic 256 aiming to discover the foundations for biologic, prognostic and prevention and controls research areas,

have been more commonly seen among pre-prints, up to May 20, 2020.

258 Our findings reflect a staged maturity of the research development. Even though the number of 259 recorded publications was found high and increasingly sharply in just a few months (not counting the 260 last few weeks likely due to indexation delays), we also found few higher-hierarchy evidence publications like systematic reviews/meta-analysis (n=29) and randomized controlled trials (n=8) in 261 262 peer-reviewed journals. Others have found, similarly, a limited number of high-quality study designs 263 on the COVID-19 disease (14, 24, 25). There has been insufficient time to design, approve, execute, 264 and report such type of study designs; hence, it is probable that the percentage of these can rise over the upcoming months. For instance, the numbers of trials protocols that were found registered as 265 "ongoing" in clinicaltrials.gov as well as in ChiCTR (respectively, n=795 and n=308) provide and 266 indicator of that upward trend. From both registers, we retrieved a total of 2273 trials: the growth of 267 268 this amount is remarkable since it has been reported on February 22, 2020, a total of 171 COVID-19-269 related interventional trials (138 from ChiCTR and 33 from ClinicalTrials.gov (26) and on March 24, 270 2020, a total of 614 COVID-19-related interventional trials (471 from ChiCTR and 143 from 271 ClinicalTrials.gov) (27). This amount is justified by the breakthrough news from pandemic countries 272 (such as China) which drew significant attention to drug interventions (such as azithromycin,

273 hydroxychloroquine and antiviral drug)(28).

Besides, an important amount of systematic review protocols has been also registered in PROSPERO (n=962), and mainly focused on research treatments. However, these reviews can be limited by the low amount of clinical trials, or the lower quality of them (14). Indeed, secondary literature can be supported by indirect evidence represented by primary studies involving different patients from those of interest (i.e., COVID-19) as suggested by the Grading of Recommendations Assessment, Development and Evaluation (GRADE) approach (29).

280 The clinical development process to find answers, treatments and vaccines for pandemics is stronger if 281 based on the highest levels of evidence such as systematic reviews and randomized controlled trials. 282 Companies and universities have been doing their best to accelerate experimental drugs and vaccines 283 for COVID-19 through their pipeline (30). The World Health Organization (WHO)'s Blueprint list 284 recognized coronaviruses as disease of priority importance: given the public health emergencies of 285 international concern and the absence of efficacious drugs and vaccines, coronaviruses disease are 286 considered to need accelerated research and development (31). For the duration of the Coronavirus 287 disease (COVID-19) outbreak several journals supported the immediate available publications through 288 preprints posted online (32-34). However, until the pre-print is not published in a notable peer-289 reviewed journal it might get stuck in the limbo of credibility. We found only the 8% of pre-prints been 290 published as peer-reviewed publications: does the explanation for such low percentage rely on too little 291 time for convertion into a published version and a consequent delay of publication? Or is it merely a 292 waste of research? On one hand, the time it takes for a completed manuscript to be published 293 traditionally can be lengthy, up to 166 days for a preprint to be posted as DOI of a journal article (35). 294 Article publication delay, often due to constraints associated with the peer review process, can prevent 295 the timely dissemination of information in a global health emergency as COVID-19 pandemic (35). On 296 the other hand, studies that remain unpublished, research's "dark side of the moon", could represent a 297 waste of efforts and money annually invested in health and medical research globally (36, 37). It also 298 happens that important results in some areas (such as mathematics) have been published only on

299 preprint servers as ArXiv (38, 39). The potential harm from posting erroneous provisional research is one reason why the medical community was so cautious about preprints in the first place (40). 300 301 However, to date, it is interesting to observe that pre-prints are actually gaining more attention and 302 citations than the corresponding peer-reviewed article (41). For the COVID-19 related articles, it is still 303 soon to analyze citation trends; yet, the publication trends here reviewed (i.e. up to May 20, 2020) showed a higher amount of preprints than peer-reviewed publications and higher percentage of 304 305 empirical research among preprints. This contrasts with the findings from Lv et al up to February 6, 306 2020, such as those that articles in peer-reviewed journals accounted for 77.1% of the study 307 publications, pre-prints 14.1%, while 8% of the articles were merely posted online (42). Explanations 308 for these discrepancies can rely on the substantial amount of recent empirical studies that have been 309 more rapidly available in preprint serves and not in peer-reviewed forms, at least yet. A better fruition 310 of the trusted science can be enhanced by the better utilization of preprints. Preprints aim to give a 311 new, faster, and iterative alternative or complement to the current journal publication and peer review 312 system, proposing catalyze biomedical discovery, support career advancement, and improve scientific 313 communication (35). If all publishers endorsed preprint posting for research, this would become an 314 intrinsic preliminary step prior to the publication giving a clear signal to all scientists that preprints are 315 integral part to scientific communication (18). Tracking the pre-print into the publication process can 316 allow to control the reliability of research and distinct it from the final peer-reviewed publication. Also, 317 it might give benefit for both individual authors and the scientific community. The former can 318 immediately share their research and getting attention early, the latter can have direct access to the 319 most updated research, give feedback to improve manuscripts, arise discussion leading to new ideas, 320 follow-up studies, or collaborations with other research groups (43). This might be viewed as a 321 reinforcement and an essential step toward a more open and transparent peer review process which is 322 the cornerstone of our scientific activities and the full-proof system that ensures only quality research 323 papers released into the scientific community (19). Commentaries, letters to editors and other forms of 324 non-research publications were found essentially in peer-reviewed publication venues. These

publication types seem less prone for a preprint form, or on the contrary benefit highly from certification by external peer-review in terms of not being essentially biased or personal perspectives. In turn, on empirical research, informed readers can more objectively appraise the research methods, the data presented, the validity of its conclusions, or limitations that are applicable, either in preprint or peer-reviewed versions. To answer the pandemic needs, the best challenge in this emergency would be increase the amount of completed and published research and translate it into practice.

331

332 Limitations of the study

333 This study only covers journals and publications indexed in PubMed: a comprehensive but not 334 exhaustive health research database. For pre-prints we used the COVID-19 section of these servers to 335 investigate the preprint versions at the time of our data extraction. Our data collection period was a tightly defined window (December 2019-May 2020). However, since no filter nor topics are present for 336 selecting pre-prints categories and the average time taken to display search results is not always 337 338 optimal in the servers (44), a preferred hand screening was made. This partly threatens the validity of 339 the comparisons of study types between peer-reviewed and preprint publications An illustrative 340 example may be that of the epidemiologic studies: in pre-prints, we recorded different study designs as 341 mentioned in the Methods section (such as Case-Control Studies, Cross-Sectional Studies but also 342 extending to biologic and mathematical models), whereas in PubMed we involved the regular MeSH 343 term that includes a clustered study designs (such as Case-Control Studies, Cross-Sectional Studies). 344 Besides, epidemiological studies are indexed in PubMed not as a "publication type" like RCTs; this can affect the reliability, accuracy, and speed of the indexation of epidemiological studies in PubMed, e.g. 345 346 compared to pre-print servers. This may help explain why many studies in detected PubMed had no 347 classification for study type yet (i.e. the sum of the articles indexed for study types was clearly below 348 the total number of papers identified). Yet, clear-cut publication types like RCTs or letters to editors may have had a faster a more reliable indexation. It could be reasonable to infer that many of the 349 studies without indexation for a publication or study type could be other than RCT or 350

commentaries/letters (e.g. epidemiologic, secondary data analysis, etc). Although indexation of
COVID-19 research has been prioritized, delays may apply and these may have been visible in the data
we obtained for the weeks of May, 2020.

When needed (i.e. when search filters or tags could not be reliably applied), manual coding was applied by one researcher and verified by another rather than by two independent researchers. This is an option typical of rapid review types, and a compromise needed to accelerate the results in an issue in which the timeliness of the results is key and a certain degree of uncertainty on the precision of the results. We did not adjusted characteristics for the country's population size, for example by using World Bank's data in order to facilitate any comparison on the amount of studies per country (https://data.worldbank.org/).

361

362 **Conclusion**

There is an unprecedented increase of publications amount on COVID-19 since the disease emerged. 363 364 There is a delay of accurate, reliable and trustworthy publication research. The vast majority of 365 scientific literature in the first five months of this epidemic outbreak is based on perspectives (e.g. 366 letters to the editor or commentaries) or reported (i.e. secondary) data rather than primary data. As 367 well, a large number of registered trials and systematic review with very few results were published so 368 far. The research focused on effective preventive/control and therapeutic strategies are still emerging 369 reflecting the initial response by the research community. For rapid responses, science should promote 370 preprints as a challenge and opportunity to give direct access to their research by submit them to 371 journals that accept preprints for their policies. However, at a time when journal editors and invited 372 reviewers are more solicited than ever, screening and reviewing preprints might benefit both the 373 authors and the scientific community and can provide the general public with timely access to scientific 374 discussion, helping to reinforce scientific credibility (33). Cautions should be taken regarding the 375 phenomenon of "publish or perish": the efforts and time should be devoted to develop significant and

- 376 clinically relevant research agendas rather than investing more time to publish whatever researchers
- 377 can get into print.

379 Author contributions

- 380 Conceptualization: SG, GC, TJ;
- 381 Data curation, SG, GC;
- 382 Methodology: TJ, SG, GC;
- 383 Project Administration: SG, GC;
- 384 Formal analysis: GC, SG;
- 385 Investigation: SG, GC, SB;
- 386 Writing original draft: SG, GC;
- 387 Writing Review & editing: SG, GC, TJ, SB.

388

389 Data availability

390 Data and code used in this study are available on OSF <u>https://osf.io/vby7x</u>

392 **References**

- 1. Lai CC, Shih TP, Ko WC, Tang HJ, Hsueh PR. Severe acute respiratory syndrome coronavirus 2
- 394 (SARS-CoV-2) and coronavirus disease-2019 (COVID-19): The epidemic and the challenges. International
- Journal of Antimicrobial Agents. 2020;55(3):105924.
- 2. Cowling BJ, Leung GM. Epidemiological research priorities for public health control of the ongoing
- 397 global novel coronavirus (2019-nCoV) outbreak. Euro surveillance: bulletin Europeen sur les maladies
- transmissibles = European communicable disease bulletin. 2020;25(6).
- 399 3. Haghani M, Bliemer MCJ, Goerlandt F, Li J. The scientific literature on Coronaviruses, COVID-19 and
- 400 its associated safety-related research dimensions: A scientometric analysis and scoping review. Safety Science.
- 401 2020:104806.
- 402 4. Falagas ME, Papastamataki PA, Bliziotis IA. A bibliometric analysis of research productivity in
- 403 Parasitology by different world regions during a 9-year period (1995-2003). BMC Infectious Diseases.
- 404 2006;6:56.
- 405 5. Zyoud SH. Global research trends of Middle East respiratory syndrome coronavirus: a bibliometric
 406 analysis. BMC Infectious Diseases. 2016;16:255.
- 407 6. Bonilla-Aldana DK, Quintero-Rada K, Montoya-Posada JP, Ramirez-Ocampo S, Paniz-Mondolfi A,
- 408 Rabaan AA, et al. SARS-CoV, MERS-CoV and now the 2019-novel CoV: Have we investigated enough about
- 409 coronaviruses? A bibliometric analysis. Travel Medicine and Infectious Disease. 2020;33:101566.
- 410 7. Hossain MM. Current Status of Global Research on Novel Coronavirus Disease (COVID-19): A
- 411 Bibliometric Analysis and Knowledge Mapping. Available at SSRN: https://ssrncom/abstract=3547824 or
- 412 http://dxdoiorg/102139/ssrn3547824 2020.
- 413 8. Gianola S, Gasparini M, Agostini M, Castellini G, Corbetta D, Gozzer P, et al. Survey of the reporting
- 414 characteristics of systematic reviews in rehabilitation. Physical Therapy. 2013;93(11):1456-66.
- 415 9. Page MJ, Shamseer L, Altman DG, Tetzlaff J, Sampson M, Tricco AC, et al. Epidemiology and
- 416 Reporting Characteristics of Systematic Reviews of Biomedical Research: A Cross-Sectional Study. PLoS
- 417 medicine. 2016;13(5):e1002028.
- 418 10. Grant C, Williams B, Driscoll T. Historical trends in publications in the International Journal of
- 419 Epidemiology. International Journal of Epidemiology. 2018;47(3):938-41.

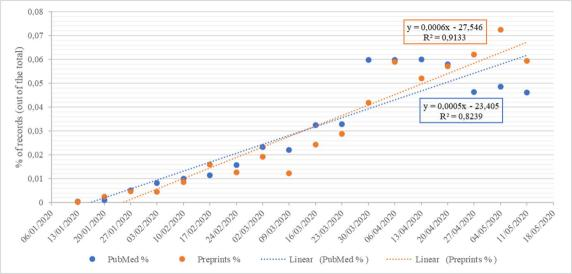
- 420 11. Lin RT, Soeberg MJ, Chien LC, Fisher S, Takala J, Lemen R, et al. Bibliometric analysis of gaps in
- 421 research on asbestos-related diseases: declining emphasis on public health over 26 years. BMJ open.

422 2018;8(7):e022806.

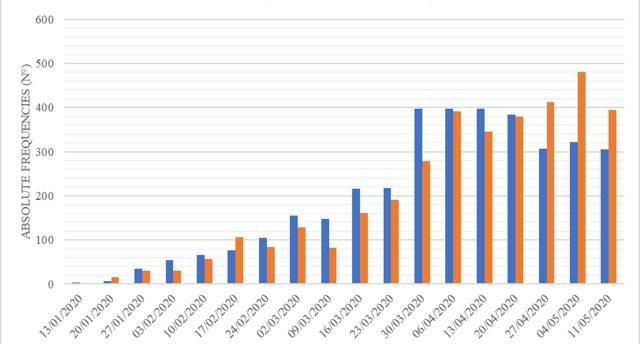
- 423 12. Muthuvel T, Isaakidis P, Shewade HD, Kattuppara L, Singh R, Govindarajulu S. Leprosy trends at a
- 424 tertiary care hospital in Mumbai, India, from 2008 to 2015. Global Health Action. 2016;9:32962.
- 425 13. Ligthelm RJ, Borzi V, Gumprecht J, Kawamori R, Wenying Y, Valensi P. Importance of observational
- 426 studies in clinical practice. Clinical Therapeutics. 2007;29(6 Pt 1):1284-92.
- 427 14. Alexander PE, Debono VB, Mammen MJ, Iorio A, Aryal K, Deng D, et al. COVID-19 coronavirus
- 428 research has overall low methodological quality thus far: case in point for chloroquine/hydroxychloroquine.
- 429 Journal of Clinical Epidemiology. 2020.
- 430 15. Moher D, Shamseer L, Clarke M, Ghersi D, Liberati A, Petticrew M, et al. Preferred reporting items for
- 431 systematic review and meta-analysis protocols (PRISMA-P) 2015 statement. Systematic Reviews. 2015;4:1.
- 432 16. Booth A, Clarke M, Ghersi D, Moher D, Petticrew M, Stewart L. An international registry of systematic-
- 433 review protocols. Lancet. 2011;377(9760):108-9.
- 434 17. MedRxiv. https://www.medrxiv.org/. Accessed on June 4 2020.
- 435 18. Johansson MA, Reich NG, Meyers LA, Lipsitch M. Preprints: An underutilized mechanism to accelerate
- 436 outbreak science. PLoS Medicine. 2018;15(4):e1002549.
- 437 19. Kelly J, Sadeghieh T, Adeli K. Peer Review in Scientific Publications: Benefits, Critiques, & A Survival
 438 Guide. EJIFCC. 2014;25(3):227-43.
- 439 20. Database PTWsMCB. https://library.sacredheart.edu/c.php?g=29690. Accessed on June 4 2020.
- 440 21. Halladay CW TT, Schmid IT, Schmid CH, Dahabreh IJ. Using data sources beyond PubMed has a
- 441 modest impact on the results of systematic reviews of therapeutic interventions. Journal of Clinical
- 442 Epidemiology. 2015:1076-84.
- 443 22. Kwon D. How swamped preprint servers are blocking bad coronavirus research. Nature 2020;Vol 581
- 444 23. Registers WHO. https://www.who.int/ictrp/network/primary/en/. Accessed on June 4 2020.
- 445 24. Kambhampati SBS, Vaishya R, Vaish A. Unprecedented surge in publications related to COVID-19 in
- the first three months of pandemic: A bibliometric analytic report. Journal of Clinical Orthopaedics and Trauma.
- 447 2020.

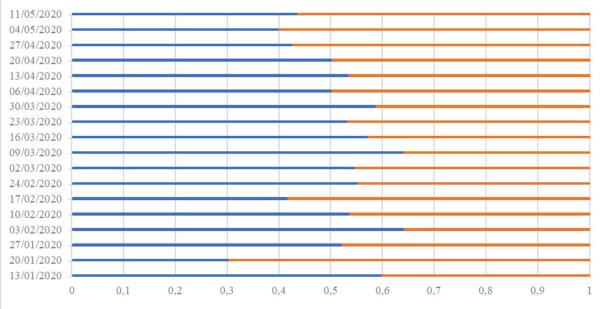
- 448 25. Gori D, Boetto E, Fantini M. The early scientific literature response to the novel Coronavirus outbreak:
- 449 who published what? doi: https://doiorg/101101/2020032520043315. 2020. Pre-print on MedRxiv.
- 450 26. Yang Z, Yongyue W, Sipeng S, Mingzhi Z, Feng C. Appealing for Efficient, Well Organized Clinical
- 451 Trials on COVID-19. doi:https://doiorg/101101/2020030520031476. 2020. Pre-print on MedRxiv.
- 452 27. Luo Q, Qin T. Managing clinical trials for covid-19: the importance of ethics committees. BMJ.
- 453 2020;369:m1369.
- 454 28. Khachfe H, Akl E. A large number of COVID-19 interventional clinical trials were registered soon after
- 455 the pandemic onset: a descriptive analysis, Journal of Clinical Epidemiology,
- 456 doi:https://doi.org/10.1016/j.jclinepi.2020.06.005. 2020.
- 457 29. Guyatt GH, Oxman AD, Kunz R, Woodcock J, Brozek J, Helfand M, et al. GRADE guidelines: 8.
- 458 Rating the quality of evidence--indirectness. Journal of clinical epidemiology. 2011;64(12):1303-10.
- 459 30. Hodgson J. The pandemic pipeline. Nature biotechnology. 2020;38(5):523-32.
- 460 31. Organization WHO. List of Blueprint priority diseases URL: https://www.who.int/activities/prioritizing-
- 461 diseases-for-research-and-development-inemergency-contexts; 2018.
- 462 32. Graham F. Daily briefing: medRxiv brings preprints to medical science. Nature Biefing. 2019.
- 463 33. Vabret N, Samstein R, Fernandez N, Merad M, Sinai Immunology Review P, Trainees, et al. Advancing
- scientific knowledge in times of pandemics. Nature reviews Immunology. 2020;20(6):338.
- 465 34. Wpro. Coronavirus disease (COVID-19) Call for Papers. Western Pacific Surveillance and
- 466 Response.https://ojs.wpro.who.int/ojs/index.php/wpsar. Accessed on June 4 2020.
- 467 35. Iwema CL, LaDue J, Zack A, Chattopadhyay A. search.bioPreprint: a discovery tool for cutting edge,
- 468 preprint biomedical research articles. F1000Research. 2016;5:1396.
- 469 36. Glasziou P, Chalmers I. Comment: Can it really be true that 50% of research is unpublished? Accessed
- 470 on June 4 2020. 2017;https://blogs.bmj.com/bmj/2017/06/05/paul-glasziou-and-iain-chalmers-can-it-really-be-
- 471 true-that-50-of-research-is-unpublished/.
- 472 37. Waste LssioR. https://www.thelancet.com/series/research. Accessed on June 4 2020.
- 473 38. https://en.wikipedia.org/wiki/Preprint. Accessed on June 4 2020.

- 474 39. Lariviere V, Sugimoto CR, Macaluso B, Milojevic S, Cronin B, Thelwall M. arXiv e-prints and the
- journal of record: An analysis of roles and relationships. DOI:10.1002/asi.23044. Accessed on June 4 2020.
- 476 2020.
- 477 40. All that's fit to preprint. Nature Biotechnology. 2020;38(5):507. doi: 10.1038/s41587-020-0536-x.
- 478 41. Fu DY, Hughey JJ. Releasing a preprint is associated with more attention and citations for the peer-
- 479 reviewed article. eLife. 2019;8.
- 480 42. Lv M, Luo X, Estill J, Liu Y, Ren M, Wang J, et al. Coronavirus disease (COVID-19): a scoping review.
- 481 Euro surveillance : bulletin Europeen sur les maladies transmissibles = European communicable disease bulletin.
- 482 2020;25(15).
- 483 43. Plos. https://plos.org/open-science/preprints. Accessed on June 4 2020.
- 484 44. f1000research.com. search.bioPreprint: a discovery tool for cutting edge, preprint biomedical research
- 485 articles [version 2; peer review: 2 approved]. https://f1000researchcom/articles/5-1396/v2. Accessed on June 12
- 486 2020.



Peer reviewed publications (PubMed)
Preprints





PubMed % per week

Preprint % per week

