Outcome reporting from protocols of clinical trials of Coronavirus Disease 2019 (COVID-19): a review

Ruijin Qiu,¹ Xuxu Wei,¹ Mengzhu Zhao,² Changming Zhong,¹ Chen Zhao,³ Jiayuan Hu,¹ Min Li,⁴ Ya Huang,¹ Songjie Han,¹ Tianmai He,¹ Jing Chen,⁵* Hongcai Shang¹*

1. Key Laboratory of Chinese Internal Medicine of Ministry of Education and Beijing,

Dongzhimen Hospital, Beijing University of Chinese Medicine.

2. First Teaching Hospital of Tianjin University of Traditional Chinese Medicine.

3. Institute of Basic Research In Clinical Medicine, China Academy of Chinese Medical Sciences

4. Beijing University of Chinese Medicine Third Affiliated Hospital

5. Baokang Affiliated Hospital of Tianjin University of Traditional Chinese Medicine, Tianjin China.

*Corresponding author:

Jing Chen
 Postal address: 88th Yuquan Road, Nankai District, Tianjin, China, 300193
 Tel: +86 022 27474998
 Email: cjshcsyc@126.com
 Hongcai Shang
 Postal address: Hai Yun Cang on the 5th Zip, Dongcheng District, Beijing, China, 100700.
 Tel: +86 010 84012510
 Email: shanghongcai@foxmail.com
 Word count: 1864

Objectives

To examine heterogeneity of outcomes in protocols of clinical trials of Coronavirus Disease 2019 (COVID-19) and to identify outcomes for prioritization in developing a core outcome set (COS) in this field.

Design

This study is a review.

Data sources

Databases of ICMJE-accepted clinical trial registry platform were searched on February 14, 2020.

Eligibility Criteria

Randomized controlled trials (RCTs) and non-RCTs of COVID-19 were considered. Conditions of patients include common type, severe type or critical type. Interventions include traditional Chinese medicine (TCM) and Western medicine. We excluded trials that for discharged patients, psychological intervention and complications of COVID-19.

Data extraction and synthesis

The general information and outcomes, outcome measurement instruments and measurement times were extracted. The results were analysed by descriptive analysis.

Results

19 registry platforms were searched. A total of 97 protocols were included from 160 protocols. For protocols of TCM clinical trials, 76 outcomes from 16 outcome domains were reported, and almost half (34/76, 44.74%) of outcomes were reported only once; the most frequently reported outcome was time of SARS-CoV-2 RNA turns to negative. 27 (27/76, 35.53%) outcomes were provided one or more outcome measurement instruments. 10 outcomes were provided one or more measurement time frame. For protocols of western medicine clinical trials, 126 outcomes from 17 outcome domains were reported; almost half (62/126, 49.21%) of outcomes were reported only once; the most frequently reported outcome was proportion of patients with negative SARS-CoV-2. 27 outcomes were provided one or more outcome measurement instruments. 40 (40/126, 31.75%) outcomes were provided one or more measurement time frame.

Conclusion

Outcome reporting in protocols of clinical trials of COVID-19 is inconsistent. Thus, developing a core outcome set is necessary.

Keywords: Outcomes; clinical trials, COVID-19; review.

Strengths and limitations of this study

1. This review is the first to describe variation in outcomes, outcome measurement instruments and outcome measurement time reporting in clinical trials for Coronavirus Disease 2019 (COVID-19).

2. All the database of ICMJE-accepted clinical trial registry platform were searched, and randomized controlled trials and observational studies were considered.

4. The aim of this review was to provide a list of outcomes for clinical trials of COVID-19, both interventions of Traditional Chinese Medicine and western medicine were considered.

5. When the searching was conducted, no clinical trials were registered by countries out of China, so all of included protocols were from China.

INTRODUCTION

Since the severe acute respiratory syndrome coronavirus 2 (SARS-CoV-2) infection occurred in Wuhan, Hubei Province from December 2019, the disease, which was named as Coronavirus Disease 2019 (COVID-19) by World Health Organization (WHO) on February 12, 2020. According to the website of National Health Commission of the People's Republic of China (NHC-PRC), 77,658 confirmed cases have been reported from all areas of China until 0 o'clock, February 25, 2020. 27,323 cured patients discharged, 2,663 patients died [1]. On the website of WHO showed that 2559 confirmed cases have been reported in 33 countries out of China, 34 patients died at 10AM CET, February 25 2020 [2].

However, there is still no specific medicine for COVID-19 now. In China, the government encourages traditional Chinese medicine (herbal medicine, moxibustion, Baduanjin, etc.) to take an important role in clinical practice. The NHC-PRC and National Administration of Traditional Chinese Medicine (NATCM) have released the Version 6.0 of Diagnosis and Treatment Guideline for COVID-19 (informal version) on February 18, 2020 [3]. The guideline recommended general therapy methods, such as oxygen support, or trying to use alpha-interferon, Lopinavir/Ritonavir, Ribavirin, Chloroquine phosphate, Abidol, etc. For severe and critical type of disease, high flow nasal catheter oxygen therapy, invasive or non-invasive mechanical ventilation, extracorporeal membrane oxygenation (ECMO), plasma of survivors, glucocorticoid, plasma exchange or according to the patients' situation. The guideline also recommended TCM therapy methods, including herbal medicine formulas and proprietary Chinese medicine according to TCM syndromes, which are analyzed by clinical symptoms and signs through four methods of diagnosis: inspection, auscultation and olfaction, interrogation, and palpation.

At the same time, an increasing number of clinical trials are conducting. After searching some protocols of clinical trials from Chinese Clinical Trial Registry (ChiTCR) and ClinicalTrials.gov, we found that different researchers chose different outcomes. It is very important for clinical trials to provide evidence in treating COVID-19. However, the heterogeneity of outcomes make it impossible to conduct meta-analysis in the future, which may reduce the value of clinical trials and improve waste.

We are going to develop a core outcome set (COS) for clinical trials of COVID-19. The study have been registered in Core Outcome Measures in Effectiveness Trials (COMET) database [4]. The first clinical trial of COVID-19 was registered on January 23, 2020 [5]. When we registered the COS study, there were about 50 clinical trials registered [4]. On February 25, 2020, the number of registered trials increased to 297. Before we finish the COS, we believe that it is very important to draw researchers' attention to concern about outcomes in their research. So we conducted a review of outcome reporting from registered clinical trials of COVID-19. Because

TCM and western medicine take the same role in the treatment of COVID-19 in China, so the review includes both interventions.

METHODS

Search strategy

All the databases of ICMJE-accepted clinical trial registry platform [6] were considered. Search terms for ChiCTR included "COVID-19", "2019-novel Corona Virus (2019-nCoV)", "Novel Coronavirus Pneumonia (NCP)", "Severe Acute Respiratory Infection (SARI)", "Severe Acute Respiratory Syndrome - Corona Virus- 2 (SARS-CoV-2)". Search terms for Netherlands National Trial Register (NTR) included "nCoV", "Coronavirus", "SARS", "SARI", "NCP", "COVID". Search terms for other databases included "2019-nCoV OR Novel Coronavirus OR New Coronavirus OR SARS-CoV-2 OR SARI OR NCP OR Novel Coronavirus Pneumonia OR COVID-19 OR Wuhan pneumonia". The searching conducted on n February 14, 2020.

Inclusion criteria

- 1. The population should include conformed patients of COVID-19.
- 2. Patients' conditions include common type, severe type or critical type.
- 3. The interventions include any type of TCM therapy or western therapy.
- 4. The study types include randomized controlled trial (RCT) and observation study.

Exclusion criteria

- 1. Studies for discharged patients.
- 2. Studies for psychological intervention.
- 3. Studies for complications of COVID-19.

Study identification

Two reviewers (RQ and XW) independently assessed all the registered protocols. Any disagreement was resolved by discussion.

Date extraction

Two reviewers (RQ and MZ) independently extracted information. The information included the primary investigators' name, study type, type of disease, primary sponsor, number of settings, sample size, population's age, course of treatment, interventions, outcomes, outcome definition/measurement instruments, measurement time frame. Any disagreement was resolved by discussion.

Merging outcomes and grouping under outcome domains

Two researchers (RQ and CZ) merged the overlapping outcomes according to the definition

of outcomes independently. If the researchers did not provide definition of outcome, they discussed and achieved consensus if necessary. For example, "PaO2/FiO2", "oxygenation index", "oxygen index", "the difference of PaO2/FiO2 between two groups" were aggregated as "PaO2/FiO2". Many protocols presented composite outcomes. If definitions were provided, or all of the single outcomes in the composite one can be measured in one test, it was listed in the review. If a single outcome which belongs to a composite outcome was reported by one or more protocols, the composite outcome was removed from the review. But when we conduct Delphi survey in further research, the composite outcome will be list to consult the participants' opinion.

After the original outcomes were aggregated, two researchers (RQ and CZ) grouped individual outcomes into the appropriate outcome domain together and achieved consensus. The taxonomy of outcome domains were developed by the researchers from COMET initiative [7].

Statistical analysis

The results were analysed by descriptive analysis.

Patient and public involvement

The COVID-19 is highly infectious. For the safety of patients and public, they were not involved in the design or planning of the study.

RESULTS

Characteristics of literature

In this review, a total of 160 protocols from 19 different clinical trials registry platforms were searched. After reading titles and study details, 63 non-relevant or ineligible study protocols were excluded. In the end, 97 eligible study protocols were included from ChiCTR and ClinicalTrials.gov. The searching results and inclusion numbers were shown in Table 1.

In the included protocols, 34 clinical trials were for TCM therapy and 63 clinical trials were for western medicine therapy. All of clinical trials will be conducted in China. These clinical trials include 75 RCTs (53 for western medicine and 22 for TCM medicine) and 22 non-RCTs (10 for western medicine and 12 for TCM medicine). The first registered clinical trial for western medicine was on January 23, 2020, while the first registered clinical trial for TCM medicine was on January 27, 2020. The general characteristics of the included protocols are shown in table 2 and table 3.

According to the information of primary sponsor, we found that the clinical trials were registered from 13 different provinces of China. Researchers from Hubei province registered more clinical trials (31/97, 31.96%) than researchers from other provinces. The distribution of clinical trials is

shown in Figure 1.

ICMJE-accepted clinical trials registry	Results	Inclusion	Official website
WHO Primary Registries			
Australian New Zealand Clinical Trials Registry (ANZCTR)	0	0	https://www.anzctr.org.au/
Brazilian Clinical Trials Registry (ReBec)	0	0	http://www.ensaiosclinicos.gov.br/
Chinese Clinical Trial Registry (ChiCTR)	111*	77	http://www.chictr.org.cn/index.aspx
Clinical Research Information Service (CRiS), Republic of Korea	0	0	http://cris.nih.go.kr/cris/en/use_guide/cris_ introduce.jsp
Clinical Trials Registry - India (CTRI)	0	0	http://ctri.nic.in/Clinicaltrials/login.php
Cuban Public Registry of Clinical Trials (RPCEC)	0	0	http://registroclinico.sld.cu/en/home
EU Clinical Trials Register (EU-CTR)	0	0	https://www.clinicaltrialsregister.eu/
German Clinical Trials Register (DRKS)	0	0	https://www.drks.de/drks_web/
Iranian Registry of Clinical Trials (IRCT)	0	0	https://www.irct.ir/
ISRCTN	0	0	http://www.isrctn.com/
Japan Primary Registries Network (JPRN)	0	0	https://rctportal.niph.go.jp/en/
Lebanese Clinical Trials Registry (LBCTR)	0	0	http://lbctr.emro.who.int/
Thai Clinical Trials Registry (TCTR)	0	0	http://www.clinicaltrials.in.th/
The Netherlands National Trial Register (NTR)	24*	0	https://www.trialregister.nl/
Pan African Clinical Trial Registry (PACTR)	0	0	https://pactr.samrc.ac.za/Search.aspx
Peruvian Clinical Trial Registry (REPEC)	0	0	https://ensayosclinicos-repec.ins.gob.pe/en/
Other Registries			
ClinicalTrials.gov	25*	20	https://www.clinicaltrials.gov/
UMIN Clinical Trials Registry (UMIN-CTR)	0	0	https://www.umin.ac.jp/ctr/index/htm/
EudraCT	0	0	https://eudract.ema.europa.eu/index.html

Table 1 The global registry of COVID-19 related clinical trials searching results and inclusion

Study ID	Study type	Type of disease	Primary sponsor	Number of settings	Sample size	Population' age (years)	Intervention	Number of outcomes
Zhong N [8]	Non RCT	COVID-19	Guangdong Province, China	21	400	18-75	Group 1: Xue-Bi-Jing injection Group 2: CT	Primary outcomes: 1 Secondary outcomes: 14
Huang L [9]	Non RCT	COVID-19 (without severe type)	Beijing, China	1	60	≥ 18	Group 1:TCM treatment Group 2: TCM treatment and Lopinavir / Ritonavir Group3: Lopinavir / Ritonavir;	Primary outcomes: 1 Secondary outcomes: 8
Liang T [10]	RCT	COVID-19	Beijing, China	1	42	≥ 18	Group 1: TCM + CT Group 2: CT	Primary outcomes: 1 Secondary outcomes: 3
Liu Q [11]	RCT	severe and critical COVID-19	Beijing, China	1	100	Unclear	Group 1: Conventional medicine + TCM Group 2:western medical therapies	Primary outcomes: Secondary outcomes: 7
Xia W [12]	OS	COVID-19	Hubei Province, China	1	300	Unclear	Group 1: according to guidelines	Primary outcomes: 1 Secondary outcomes: 0
Wang Y [13]	RCT	Common type of COVID-19	Beijing, China	2	120	Unclear	Group 1: TCM standard decoctions + CT Group 2: basic western medical therapies	Primary outcomes: 2 Secondary outcomes: 6
Li J [14]	Non RCT	COVID-19	Henan Province, China	8	100	Unclear	Group 1: TCM syndrome differentiation treatment + CT Group 2: CT	Primary outcomes: 2 Secondary outcomes: 8
Zhong N [15]	RCT	COVID-19	Hebei Province, China	7	400	≥ 18	Group 1: CT + low dose of Lianhua Qingwen Group 2: CT + Lianhua Qingwen medium dose Group 3: CT + high dose of Lianhua Qingwen Group 4: CT	Primary outcomes: 1 Secondary outcomes: 6
Yang Z [16]	OS	COVID-19	Guangdong Province, China	1	72	18-75	Group 1: Tanreqing injection	Primary outcomes: 2 Secondary outcomes: 8
Zhang J [17]	RCT	COVID-19 (virus turned negative after treatment)	Hubei Province, China	1	100	18-70	Group 1: TCM decoctions+basic western medical therapies Group 2: CT	Primary outcomes: 3 Secondary outcomes: 1

Study ID	Study type	Type of disease	Primary sponsor	Number of settings	Sample size	Population' age (years)	Intervention	Number of outcomes
Zheng C [18]	RCT	COVID-19 (virus turned negative after treatment)	Hubei Province, China	1	100	18-70	Group 1: shadowboxing + CT Group 2: CT	Primary outcomes: 4 Secondary outcomes: 1
Xia W [19]	RCT	COVID-19 (virus turned negative after treatment)	Hubei Province, China	1	100	18-70	Group 1: Pulmonary rehabilitation+ CT Group 2: CT	Primary outcomes: 2 Secondary outcomes: 3
Xia W [20]	RCT	Common type of COVID-19	Hubei Province, China	1	100	18-70	Group 1: TCM decoctions+ CT Group 2: CT	Primary outcomes: 3 Secondary outcomes: 5
Wen C [21]	RCT	common or severe type of COVID-19	Zhejiang Province, China	1	140	14-80	Group 1 (ordinary): CT Group 2 (ordinary): TCM + CT Group 3 (severe): CT Group 4 (severe): TCM + CT	Primary outcomes: 3 Secondary outcomes: 6
Xie C [22]	RCT	Suspected and confirmed diagnosis of COVID-19	Sichuan Province, China	1	400	Unclear	Group 1: TCM treatment + CT Group 2: CT	Primary outcomes: 4 Secondary outcomes: 0
Xie C [23]	OS	suspected and confirmed diagnosis of COVID-19	Sichuan Province, China	1	200	Unclear	Group 1: TCM treatment + CT	Primary outcomes: 13 Secondary outcomes: 0
Wen C [24]	OS	COVID-19	Zhejiang Province, China	1	1000	Unclear	Group 1: Integrated Traditional Chinese and Western Medicine	Primary outcomes: 4 Secondary outcomes: 5
Liu Q [25]	Non-RCT	Common type of COVID-19	Beijing, China	5	60	≥ 18	Group 1: Reduning injection + CT Group 2: CT	Primary outcomes: 1 Secondary outcomes: 5

Study ID	Study type	Type of disease	Primary sponsor	Number of settings	Sample size	Population' age (years)	Intervention	Number of outcomes
Wang D [26]	RCT	COVID-19	Hubei Province, China	2	400	≥ 18	Group 1: Low dose of Shuanghuanglian + CT Group 2: Medium dose of Shuanghuanglian + CT Group 3: High dose of Shuanghuanglian + CT Group 4: CT	Primary outcomes: 1 Secondary outcomes: 6
Zhang Z [27]	OS	COVID-19	Guangdong Province, China	1	100	Unclear	Group 1: Xinguan-1 formula + CT Group 2: CT	Primary outcomes: 2 Secondary outcomes: 10
Xiao X [28]	RCT	COVID-19	Beijing, China	1	150	14-80	Group 1: TCM + CT Group 2: CT	Primary outcomes:1 Secondary outcomes:5 Other outcomes: 4
Zhang N [29]	RCT	COVID-19	Anhui Province, China	4	200	12-80	Group 1: TCM Group 2: CT	Primary outcomes: 4 Secondary outcomes: 0
Mao W [30]	OS	suspected or confirmed COVID-19	Zhejiang Province, China	9	350	18-85	Group 1 (Suspected patients): Routine respiratory disease treatment Group 2 (Suspected patients): TCM + control group Group 3 (Common COVID-19 patients): treatment according to the guideline Group 4 (Common COVID-19 patients): TCM + control group Group 5 (Severe COVID-19 patients) : TCM + treatment according to the guideline	Primary outcomes: 6 Secondary outcomes: 4
Liu D [31]	RCT	COVID-19	Hubei Province, China	1	120	≥ 18	Group 1: Jinyebaidu granule + CT Group 2: CT	Primary outcomes: 1 Secondary outcomes: 1
Huang L [32]	RCT	Common type of COVID-19	Beijing, China	1	408	18-75	Group 1: TCM + CT Group 2: CT	Primary outcomes: 1 Secondary outcomes: 7
Lv D [33]	RCT	Severe type of COVID-19	Zhejiang Province, China	1	40	18-80	Group 1: Babaodan + CT Group 2: CT	Primary outcomes: 2 Secondary outcomes: 0

Study ID	Study type	Type of disease	Primary sponsor	Number of settings	Sample size	Population' age (years)	Intervention	Number of outcomes
Huang T [34]	RCT	Severe type of COVID-19	Hubei Province, China	3	160	18-80	Group 1: Truncation and Torsion Formula + CT Group 2: CT	Primary outcomes: 2 Secondary outcomes: 7
Zhang W [35]	Non-RCT	COVID-19	Shanghai, China	1	600	15-85	Group 1: herbal medicine based on TCM syndrome + CT Group 2: Qing-Fei-Pai-Du decoction + CT Group 3: Shu-Feng-Jie-Du capsuale + CT Group 4: CT	Primary outcomes: 2 Secondary outcomes: 6
Zheng X [36]	RCT	COVID-19	Hubei Province, China	6	160	≥18	Group 1: Shenqi Fuzheng Injection + CT Group 2: CT	Primary outcomes: 1 Secondary outcomes: 3
Zheng X [37]	RCT	COVID-19	Hubei Province, China	5	160	≥ 18	Group 1: Kangbingdu granules + CT Group 2: CT	Primary outcomes: 1 Secondary outcomes: 0
Zhang Y [38]	RCT	COVID-19	Beijing, China	1	60	18-80	Group 1: CT Group 2: TCM syndrome differentiation treatment + CT	Primary outcomes: 4 Secondary outcomes: 0
Wang L [39]	RCT	COVID-19	Shanghai, China	1	120	18-81	Group 1: CT Group 2: TCM + CT	Primary outcomes: 1 Secondary outcomes: 4
Lu H [40]	RCT	Mild and common type of COVID-19	Shanghai, China	1	72	18-75	Group 1: Tanreqing Capsules + CT Group 2: CT	Primary outcomes: 2 Secondary outcomes: 5
Zhai X [41]	Non-RCT	COVID-19	Shanghai, China	1	30	0-18	Group 1: CT Group 2: TCM + CT	Primary outcomes: 4 Secondary outcomes: 1

CT: conventional therapy (including any western routine treatment); OS: observational study; RCT: randomized controlled trial; TCM: traditional Chinese medicine

Study ID	Study type	Type of disease	Primary sponsor	Number of settings	Sample size	Population' age (years)	Course of treatment	Intervention	Number of outcomes
Huang C [5]	RCT	Unexplained viral pneumonia or COVID-19	Hubei province, China	1	160	≥18		Group: Lopinavir-ritonavir tablets + interferon-α2b Group 2: CT	Primary outcomes: 2 Secondary outcomes: 9
Chen Y [42]	RCT	COVID-19	Chongqing, China	1	40	≥18		$\begin{array}{llllllllllllllllllllllllllllllllllll$	Primary outcomes: 3 Secondary outcomes: 3
Zhao D [43]	RCT	COVID-19	Liaoning Province, China	2	45	≥18	Unclear	Group 1: Critical Treatment in Critical Period + Ankylosaurus Group2: Critical Treatment in Critical Period + Ankylosaurus+M1 suppression therapy Group 3: Critical Treatment in Critical Period	Primary outcomes: 2 Secondary outcomes: 0
Jiang H [44]	Non-RC T	COVID-19	Sichuan Province, China	2	120	18-80	Unclear	Group 1: Lopinavir/litonavir (LPV/r)+ emtritabine (FTC)/ Tenofovir alafenamide Fumarate tablets (TAF) Group 2: LPV/r	Primary outcomes: 1 Secondary outcomes: 3
Jiang S [45]	Non-RC T	COVID-19	Guangdong Province, China	1	20	≥18	Unclear	Group 1: chloroquine Group 2:CT	Primary outcomes: 2 Secondary outcomes: 5 Other outcomes: 4
Wang X [46]	RCT	COVID-19	Hubei province, China	1	100	18-65	14 days	Group 1: Darunavir/cobicistat + thymosin $\alpha 1 + CT$ Group 2: LPV/r + hymosin $\alpha 1 + CT$ Group 3: hymosin $\alpha 1$	Primary outcomes: 1 Secondary outcomes: 8
Zhao J [47]	RCT	Mild COVID-19	Hubei province, China	1	328	≥18	Unclear	Group 1: Lopinavir-Ritonavir + CT Group 2: CT	Primary outcomes: 1 Secondary outcomes: 8
Gong G [48]	RCT	Mild and severe COVID-19	Hunan province, China	6	240	18-70	7-14 days	Group 1: Novaferon Atomization inhalation + CT Group 2: lopinavir / ritonavir tablets (Kaletra) + CT Group 3: Novafron + Kaletra + CT Group 4: CT	Primary outcomes: 1 Secondary outcomes: 3

Study ID	Study type	Type of disease	Primary sponsor	Number of settings	Sample size	Population' age (years)	Course of treatment	Intervention	Number of outcomes
Qiu Y [49]	RCT	COVID-19	Zhejiang Province, China	1	30	18-75	≤14 days	Group 1: Baloxavir Marboxil Group 2: Favipiravir Group 3: Lopinavir-Ritonavir	Primary outcomes: 2 Secondary outcomes: 8
Zhang Z [50]	RCT	COVID-19	Hubei province, China	1	300	30-65	Unclear	Group 1: Low dose of Hydroxychloroquine Group 2: High dose of Hydroxychloroquine Group 3: Placebo	Primary outcomes: 1 Secondary outcomes: 1
Lv Q [51]	RCT	COVID-19	Zhejiang Province, China	1	600	18-65	Unclear	Group 1: Arbidol Tablets Group 2: Novaferon injection, atomized inhalation + Arbidol Tablets Group 3: Lopinavir/litonavir Group 4: Arbidol Tablets Group 5: Novaferon injection, atomized inhalation + Lopinavir/litonavir Group 6: Novaferon injection, atomized inhalation + Arbidol Tablets	Primary outcomes: 1 Secondary outcomes: 0
Zhou J [52]	RCT	Severe type of COVID-19	Hubei province, China	1	70	18-75	Unclear	Group 1: Ruxolitinib combined with mesenchymal stem cell Group 2: CT	Primary outcomes: 1 Secondary outcomes: 0
Qiu Y [53]	RCT	COVID-19 (Severe and critical types are excluded)	Zhejiang Province, China	5	160	18-75	Unclear	Group 1: ASC09/Ritonavir + CT Group 2: Lopinavir/Ritonavir + CT	Primary outcomes: 1 Secondary outcomes: 9
Liu Y [54]	Non-RC T	COVID-19	Shenzhen Province, China	1	90	16-75	Unclear	Group 1: alpha-Interferon atomization Group 2: Lopinavir and Ritonavir + alpha-Interferon atomization Group 3: Favipiravir + alpha-Interferon atomization	Primary outcomes: 5 Secondary outcomes: 0
Chen Y [55]	RCT	Mild type of COVID-19	Chongqing, China	1	108	18-65	Unclear	Group 1: Ribavirin + Interferon alpha-1b Group 2: lopinavir / ritonavir + interferon alpha-1b Group 3: Ribavirin + LPV/r+Interferon alpha-1b	Primary outcomes: 1 Secondary outcomes: 5

Study	' ID	Study type	Type of disease	Primary sponsor	Number of settings	Sample size	Population' age (years)	Course of treatment	Intervention	Number of outcomes
Shan [56]	Η	OS	COVID-19	Guangdong Province, China	2	205	≥18	Unclear	Group 1: mild-moderate chloroquine Group 2: mild-moderate Lopinavir/ ritonavir Group 3: mild-moderate combination group (chloroquine phosphate + Lopinavir/ritonavir) Group 4: severe-chloroquine 5: severe- Lopinavir/ritonavir	Primary outcomes: 1 Secondary outcomes: 4
Pei [57]	В	RCT	Severe and critical type of COVID-19	Hubei province, China	1	30	≥18	Unclear	Group 1: CT Group 2: umbilical cord blood mononuclear cells + CT	Primary outcomes: 1 Secondary outcomes: 8
Pei [58]	В	RCT	Severe and critical type of COVID-19	Hubei province, China	1	30	≥18	Unclear	Group 1: CT Group 2: umbilical cord mesenchymal stem cell conditioned medium + CT	Primary outcomes: 1 Secondary outcomes: 8
Qiu [59]	Y	RCT	COVID-19	Zhejiang Province, China	1	30	18-75	Unclear	Group 1: current antiviral treatment + Baloxavir Marboxil tablets Group 2: current antiviral treatment + fabiravir tablets Group 3: current antiviral treatment	Primary outcomes: 2 Secondary outcomes: 6
Hu [60]	В	OS	Common or severe type of COVID-19	Hubei province, China	1	40	≥18	Unclear	Group 1: vMIP atomized inhalation + CT	Primary outcomes: 2 Secondary outcomes: 2
Liu [61]	L	RCT	COVID-19	Sichuan Province, China	8	60	18-75	Unclear	Group 1: nebulization of novel gene recombinant super compound interferon Group 2: nebulization of alpha-interferon	Primary outcomes: 9 Secondary outcomes: 6
Li L [(62]	RCT	COVID-19	Zhejiang Province, China	1	63	1-99	Unclear	Group 1a: CT + Intravenous infusion of Human Menstrual Blood-derived Stem Cells preparations Group 1b: CT Group 2a: Artificial liver therapy + CT Group 2b: Artificial liver therapy + Intravenous infusion of Human Menstrual Blood-derived Stem Cells preparations +	Primary outcomes: 1 Secondary outcomes: 8

Study ID	Study type	Type of disease	Primary sponsor	Number of settings	Sample size	Population' age (years)	Course of treatment	Intervention	Number of outcomes
								СТ	
Wu C [63]	RCT	critical COVID-19	Guangdong Province, China	1	60	18-80	Unclear	Group 1: high-fow therapy by nasal cannulae (HFNC) Group 2: bag- valve mask oxygenation (SMO)	Primary outcomes: 1 Secondary outcomes: 6
Du R [64]	RCT	COVID-19	Hubei province, China	1	100	≥18	Unclear	Group 1: CT Group 2: methylprednisolone + CT	Primary outcomes: 5 Secondary outcomes: 0
Qu J [65]	RCT	COVID-19 (Mild/common type)	Shanghai, China	1	380	≥18	Unclear	Group 1: Arbidol tablets + CT Group 2: CT	Primary outcomes: 1 Secondary outcomes: 8
Not Provided [66]	RCT	COVID-19	Beijing, China	4	80	≥18	5 days	Group 1: standard care Group 2: standard care + Methylprednisolone	Primary outcomes: 2 Secondary outcomes: 8
Lu H [67]	RCT	COVID-19	Shanghai, China	1	30	Child, Adult, Older Adult	Unclear	Group 1: Darunavir + Cobicistat + CT Group 2: CT	Primary outcomes: 1 Secondary outcomes: 5
Qin N [68]	RCT	COVID-19	Hubei province, China	1	100	≥18	2 weeks	Group 1: Abidol hydrochloride Group 2: Abidol Hydrochloride + Interferon atomization	Primary outcomes: 2 Secondary outcomes: 5
Qin N [69]	RCT	COVID-19	Hubei province, China	1	400	≥18	2 weeks	Group 1: Symptomatic supportive treatment Group 2: Abidol hydrochloride was added on the basis of group 1. Group 3: Oseltamivir was added on the basis of group 1. Group 4: Lopinavir/ritonavir was added on the basis of group 1.	Primary outcomes: 2 Secondary outcomes: 5

Study ID	Study type	Type of disease	Primary sponsor	Number of settings	Sample size	Population' age (years)	Course of treatment	Intervention	Number of outcomes
Cao B [70]	RCT	COVID-19	Beijing, China	2	308	≥18	9 days	Group 1: Remdesivir group active remdesivir Group 2: Control group Placebos matched remdesivir	Primary outcomes: 1 Secondary outcomes: 10
Cao B [71]	RCT	Severe COVID-19	Beijing, China	1	452	≥18	9 days	Group 1: Remdesivir Group 2: Remdesivir Placebo	Primary outcomes: 1 Secondary outcomes: 10
Qu J [72]	RCT	Mild or common type of COVID-19	Shanghai, China	1	380	18-75	14-20 days	Group 1: Arbidol tablets + basic treatment Group 2: basic treatment	Primary outcomes: 1 Secondary outcomes: 8
Qin N [73]	RCT	COVID-19 (without severe type)	Hubei province, China	1	60	18-55	14 days	Group 1: ASC09F+Oseltamivir Group 2: Ritonavir+Oseltamivir Group 3: Oseltamivir	Primary outcomes: 1 Secondary outcomes: 9
Li T [74]	RCT	Severe type of COVID-19	Beijing, China	2	80	≥18	Unclear	Group 1: IVIG therapy+ standard care Group 2: Standard care	Primary outcomes: 3 Secondary outcomes: 8
Lu H [75]	RCT	COVID-19	Shanghai, China	1	30	≥18	5 days	Group 1: Hydroxychloroquine + CT Group 2: CT	Primary outcomes: 4 Secondary outcomes: 2
Zhang Z [76]	RCT	COVID-19	Beijing, China	1	200	16-99	Unclear	Group 1: hydroxycholoroquine Group 2: CT	Primary outcomes: 7 Secondary outcomes: 4 Other outcomes: 1
Xia J [77]	RCT	Mild/generalCO VID-19	Guangdong Province, China	1	112	≥18	Unclear	Group 1: Chloroquine Phosphate Group 2: Lopinavir / Ritonavir	Primary outcomes: 10 Secondary outcomes: 2 Other outcomes: 1
Ning Q [78]	RCT	OVID-19	Hubei province, China	1	90	18-70	Unclear	General patients group 1: CT General patients group 2: Sodium Aescinate + CT Severe patients control group 1: CT + hormonotherapy Severe patients control group 2: CT Severe patients experimental group: Sodium Aescinate + CT	Primary outcomes: 1 Secondary outcomes: 4

Study ID	Study type	Type of disease	Primary sponsor	Number of settings	Sample size	Population' age (years)	Course of treatment	Intervention	Number of outcomes
Ning Q [79]	RCT	severe OVID-19	Hubei province, China	1	100	≥18	7 days	Group 1: Methylprednisolone (<40mg/d) Group 2: Methylprednisolone (40~80mg/d)	Primary outcomes: 2 Secondary outcomes: 5
Qiu Y [80]	RCT	OVID-19	Zhejiang Province, China	2	160	18-75	14 days	Group 1: ASC09/ritonavir Group 2: lopinavir/ritonavir	Primary outcomes: 1 Secondary outcomes: 9
Li L [81]	RCT	OVID-19	Guangdong Province, China	1	125	7-14 days	Unclear	Group 1: CT + lopinavir/ritonavir Group 2: CT + arbidol Group 3: CT	Primary outcomes: 1 Secondary outcomes: 4 Other outcomes: 5
Wang F [82]	Non-RC T	OVID-19	Beijing, China	7	40	18-65	Unclear	Group 1: Mesenchymal Stem Cell + CT Group 2: CT	Primary outcomes: 2 Secondary outcomes: 7
F Zhang [83]	RCT	Severe type of COVID-19	Jiangsu Province, China	1	40	14-70	Unclear	Group 1: 5u washed microbiota suspension administered + CT Group 2: 5u placebo + CT	Primary outcomes: 1 Secondary outcomes: 0
Peng Z [84]	RCT	Severe type of COVID-19	Hubei province, China	1	140	≥18	7 days	Group 1: Vit C + water for injection Group 2: Water for injection	Primary outcomes: 1 Secondary outcomes: 8
Cheng X [85]	Non-RC T	Severe type of COVID-19	Hubei province, China	1	10	≥18	3 days	Group 1: Immunoglobulin of cured patients Group 2: γ-Globulin	Primary outcomes: 1 Secondary outcomes: 10
Zhang Z [86]	RCT	COVID-19	Hubei province, China	1	238	18-60	Unclear	Group 1: Xiyanping injection Group 2: alpha-interferon	Primary outcomes: 7 Secondary outcomes: 5
Liu Z [87]	RCT	Severe type of COVID-19	Sichuan Province, China	3	300	≥18	Unclear	Group 1: convalescent plasma therapy + CT Group 2: CT	Primary outcomes: 1 Secondary outcomes: 13
Kang Y [88]	OS	Severe type of COVID-19	Sichuan Province, China	1	100	Unclear	Unclear	NA	Primary outcomes: 6 Secondary outcomes: 0
Hu P [89]	RCT	Mild and common type of COVID-19	Chongqing, China	2	60	18-80	Unclear	Group 1: Lopinavir / Ritonavir (Kaletra) + IFN aerosol inhalation Group 2: Abidol and IFN aerosol inhalation Group 3: ASC09/ Ritonavir (ASC09F) + IFN aerosol inhalation	Primary outcomes: 1 Secondary outcomes: 8

Study ID	Study type	Type of disease	Primary sponsor	Number of settings	Sample size	Population' age (years)	Course of treatment	Intervention	Number of outcomes
Mao H [90]	RCT	mild and moderate COVID-19	Chongqing, China	2	240	Unclear	Unclear	Group 1: Hydroxychloroquin Group 2: Lopinavir /Ritonavir	Primary outcomes: 1 Secondary outcomes: 11
Huang W [91]	RCT	Common type of COVID-19	Chongqing, China	4	240	≥18	Unclear	Group 1: Low-dose hydroxychloroquine + CT Group 2: Medium-dose hydroxychloroquine + CT Group 3: High-dose hydroxychloroquine + CT Group 4: CT	Primary outcomes: 2 Secondary outcomes: 5 Other outcomes: 3
Huang W [92]	RCT	Severe and critical type of COVID-19	Chongqing, China	4	60	≥18	Unclear	Group 1: Hydroxychloroquine + CT Group 2: CT	Primary outcomes: 2 Secondary outcomes: 7 Other outcomes: 3
Xu X [93]	RCT	common type of COVID-19	Anhui Province, China	1	188	18-85	Unclear	Group1: CT Group 2: tocilizumab + CT	Primary outcomes: 1 Secondary outcomes: 3
Lin J [94]	RCT	common type of COVID-19	Hubei province, China	1	60	18-75	Unclear	Group 1: Diammonium Glycyrrhizinate Enteric-coated Capsules + Vitamin C tablets+ CT Group 2: clinical standard antiviral treatment	Primary outcomes: 3 Secondary outcomes: 4
Huang X [95]	RCT	COVID-19	Zhejiang Province, China	2	40	≥18	Unclear	Group 1: Polyinosinic-Polycytidylic Acid Injection + CT Group 2: CT	Primary outcomes: 1 Secondary outcomes: 5
Wu W [96]	Cohort study	Severe COVID-19	Hubei province, China	3	100	≤75	Unclear	NA	Primary outcomes: 1 Secondary outcomes: 3
Xia J [97]	RCT	Severe COVID-19	Hubei province, China	1	120	≥18	Unclear	Group 1: Thymosin Group 2: Camrelizumab Group 3: CT	Primary outcomes: 1 Secondary outcomes: 0
Xu C [98]	RCT	COVID-19 (without severe type)	Guangdong Province, China	NA	60	≥18	Unclear	Group 1: Anti-aging Active Freeze-dried Powder Granules + CT Group 2: CT	Primary outcomes: 1 Secondary outcomes: 6

Study	ID	Study type	Type of disease	Primary sponsor	Number of settings	Sample size	Population' age (years)	Course of treatment	Intervention	Number of outcomes
Xu [99]	С	RCT	COVID-19 (without severe type)	Guangdong Province, China	NA	60	≥18	Unclear	Group 1: Intravenous infusion of Umbilical Cord Blood Mononuclear Cells preparations + CT Group 2: CT	Primary outcomes: 1 Secondary outcomes: 6
Xu [100]	С	RCT	COVID-19 (without severe type)	Guangdong Province, China	NA	60	≥18	Unclear	Group 1: Intravenous infusion of Cord Blood Mesenchymal Stem Cells preparations + CT Group 2: CT	Primary outcomes: 1 Secondary outcomes: 6
Xu [101]	С	RCT	COVID-19 (without severe type)	Guangdong Province, China	NA	60	≥18	Unclear	Group 1: High-dose NK cells + mesenchymal stem cells Group 2: Conventional dose NK cells + mesenchymal stem cells Group 3: Preventive dose NK cells + mesenchymal stem cells	Primary outcomes: 1 Secondary outcomes: 6
Xie [102]	J	RCT	COVID-19	Chongqing, China	1	120	≥18	Unclear	Group 1: Anti-PD-1 antibody Group 2: Thymosin Group 3: CT	Primary outcomes: 1 Secondary outcomes: 6
Peng [103]	Z	OS	COVID-19	Hubei Province, China	2	10	18-75	Unclear	Group 1: Umbilical Cord-Derived Mesenchymal Stem Cells	Primary outcomes: 1 Secondary outcomes: 15

CT: conventional therapy (including any western routine treatment); OS: observational study; RCT: randomized controlled trial

The list of outcomes

In protocols of TCM clinical trials, the number of primary outcomes are from 1 (13/34, 38.24%) to 13 (1/34, 2.94%), the number of secondary outcomes are from 1 (7/34, 20.59%) to 14 (1/34, 2.94%). 1(1/34, 2.94%) protocol of clinical trial reports other outcomes. For individual clinical trial, the number of outcomes are from 1 (2/34, 5.88%) to 15 (1/34, 2.94%). The number of outcomes in protocols of TCM clinical trials is shown in Figure 2.

In protocols of western medicine clinical trials, the number of primary outcomes are from 1 (39/63, 61.90%) to 10 (1/63, 1.59%), the number of secondary outcomes are from 0 (8/63, 12.70%) to 15(1/63, 1.59%). 5 (5/63, 7.94%) protocols of clinical trials reported other outcomes (the number of outcomes are from 1 to 5). For individual clinical trial, the number of outcomes are from 1 (4/63, 6.35%) to 16 (1/63, 1.59%). The number of outcomes in protocols of western medicine clinical trials is shown in Figure 3.

After merging and grouping outcomes, there are 76 different outcomes from 16 outcome domains in 34 protocols of TCM clinical trials (table 4). Almost half of outcomes are reported only once (34/76, 44.74%). The most frequently reported outcome is "time of SARS-CoV-2 RNA turns to negative", which is reported 16 times. Only 3 (3/76, 3.95%) outcomes are reported more than 10 times. Only 27 (27/76, 35.53%) outcomes are provided one or more outcome measurement instruments. Only 10 outcomes are provided one or more measurement time frame. The summary of outcome reporting for protocols of TCM clinical trials is shown in Figure 4.

In the 16 outcome domains of protocols of TCM clinical trials, 4 outcome domains (adverse events/effects, hepatobiliary outcomes, mortality/survival, psychiatric outcomes) consisted of only one outcome. These outcomes are reported between 1 and 9 times, and the median outcome reporting time was 6.5. Respiratory, thoracic and mediastinal outcomes have the largest number of outcomes, which includes 17 outcomes; chest imaging is reported more frequently than other outcomes. The number of outcomes in different outcome domains in protocols of TCM clinical trials is shown in Figure 5.

After merging and grouping, there are 126 different outcomes from 17 outcome domains in 63 protocols of western medicine clinical trials (table 5). Almost half of outcomes are reported only once (62/126, 49.21%). The most frequently reported outcome is "proportion of patients with negative SARS-CoV-2", which is reported 40 times. Only 11 (11/126, 8.73%) outcomes are reported more than 10 times. Only 27 outcomes are provided one or more outcome measurement instruments. Only 40 (40/126, 31.75%) outcomes are provided one or more measurement time frame. The summary of outcome reporting for protocols of TCM clinical trials is shown in Figure 6.

In the 17 outcome domains of protocols of western medicine clinical trials, 5 outcome domains (adverse events/effects, delivery of care, economic, metabolism and nutrition outcomes, mortality/survival) consisted of only one outcome. These outcomes are reported between 1 and 36 times, and the median outcome reporting time is 1. Respiratory, thoracic and mediastinal outcomes included the largest number of outcomes, which includes 31 outcomes; chest imaging is reported more frequently than other outcomes. The number of outcomes in different outcome domains in protocols of western medicine clinical trials is shown in Figure 7.

DISCUSSION

This review is the first to evaluate the outcome reporting of protocols of TCM and western medicine clinical trials for treating COVID-19. The results showed variations in the outcome reporting. For outcome measurement instruments/outcome definitions and outcome measurement time, there is also heterogeneity. However, many primary investigators did not provide outcome measurement instruments/outcome definitions or outcome measurement time. It is difficult to predict results of clinical trials now. But it is obvious that these problems may result in the exclusion of some studies from systematic reviews/meta-analyses due to the heterogeneity of outcomes or outcome measurements. It is a waste.

In this review, we find that there are more than 40 duplicated outcomes between protocols of TCM and western medicine clinical trials. No matter for clinical trials of TCM or western medicine, etiological test, chest imaging, respiratory symptoms, temperature, mortality/survival and adverse events are very important. These outcomes are relevant to the prognosis of disease and safety of therapy.

Because of no specific therapy can be used in the treatment of COVID-19, it is necessary and urgent to conduct clinical trials, no matter what the interventions are. We believe that it is important to develop a COS for clinical trials of TCM and western medicine for treating COVID-19, so that the efficacy of different interventions can be compared and merged in systematic review/meta-analysis.

Outcome domain	Outcomes	Number	Defination/	Time point
		of	outcome	
		outcomes	measurement	
Mortality/survival				
	Mortality/survival	8	0	28 days, 84
				days
Physiological/clinical				
Blood and lymphatic				
system outcomes				
	Blood routine test	10	0	Not provided
	Biochemical outcomes	6	0	Not provided
	CRP	5	0	Not provided
	Coagulation outcomes	3	0	Not provided
	Erythrocyte sedimentation rate	1	0	Not provided
	High-sensitive CRP	1	0	Not provided
Cardiac outcomes				
	ECG	1	1	Not provided
	Heart function	1	0	Not provided
	Heart rate	1	0	Not provided
	Myocardial enzyme	2	0	Not provided
	Myoglobin	1	0	Not provided
	Troponin	1	0	Not provided
Gastrointestinal				
outcomes				
	Clearance time of	1	0	Not provided
	gastrointestinal symptoms			
	Remission of clinical symptoms:	4	0	Not provided
	gastrointestinal discomfort			

Table 4 Outcomes from protocols of TCM clinical trials

Outcome domain	Outcomes	Number	Defination/	Time point
		of	outcome	
		outcomes	measurement	

General outcomes

	Blood pressure	1	0	Not provided
	Clearance time of fatigue	1	0	Not provided
	Clearance time of fever	14	1	1. 8 o'clock, 12 o'clock, 16 o'clock, and 20 o'clock, 2.28 days
	Clinical symptom score	1	0	Not provided
	Propotion of patients without fatigue	9	0	Not provided
	Proportion of patients without fever	3	0	Not provided
	Remission of clinical symptoms: fever	4	0	Not provided
	Temperature	3	0	Not provided
	TCM syndromes	7	0	Not provided
	The proportion of patients without fever	1	0	Not provided
	Time to remission/disappearance of primary symptoms	1	1	Not provided
Hepatobiliary outcomes				
	Liver function	5	0	Not provided
Immune system outcomes				
	HLA-DR	1	0	Not provided
	Immunoglobulin	1	0	Not provided
	Procalcitonin	5	0	Not provided
	Rate of subjects receiving	1	1	28 days

systematic corticosteroids

Outcome domain	Outcomes	Number	Defination/	Time point
		of	outcome	Thie point
		outcomes	measurement	
Infection and				
infestation outcomes				
	Incidence of antibiotic treatment	1	0	Not provided
	Proportion of patients with negative SARS-CoV-2	6	0	at the end of the treatment, on the 28th day of treatment
	Time of SARS-CoV-2 RNA	16	2	Not provided
	turns to negative			
Renal and urinary outcomes				
	Urine routine	2	0	Not provided
	kidney function	5	0	Not provided
Psychiatric outcomes				
	Psychological outcomes	1	0	Not provided
Respiratory, thoracic and mediastinal outcomes				
	PaO2/FiO2	4	0	Not provided
	Chest imaging	12	1	Not provided
	Blood oxygen saturation	3	0	Not provided
	CURB-65	1	1	Not provided
	Clearance time of cough	4	0	Not provided
	Pulmonary function	6	0	Not provided
	Duration of mechanical ventilation	3	1	28 days
	Improvement of lung HRCT score	2	1	Not provided
	Pneumonia severity index	4	1	Not provided
	Proportion of patients without	6	0	Not provided

Outcome domain	Outcomes	Number	Defination/	Time point
		of	outcome	
		outcomes	measurement	
	cough			
	Proportion of patients without	2	0	Not provided
	sputum			
	Proportion of patients without	2	0	Not provided
	wheezing			
	Respiratory rate	1	0	Not provided
	St Georges respiratory	4	1	Not provided
	questionnaire (SGRQ)	1	1	20.1
	Time to improvement of	1	1	28 days
	abnormalities in Chest radiology			
	The incidence of dyspnea with	1	1	28 days
	low oxygen saturation level and			, , , , , , , , , , , , , , , , , , ,
	high respiratory rate			
	Time of improvement in	1	0	Not provided
	respiratory symptoms			
Functioning				
Physical functioning				
	6-minute walk test (6MWT)	4	1	Not provided
	APACHE II scores	1	1	Not provided
	Clinical outcome	1	1	14 day
	DIC	1	0	Networdded
	DIC	1	0	Not provided
	Modified Barthel Index (MBI)	4	1	Not provided
	Woulded Datuel Index (WDI)	-	1	Not provided
	Major organ function	1	0	Not provided
				L
	Incidence of medical	1	1	Not provided
	complications during			
	hospitalization			
	Incidence of multiple organ	1	0	Not provided
	dysfunction			
	Patients with complications of	1	1	28 days

2019-nCoV infection

Outcome domain	Outcomes	Number	Defination/	Time point
		of	outcome	
		outcomes	measurement	
	Recovery rate	2	0	Not provided
	SOFA score	1	1	Not provided
	Time to disease recovery	5	0	Not provided
				1
	Time to release from isolation	2	0	Not provided
	Time to Clinical Recovery	1	1	Not provided
Global quality of life				
	EQ-5D	1	1	Not provided
	SF-36	2	1	Not provided
Resource use				
Resource use				
Hospital				
	Duration of hospitalization	10	1	28 days
	Length of stay in ICU	1	0	Not provided
	Length of stay in re-o	1	0	Not provided
Need for further				
intervention				
	The time when the condition	6	3	Not provided
	becomes worse	_		
	Rate of progressing to the severe	7	1	Not provided
	stage Rate of progressing to the	10	1	Not provided
	critical stage		-	- tot provided
Adverse events/effects				
	Adverse events	9	0	Not provided

CRP: C-reactive protein; CURB-65: Confusion, Urea, Respiratory Rate and Age 65; ECG: electrocardiogram; HLA-DR: Human leukocyte antigen-DR; HRCT: chest high-resolution computed tomography; ICU: Intensive Care Unit; RNA: ribonucleic acid; SARS-CoV-2: Severe Acute Respiratory Syndrome Coronavirus 2; SOFA: Sequential Organ Failure Assessment; TCM: traditional Chinese medicine.

outcomeoutcomeoutcomeoutcomeMortality/survival362 weeks, 4 weeks, 12 weeks, 14.20 days, 28 days.Fysiological/clinicatBlood and lymphatic system outcomesBlood routine test161-At baseline, day 1, 4, 2, 1, 28.Image: System outcomes16Blood routine test16Blood routine test16Blood routine test16Blood routine test16Image: System outcomes10Image: System outcomes2Image: System outcomes10Image: System outcomes1 <td< th=""><th>Outcome domain</th><th>Outcomes</th><th>Number</th><th>Definition/</th><th>Time point</th></td<>	Outcome domain	Outcomes	Number	Definition/	Time point
Mortality/survivalMortality/survival36I2 weeks, 4 weeks, 12 weeks, 14-20 days, 28 days.Physiological/clinicalEEEBlood and lymphatic system outcomesIIAt baseline, day 1, 3, 4, 5, 7, 10, 14, 21, 28.Blood routine testI6IAt baseline, day 1, 3, 4, 5, 7, 10, 14, 21, 28.Biochemical outcomes7Not providedCRP9At Baseline, day1, 3, 5, 6, 7, 10,14, 21, 28, 90Image: CRP9At Baseline, day1, 3, 5, 6, 7, 10,14, 21, 28, 90Image: CRP1028 daysImage: CRP111Image: CRP111Image: CRP111Image: CRP111Image: CRP111Image: CRP11<			of	outcome	
Mortality/survival36I2 weeks, 4 weeks, 12 weeks, 14-20 days, 28 days.Physiological/clinicalIIIIBlood and lymphatic system outcomesIIAt baseline, day 1, 3, 4, 5, 7, 10, 14, 21, 28.Blood routine test16IAt baseline, day 1, 3, 4, 5, 7, 10, 14, 21, 28.Biochemical outcomes7VNot providedImage: Signal outcomes7Image: Signal outcomesAt Baseline, day1, 3, 5, 6, 7, 10, 14, 21, 28, 90Image: Signal outcomes7Image: Signal outcomesImage: Signal outcomesImage: Signal outcomes1028 daysImage: Signal outcomes2Image: Signal outcomesImage: Signal outcomesImage: Signal outcomes1028 daysImage: Signal outcomes102			outcomes	measurement	
Histological/clinical 12 weeks, 14-20 days, 28 days. Blood and lymphatic system outcomes Image: State outcomes Blood and lymphatic system outcomes Image: State outcomes Blood routine test Image: State outcomes CRP Image: State outcomes Image: State outcomes Image: State outcomes	Mortality/survival				
Hysiological/clinical Image: Constraint of the second of the system outcomes Image: Constraint of the second		Mortality/survival	36	1	2 weeks, 4 weeks,
Physiological/clinical Image: Second sec					12 weeks, 14-20
Blood and lymphatic system outcomes Blood routine test If At baseline, day 1,3,4,5,7,10, 1,4,21,28. Biochemical outcomes 7 Not provided CRP 9 At baseline, day 1,3,4,5,7,10, 1,4,21,28. Image: CRP 9 At baseline, day 1,3,4,5,7,10, 1,4,21,28. CRP 9 At baseline, day1, 3,5,6,7,10,14, 21,28,90 Image: CRP recovery 1 0 Coagulation outcomes 2 1 Coagulation outcomes 2 1 ES rate 10 Not provided Image: Cardiac outcomes 1 0 28 days Image: Cardiac outcomes 1 0 28 days ES rate 1 0 28 days Image: Cardiac outcomes 1 0 28 days Image: Cardiac outcomes 1 0 28 days Image: Cardiac outcomes ECG 3 1 Not provided Heart rate 6 Baseline, week 1, week 2, week 3, week 4 Week 2, week 3, week 4					days, 28 days.
system outcomes Blood routine test I 6 At baseline, day 1, 3, 4, 5, 7, 10, 1, 21, 28. Biochemical outcomes 7 Mot provided CRP 2010 28 At Baseline, day1, 3, 5, 6, 7, 10, 14, 21, 28. CRP 2010 28 At Baseline, day1, 3, 5, 6, 7, 10, 14, 21, 28, 90 Time of CRP recovery 1 0 0 28 days Cagulation outcomes 2 1 Day 1, 3, 5, 7, 10, 14, 21, 28 ES rate 1 2010 21 Day 1, 3, 5, 7, 10, 14, 21, 28 Bate of ES recovery 1 0 0 28 days Two weeks, 28 days Time of ES recovery 1 0 0 28 days Two weeks, 28 days Time of ES recovery 1 0 0 28 days ES rate 1 2010 2010 2010 2010 2010 2010 2010 2	Physiological/clinical				
Blood routine test161At baseline, day 1, 3, 4, 5, 7, 10, 14, 21, 28.Biochemical outcomes7Not providedCRP90At Baseline, day1, 3, 5, 6, 7, 10, 14, 21, 28, 90Time of CRP recovery1028 daysCoagulation outcomes21Day 1, 3, 5, 7, 10, 14, 21, 28ES rate10Not providedRate of ES recovery40Two weeks, 28 daysCardiac outcomes21028 daysCardiac outcomes31Not providedECG31Not providedHeart rate60Baseline, week 1, week 2, week 3, week 4	Blood and lymphatic				
I, 3, 4, 5, 7, 10, 14, 21, 28.Biochemical outcomes7Not providedCRP90At Baseline, dayl, 3, 5, 6, 7, 10, 14, 21, 28, 90Time of CRP recovery1028 daysCoagulation outcomes21Day 1, 3, 5, 7, 10, 14, 21, 28ES rate10Not providedRate of ES recovery40Two weeks, 28 daysTime of ES recovery1028 daysCardiac outcomes21Not providedECG31Not providedHeart rate60Baseline, week 1, week 2, week 3, week 4Myocardial enzymes20Day 0, 3, 4, 6, 7,	system outcomes				
Ideal and the second		Blood routine test	16	1	At baseline, day
Biochemical outcomes7Not providedCRP90At Baseline, day1, 3, 5, 6, 7, 10,14, 21, 28, 90Time of CRP recovery1028 daysCoagulation outcomes21Day 1, 3, 5, 7, 10, 14, 21, 28ES rate10Not providedRate of ES recovery40Two weeks, 28 daysTime of ES recovery1028 daysECG31Not providedHeart rate60Baseline, week 1, week 2, week 3, week 4Myocardial enzymes20Day 0, 3, 4, 6, 7,					1, 3, 4, 5, 7, 10,
CRP90At Baseline, dayl, 3, 5, 6, 7, 10,14, 21, 28, 90Time of CRP recovery1028 daysCoagulation outcomes21Day 1, 3, 5, 7, 10, 14, 21, 28Coagulation outcomes21Day 1, 3, 5, 7, 10, 14, 21, 28ES rate10Not providedRate of ES recovery40Two weeks, 28 daysTime of ES recovery1028 daysCardiac outcomes21028 daysECG31Not providedHeart rate60Baseline, week 1, week 2, week 3, week 4Myocardial enzymes20Day 0, 3, 4, 6, 7,					14, 21, 28.
3, 5, 6, 7, 10, 14, 21, 28, 90Time of CRP recovery1028 daysCoagulation outcomes21Day 1, 3, 5, 7, 10, 14, 21, 28ES rate10Not providedRate of ES recovery40Two weeks, 28 daysTime of ES recovery1028 daysECG31Not providedHeart rate60Baseline, week 1, week 2, week 3, week 4Myocardial enzymes20Day 0, 3, 4, 6, 7,		Biochemical outcomes	7		Not provided
3, 5, 6, 7, 10, 14, 21, 28, 90Time of CRP recovery1028 daysCoagulation outcomes21Day 1, 3, 5, 7, 10, 14, 21, 28ES rate10Not providedRate of ES recovery40Two weeks, 28 daysTime of ES recovery1028 daysECG31Not providedHeart rate60Baseline, week 1, week 2, week 3, week 4Myocardial enzymes20Day 0, 3, 4, 6, 7,					
21, 28, 90Ime of CRP recovery1028 daysCoagulation outcomes21Day 1, 3, 5, 7, 10, 14, 21, 28ES rate10Not providedRate of ES recovery40Two weeks, 28 daysIme of ES recovery1028 daysIme of ES recovery1028 daysECG31Not providedHeart rate60Baseline, week 1, week 2, week 3, week 4Myocardial enzymes20Day 0, 3, 4, 6, 7,		CRP	9	0	-
Time of CRP recovery1028 daysCoagulation outcomes21Day 1, 3, 5, 7, 10, 14, 21, 28ES rate10Not providedRate of ES recovery40Two weeks, 28 daysTime of ES recovery1028 daysCardiac outcomes1028 daysECG31Not providedHeart rate60Baseline, week 1, week 2, week 3, week 4Myocardial enzymes20Day 0, 3, 4, 6, 7,					
Coagulation outcomes21Day 1, 3, 5, 7, 10, 14, 21, 28ES rate10Not providedRate of ES recovery40Two weeks, 28 daysTime of ES recovery1028 daysCardiac outcomesECG31Not providedHeart rate60Baseline, week 1, week 2, week 3, week 4Myocardial enzymes20Day 0, 3, 4, 6, 7,				-	
14, 21, 28Image: Image:		Time of CRP recovery	1	0	28 days
ES rate10Not providedRate of ES recovery40Two weeks, 28 daysIme of ES recovery1028 daysCardiac outcomesImage: Second S		Coagulation outcomes	2	1	Day 1, 3, 5, 7, 10,
Acte of ES recovery40Two weeks, 28 daysImage: Cardiac outcomes1028 daysECG31Not providedHeart rate60Baseline, week 1, week 2, week 3, week 4Myocardial enzymes20Day 0, 3, 4, 6, 7,					14, 21, 28
daysIme of ES recovery1028 daysCardiac outcomes31Not providedECG30Baseline, week 1, week 2, week 3, week 4Image: Myocardial enzymes20Day 0, 3, 4, 6, 7,		ES rate	1	0	Not provided
daysIme of ES recovery1028 daysCardiac outcomes31Not providedECG30Baseline, week 1, week 2, week 3, week 4Image: Myocardial enzymes20Day 0, 3, 4, 6, 7,					
Time of ES recovery1028 daysCardiac outcomesECG31Not providedHeart rate60Baseline, week 1, week 2, week 3, week 4Myocardial enzymes20Day 0, 3, 4, 6, 7,		Rate of ES recovery	4	0	Two weeks, 28
Cardiac outcomes ECG 3 1 Not provided Heart rate 6 0 Baseline, week 1, week 2, week 3, week 4 Myocardial enzymes 2 0 Day 0, 3, 4, 6, 7,					days
ECG31Not providedHeart rate60Baseline, week 1, week 2, week 3, week 4Myocardial enzymes20Day 0, 3, 4, 6, 7,		Time of ES recovery	1	0	28 days
Heart rate 6 0 Baseline, week 1, week 2, week 3, week 4 Myocardial enzymes 2 0 Day 0, 3, 4, 6, 7,	Cardiac outcomes				
week 2, week 3, week 4 Myocardial enzymes 2 0 Day 0, 3, 4, 6, 7,		ECG	3	1	Not provided
week 4 Myocardial enzymes 2 0 Day 0, 3, 4, 6, 7,		Heart rate	6	0	Baseline, week 1,
Myocardial enzymes 2 0 Day 0, 3, 4, 6, 7,					week 2, week 3,
					week 4
10, 14, 28, 90		Myocardial enzymes	2	0	Day 0, 3, 4, 6, 7,
					10, 14, 28, 90

Table 5 Outcomes from protocols of western medicine clinical trials

Outcome domain	Outcomes	Number	Definition/	Time point
· · · · · · · · · · · · · · · · · · ·		of	outcome	
		outcomes	measurement	
	Mb	1	0	Day 1, 3, 5, 7, 10, 14, 21, 28
	Rate of Mb recovery	4	0	Two weeks, 28 days
	Rate of CK recovery	4	0	Two weeks, 28 days
	Time of Mb recovery	1	0	28 days
	Time of CK recovery	1	0	28 days
General outcomes				
	Abnormal time of temperature during infection	1	0	Not provided
	Antipyretic rate	2	1	14-20 days
	Blood pressure	6	0	Day 0 till day 21
	Clearance time of fever	15	0	14-20 days, up to 28 days
	Clearance time of fatigue	6	0	Not provided
	Clearance time of myalgia	2	0	14-20 days
	Proportion of patients without fatigue	6	0	Not provided
	Proportion of patients without dyspnea	5	0	14 days
	Proportion of patients without fever	14	0	Day 7, within 14 days
	Temperature	6	0	Baseline, 1 week, 2 weeks, 3 weeks, 4weeks
Hepatobiliary outcomes				
	ALT	1	0	At baseline , day 3, 6, 10, 14, 28 and 90
	Rate of ALT recovery	4	0	Two weeks, 28 days
	Time to ALT recovery	1	0	28 days

Outcome domain	Outcomes	Number	Definition/	Time point
		of	outcome	
		outcomes	measurement	
Immune system				
outcomes				
	CD4+ T celll count	1	0	At Baseline , day
				3, 6, 10, 14, 28 and 90
	CD8+ T celll count	1	0	At Baseline , day
				3, 6, 10, 14, 28
				and 90
	IL-2	1	0	Day 7, 14, 28
	IL-4	1	0	Day 7, 14, 28
	IL-6	8	0	Day 1, 3, 5, 7, 10,
				14, 21, 28
	IL-8	1	0	On the Day28
	IL-10	1	0	Day 7, 14, 28
				-
	Immunoglobulin	1	0	Not provided
	Lymphocyte subsets and	1	0	Day 1, 3, 5, 7, 10,
	complement			14, 21, 28
	Procalcitonin	4	0	Day 1, 3, 5, 7, 10,
				14, 21, 28
	Recovery time of	1	0	Not provided
	lymphocyte Time to CD4+ T cell	1	0	Not provided
	recovery	1	ř	not provided
	Time to CD8+ T cell	1	0	Not provided
	recovery			I
	ΤΝΓ-α	4	0	Day 7, 14, 28
	γ-interferon	1	0	Day 7,14, 28
Infection and				
infestation outcomes				
	Chloroquine blood	1	0	Day 1, 3, 5, 7, 10,
	concentration			14, 21, 28
	Declining speed of	1	1	Not provided
	SARS-CoV-2			
	Duration of antibiotic	1	0	Not provided
	treatment			

Outcome domain	Outcomes	Number	Definition/	Time point
		of	outcome	
		outcomes	measurement	
	Hemodiafiltration	1	0	Not provided
	Incidence of antibiotic treatment	2	0	Not provided
	Level of virus antibody in blood sample	1	0	Not provided
	Other infection	1	0	Not provided
	Proportion of patients with negative SARS-CoV-2	40	1	Day 0, 1, 2, 3, 4, 5, 7, 10, 14, 16, 21, 28
	Time of SARS-CoV-2 RNA turns to negative	23	1	At baseline, day 3, 6, 7, 10, 14, 28, 90
Metabolism and				
nutrition outcomes				
	Liquid balance	1	0	Not provided
Musculoskeletal and connective tissue outcomes				
	MRI of hip	1	1	Not provided
	CT of hip	1	1	Not provided
Renal and urinary outcomes				
	Urine routine	1	0	Not provided
	kidney function	2	1	Day 0, 1, 3, 4, 5, 7, 10, 14, 21, 28
	Incidence rate of kidney damage	1	0	Not provided
Respiratory, thoracic and mediastinal outcomes				
	Application of pulmonary surfactant	1	0	Not provided
	Blood oxygen saturation	2	0	Day 0 till day 21

Outcome domain	Outcomes	Number	Definition/	Time point
		of	outcome	
		outcomes	measurement	
	PaO2/FiO2	7	1	Day 1, 3, 5, 7, 10, 14, 21, 28
	Chest imaging	25	2	At baseline , day 3, 4, 6, 7, 10, 14,
				21, 28
	Clearance time of cough	9	0	14-20 days
	Clearance time of dyspnea	3	0	14-20 days, up to 28 days
	Duration of extracorporeal membrane oxygenation	2	0	Up to 28 days
	Duration of supplemental oxygenation	6	0	Up to 28 days
	Duration of mechanical ventilation	10	0	From Day 0 through Day 28
	Finger oxygen improvement rate	2	1	14-20 days
	Frequency of requirement for mechanical ventilation	1	0	Up to 28 days
	Frequency of requirement for supplemental oxygen	1	0	14 days, 28 days
	Frequency of respiratory progression	2	1	Up to 28 days
	Murray lung injury score	5	1	7 days, 14 days
	Oxygen intake methods	1	1	Up to 28 days
	Pneumonia severity index	2	0	Not provided
	Proportion of patients without cough	12	0	Within 14 days, up to 28 days
	Respiratory rate	6	1	Baseline, 1 week, 2 weeks, 3weeks, 4weeks
	Rate of mechanical ventilation	9	1	Day 7, 14, 15
	Time to normalization of respiratory rate	1	0	Not provided
	The duration of intubation	1	0	Not provided

Outcome domain	Outcomes	Number of	Definition/ outcome	Time point
		outcomes	measurement	
	The incidence of hypoxia	1	0	Not provided
	The lowest SpO2 during intubation	1	0	Not provided
	Time to chest imaging recovery	2	1	Two weeks
	The times of intubation	1	0	Not provided
	Time of improvement in respiratory symptoms	2	0	Not provided
	Time of using assisted breathing	2	0	Not provided
	Time to cough reported as mild	1	0	Not provided
	Time to dyspnea reported as mild	1	1	Up to 28 days
	Rate of no requiring supplemental oxygen	11	0	14 days
	Ventilator parameters	5	1	Day 10 and 28

Functioning

Physical functioning

7	7-point scale	1	1	Not provided
P	APACHE II scores	1	1	Day 10
(Complications	2	0	Not provided
	Demand for first aid measurements	1	1	On the day 28
I	Disease progression rate	4	1	14-20 days
	Incidence of multiple organ dysfunction	1	0	Not provided
I	Incidence of shock	1	0	Not provided
Ι	Lower SOFA score	2	1	7 days, 14 days

Outcome domain	Outcomes	Number	Definition/	Time point
		of	outcome	
		outcomes	measurement	
	NEWS2 score	1	1	Not provided
	Number of participants with	1	1	2 weeks
	improvement from severe			
	type to common type			
	Organ function support	1	0	Not provided
	measures			
	Organ support intensity	1	0	Not provided
	Rate of severe type of	2	0	Not provided
	disease			
	Rate of preventing mild to	1	0	Not provided
	moderate patients from			•
	shifting to severe patients			
	Rate of disease remission	5	1	Day 7, within 14
				days
	SOFA score	3	1	Day 7, 10
	Time to treatment failure	2	1	Not provided
	Time to NEWS2 of ≤ 2	1	0	Up to 28 days
	maintained for 24 hours.			
	Time to release from	1	0	Not provided
	isolation			
	Time to severe stage	2	0	Not provided
	The rate of critical stage	3	1	2 weeks
	Time to Clinical Recovery	7	4	14 days, 28 days
	This to Children Recovery	1	+	14 days, 20 days
	Time to Clinical	8	2	Up to 29 J
		δ	2	Up to 28 days
	Improvement			
Delivery of care				
	The rate of discontinuations	1	0	Not provided
	due to adverse events			pro nucu
Resource use				
Resource use				
Economic	Hospitalization costs	1	0	Not provided
Hospital				

Outcome domain	Outcomes	Number of	Definition/ outcome	Time point
		outcomes	measurement	
	Duration of hospitalization	23	0	From day 0 through day 28
	Length of stay in ICU	10	1	Day 28
	ICU free days	1	0	Up to 28 days
	Incidence of ICU admission	9	0	Day7, 14, 15, 28
	The proportion of inpatients	1	0	Within 28 days
Need for further intervention				
	The time when the condition becomes worse	5	1	Not provided
	Jaw thrust maneuver	1	0	Not provided
	Rate of progressing to the critical stage	1	1	Day 7
	Time to the critical stage	1	1	Day 7
Adverse events/effects				
	Adverse events	29	5	At baseline, day 3, 6, 10, 14, 28, 90

APACHE-II: Acute Physiology and Chronic Health Evaluation; ALT: Alanine aminotransferase; CK: Creatine Kinase; CRP: C-reactive protein; ES: Erythrocyte sedimentation; ECG: electrocardiogram; ICU: Intensive Care Unit; IL: Interleukin; Mb: Myoglobin; NEWS2: National Early Warning Score 2; RNA: ribonucleic acid; SARS-CoV-2: Severe Acute Respiratory Syndrome Coronavirus 2; SOFA: Sequential Organ Failure Assessment.

Contributors

RQ and HS contributed to the study design. XW and MZ conducted searching and extracted data from databases. RQ, CZ, JH, YH, TH contributed to the data analysis. RQ drafted the manuscript. ML, HS, CZ, JC, HS revised the manuscript. All authors read and approved the final manuscript.

Funding

This work was supported by the National High-level Personnel of Special Support Program [W02020052].

Competing interests

The authors declare that there is no conflict of interest.

Patient consent

Not required.

Data sharing statement

The data is from public database and does not include identifiable patient data.

References:

 China Health Commission of the People's Republic of China. http://www.nhc.gov.cn/xcs/yqtb/202002/67e6c59a84bd4f07b6ca4a4c5ffabb79.shtml [Accessed 25 Feb 2020].
 WHO.

https://www.who.int/docs/default-source/coronaviruse/situation-reports/20200225-sitrep-36-covid-19.pdf?sfvrsn= 2791b4e0_2 [Accessed 25 Feb 2020].

3. China Health Commission of the People's Republic of China. http://www.nhc.gov.cn/yzygj/s7653p/202002/8334a8326dd94d329df351d7da8aefc2/files/b218cfeb1bc54639af227 f922bf6b817.pdf [Accessed 25 Feb 2020].

4. Shang H, Qiu R. http://www.comet-initiative.org/Studies/Details/1507 [Accessed 20 Feb 2020].

5. Huang C. A randomized, open-label, blank-controlled trial for the efficacy and safety of lopinavir-ritonavir and interferon-alpha 2b in hospitalization patients with novel coronavirus pneumonia (COVID-19). Available: http://www.comet-initiative.org/Studies/Details/1507 [Accessed 14 Feb 2020].

6. ICMJE. Which trials registries are acceptable to the ICMJE? http://www.icmje.org/about-icmje/faqs/clinical-trials-registration/ [Accessed 14 Feb 2020].

7. Dodd S, Clarke M, Becker L, et al. A taxonomy has been developed for outcomes in medical research to help improve knowledge discovery. *J Clin Epidemiol* 2018, 96:84-92.

8. Zhong N, Song Y, Qiu H, Li Y, Liu X. A prospective comparative study for Xue-Bi-Jing injection in the treatment of novel coronavirus pneumonia (COVID-19). http://www.chictr.org.cn/showproj.aspx?proj=48768 [Accessed 14 Feb 2020].

9. Huang L. Clinical Controlled Trial for Traditional Chinese Medicine in the treatment of Novel Coronavirus Pneumonia (COVID-19). http://www.chictr.org.cn/showproj.aspx?proj=48824 [Accessed 14 Feb 2020].

10. Liang T, Wang T, Hao X, et al. Chinese Herbal medicine for Severe nevel coronavirus pneumonia (COVID-19): a Randomized Controlled Trial. http://www.chictr.org.cn/showproj.aspx?proj=48886 [Accessed 14 Feb 2020].

11. Liu Q, Miao Q, Zhang B. A randomized controlled trial of integrated TCM and Western Medicine in thetreatmentofseverenovelcoronaviruspneumonia(COVID-19).http://www.chictr.org.cn/showproj.aspx?proj=48911 [Accessed 14 Feb 2020].

12. Xia W, An C, Zhang B. A single arm study for combination of traditional Chinese and Western Medicine in the treatment of novel coronavirus pneumonia (COVID-19). http://www.chictr.org.cn/showproj.aspx?proj=48913 [Accessed 14 Feb 2020].

13. Wang Y, Li X, Zhang B. Combination of traditional Chinese medicine and western medicine in the treatment of common type novel coronavirus pneumonia (COVID-19). http://www.chictr.org.cn/showproj.aspx?proj=48904 [Accessed 14 Feb 2020].

14. Li J, Li S. A single arm study for evaluation of integrated traditional Chinese and western medicine in the treatment of novel coronavirus pneumonia (COVID-19). http://www.chictr.org.cn/showproj.aspx?proj=48884 [Accessed 14 Feb 2020].

15. Zhong N, Zhang B, Li J, et al. A randomized, open-label, blank-controlled trial for Lian-Hua Qing-Wen Capsule/Granule in the treatment of novel coronavirus pneumonia (COVID-19).

http://www.chictr.org.cn/showproj.aspx?proj=48889 [Accessed 14 Feb 2020].

16. Yang Z, Wen M. A Real World Study for the Efficacy and Safety of Large Dose Tanreqing Injection in theTreatmentofPatientswithNovelCoronavirusPneumonia(COVID-19).http://www.chictr.org.cn/showproj.aspx?proj=48881[Accessed 14 Feb 2020].

17. Zhang J. Traditional Chinese Medicine for Pulmonary Fibrosis, Pulmonary Function and Quality of Life in Patients With Novel Coronavirus Pneumonia (COVID-19) in Convalescent Period: a Randomized Controlled Trial. http://www.chictr.org.cn/showproj.aspx?proj=48931 [Accessed 14 Feb 2020].

18. Zheng C. The effect of shadowboxing for pulmonary function and quality of life in patients with novel coronavirus pneumonia (COVID-19) in rehabilitation period. http://www.chictr.org.cn/showproj.aspx?proj=48930 [Accessed 14 Feb 2020].

19. Xia W. The effect of pulmonary rehabilitation for pulmonary function and quality of life in patients with
novel coronavirus pneumonia (COVID-19) in rehabilitation period.http://www.chictr.org.cn/showproj.aspx?proj=48929 [Accessed 14 Feb 2020].

20. Xia W. A randomized controlled trial for integrated traditional Chinese medicine and western medicine in the Treatment of Common Type Novel Coronavirus Pneumonia (COVID-19). http://www.chictr.org.cn/showproj.aspx?proj=48927 [Accessed 14 Feb 2020].

21. Wen C. Chinese medicine prevention and treatment program for novel coronavirus pneumonia (COVID-19): a perspective, double-blind, placebo, randomised controlled trial. http://www.chictr.org.cn/showproj.aspx?proj=48860 [Accessed 14 Feb 2020].

22. Xie C. Recommendations of Integrated Traditional Chinese and Western Medicine for Novel Coronavirus Pneumonia (COVID-19). http://www.chictr.org.cn/showproj.aspx?proj=49014 [Accessed 14 Feb 2020].

23. Xie C. Recommendations of Integrated Traditional Chinese and Western Medicine for Diagnosis and Treatment of Novel Coronavirus Pneumonia (COVID-19) in Sichuan Province. http://www.chictr.org.cn/showproj.aspx?proj=48792 [Accessed 14 Feb 2020].

24. Wen C. Chinese medicine prevention and treatment program for novel coronavirus pneumonia (COVID-19): a perspective, sing-arm trial. http://www.chictr.org.cn/showproj.aspx?proj=49080 [Accessed 14 Feb 2020].

25. Liu Q. An open, prospective, multicenter clinical study for the efficacy and safety of Reduning injection in the treatment of ovel coronavirus pneumonia (COVID-19). http://www.chictr.org.cn/showproj.aspx?proj=49104 [Accessed 14 Feb 2020].

26. Wang D, Zhao J. A randomized, open-label, blank-controlled, multicenter trial for Shuang-Huang-Lian oral solution in the treatment of ovel coronavirus pneumonia (COVID-19). http://www.chictr.org.cn/showproj.aspx?proj=49051 [Accessed 14 Feb 2020].

27. Zhang Z. An observational study for Xin-Guan-1 formula in the treatment of novel coronavirus pneumonia (COVID-19). http://www.chictr.org.cn/showproj.aspx?proj=49127 [Accessed 14 Feb 2020].

28. Xiao X. Treatment and Prevention of Traditional Chinese Medicines (TCMs) on 2019-nCoV Infection.

29. Zhang N. Effect evaluation and prognosis of Chinese medicine based on Novel Coronavirus Pneumonia (COVID-19). http://www.chictr.org.cn/showproj.aspx?proj=49287 [Accessed 14 Feb 2020].

30. Mao W. Clinical Study for Traditional Chinese Medicine in the Prevention and Treatment of Novel Coronavirus Pneumonia (COVID-19). http://www.chictr.org.cn/showproj.aspx?proj=49354 [Accessed 14 Feb 2020].

31. Liu D. A randomized, open, parallel-controlled clinical trial on the efficacy and safety of Jingyebaidugranulesintreatingnovelcoronaviruspneumonia(COVID-19).http://www.chictr.org.cn/showproj.aspx?proj=49301[Accessed 14 Feb 2020].

32. Huang L, Li Z. The efficacy of traditional chinese medicine on Novel Coronavirus Pneumonia (COVID-19)

patients treated in square cabin hospital: a prospective, randomized controlled trial. http://www.chictr.org.cn/showproj.aspx?proj=49408 [Accessed 14 Feb 2020].

33. Lv D. Babaodan Capsule used for the adjuvant treatment of Severe novel coronavirus pneumonia (COVID-19). http://www.chictr.org.cn/showproj.aspx?proj=49415 [Accessed 14 Feb 2020].

34. Huang T, Fang B, Feng J, et al. A multicenter, randomized, controlled trial for integrated chinese and western medicine in the treatment of novel coronavirus pneumonia (COVID-19) based on the 'Truncated Torsion' strategy. p://www.chictr.org.cn/showproj.aspx?proj=49380 [Accessed 14 Feb 2020].

35. Zhang W. Clinical Study for Traditional Chinese Medicine Combined With Western Medicine in Treatment of Novel Coronavirus Pneumonia (COVID-19). http://www.chictr.org.cn/showproj.aspx?proj=49422 [Accessed 14 Feb 2020].

36. Zheng X. A multicenter, randomized, open, controlled trial for the efficacy and safety of Shen-Qi Fu-Zheng injection in the treatment of novel coronavirus pneumonia (COVID-19). http://www.chictr.org.cn/showproj.aspx?proj=49220 [Accessed 14 Feb 2020].

37. Zheng X. A multicenter, randomized, open and controlled trial for the efficacy and safety of Kang-Bing-Du granules in the treatment of novel coronavirus pneumonia (COVID-19). http://www.chictr.org.cn/showproj.aspx?proj=49138 [Accessed 14 Feb 2020].

38. Zhang Y, Shang J. Traditional Chinese medicine cooperative therapy for patients with novel coronavirus pneumonia (COVID-19): a randomized controlled trial. http://www.chictr.org.cn/showproj.aspx?proj=49452 [Accessed 14 Feb 2020].

39. Wang L. Clinical study for the integration of traditional Chinese and western medicine in the treatment of novel coronavirus pneumonia (COVID-19). http://www.chictr.org.cn/showproj.aspx?proj=49453 [Accessed 14 Feb 2020].

40. Lu H, Chen X. Clinical Trial for Tanreqing Capsules in the Treatment of Novel Coronavirus Pneumonia (COVID-19). http://www.chictr.org.cn/showproj.aspx?proj=49425 [Accessed 14 Feb 2020].

41. Zhai X. Clinical Trial for Integrated Chinese and Western Medicine in the Treatment of Children with Novel Coronavirus Pneumonia (COVID-19). http://www.chictr.org.cn/showproj.aspx?proj=49387 [Accessed 14 Feb 2020].

42. Chen Y. Adjunctive Corticosteroid Therapy for Patients with Severe Novel Coronavirus Pneumonia (COVID-19): a Randomized Controlled Trial . http://www.chictr.org.cn/showproj.aspx?proj=48777 [Accessed 14 Feb 2020].

43. Zhao D. Clinical study for the remedy of M1 macrophages target in the treatment of novel coronavirus pneumonia (COVID-19) . http://www.chictr.org.cn/showproj.aspx?proj=48907 [Accessed 14 Feb 2020].

44. Jiang H. A real-world study for lopinavir/ritonavir (LPV/r) and emtritabine (FTC) / Tenofovir alafenamide Fumarate tablets (TAF) regimen in the treatment of novel coronavirus pneumonia (COVID-19) .

http://www.chictr.org.cn/showproj.aspx?proj=48919 [Accessed 14 Feb 2020].

45. Jiang S. Study for the efficacy of chloroquine in patients with novel coronavirus pneumonia (COVID-19). http://www.chictr.org.cn/showproj.aspx?proj=48968 [Accessed 14 Feb 2020].

46. Wang X, Ke H. A randomised, open, controlled trial for darunavir/cobicistat or Lopinavir/ritonavir combined with thymosin a1 in the treatment of novel coronavirus pneumonia (COVID-19) .

http://www.chictr.org.cn/showproj.aspx?proj=48992 [Accessed 14 Feb 2020].

47. Zhao J. A randomized, open-label study to evaluate the efficacy and safety of Lopinavir-Ritonavir in patients with mild novel coronavirus pneumonia (COVID-19) . http://www.chictr.org.cn/showproj.aspx?proj=48991 [Accessed 14 Feb 2020].

48. Gong G. A randomized, open label, parallel controlled trial for evaluating the efficacy of recombinant

cytokine gene-derived protein injection in eliminating novel coronavirus in patients with novel coronavirus pneumonia (COVID-19) . http://www.chictr.org.cn/showproj.aspx?proj=48809 [Accessed 14 Feb 2020].

49. Qiu Y. Randomized, open-label, controlled trial for evaluating of the efficacy and safety of Baloxavir Marboxil, Favipiravir, and Lopinavir-Ritonavir in the treatment of novel coronavirus pneumonia (COVID-19) patients .http://www.chictr.org.cn/showproj.aspx?proj=49015 [Accessed 14 Feb 2020].

50. Zhang Z. Therapeutic effect of hydroxychloroquine on novel coronavirus pneumonia (COVID-19)

http://www.chictr.org.cn/showproj.aspx?proj=48880 [Accessed 14 Feb 2020].

51. Lv Q. A multicenter, randomized, open-label, positive-controlled trial for the efficacy and safety of recombinant cytokine gene-derived protein injection combined with abidole, lopinavir/litonavir in the treatment of novel coronavirus pneumonia (COVID-19) patients . http://www.chictr.org.cn/showproj.aspx?proj=49065 [Accessed 14 Feb 2020].

52. Zhou J. A prospective, single-blind, randomized controlled trial for Ruxolitinib combined with mesenchymal stem cell infusion in the treatment of patients with severe novel coronavirus pneumonia (COVID-19) .

http://www.chictr.org.cn/showproj.aspx?proj=49088 [Accessed 14 Feb 2020].

53. Qiu Y. A Randomized, Open-Label, Multi-Centre Clinical Trial Evaluating and Comparing the Safety and Efficiency of ASC09/Ritonavir and Lopinavir/Ritonavir for Confirmed Cases of Novel Coronavirus Pneumonia (COVID-19) . http://www.chictr.org.cn/showproj.aspx?proj=49075 [Accessed 14 Feb 2020].

54. Liu Y. Clinical study for safety and efficacy of Favipiravir in the treatment of novel coronavirus pneumonia (COVID-19) . http://www.chictr.org.cn/showproj.aspx?proj=49042 [Accessed 14 Feb 2020].

55. Chen Y. Comparison of efficacy and safety of three antiviral regimens in patients with mild to moderate novel coronavirus pneumonia (COVID-19): a randomized controlled trial. http://www.chictr.org.cn/showproj.aspx?proj=48782 [Accessed 14 Feb 2020].

56. Shan H. A prospective, open-label, multiple-center study for the efficacy of chloroquine phosphate in patients with novel coronavirus pneumonia (COVID-19) . http://www.chictr.org.cn/showproj.aspx?proj=49145 [Accessed 14 Feb 2020].

57. Pei B. Safety and efficacy of umbilical cord blood mononuclear cells in the treatment of severe and critically novel coronavirus pneumonia(COVID-19): a randomized controlled clinical trial. http://www.chictr.org.cn/showproj.aspx?proj=41760 [Accessed 14 Feb 2020].

58. Pei B. Safety and efficacy of umbilical cord blood mononuclear cells conditioned medium in the treatment of severe and critically novel coronavirus pneumonia (COVID-19): a randomized controlled trial. http://www.chictr.org.cn/showproj.aspx?proj=49062 [Accessed 14 Feb 2020].

59. Qiu Y. A randomized controlled trial for the efficacy and safety of Baloxavir Marboxil, Favipiravir tablets in novel coronavirus pneumonia (COVID-19) patients who are still positive on virus detection under the current antiviral therapy. http://www.chictr.org.cn/showproj.aspx?proj=49013 [Accessed 14 Feb 2020].

60. Hu B, Li W. Efficacy and safety of aerosol inhalation of vMIP in the treatment of novel coronavirus pneumonia (COVID-19): a single arm clinical trial. http://www.chictr.org.cn/showproj.aspx?proj=49215 [Accessed 14 Feb 2020].

61. Liu L. Multicenter randomized controlled trial for novel recombinant high-efficiency compound interferon in the treatment of novel coronavirus pneumonia (COVID-19). http://www.chictr.org.cn/showproj.aspx?proj=49224 [Accessed 14 Feb 2020].

62. Li L, Xu X, Xiang C. Clinical Study for Human Menstrual Blood-Derived Stem Cells in the Treatment of Acute Novel Coronavirus Pneumonia (COVID-19). http://www.chictr.org.cn/showproj.aspx?proj=49146 [Accessed 14 Feb 2020].

63. Wu C. Nasal high-fow preoxygenation assisted fibre-optic bronchoscope intubation in patients with critical

novel coronavirus pneumonia (COVID-19) . http://www.chictr.org.cn/showproj.aspx?proj=49074 [Accessed 14 Feb 2020].

64. Du R. A randomized, open-label study to evaluate the efficacy and safety of low-dose corticosteroids in hospitalized patients with novel coronavirus pneumonia (COVID-19). http://www.chictr.org.cn/showproj.aspx?proj=49086 [Accessed 14 Feb 2020].

65. Qu J. Clinical study of arbidol hydrochloride tablets in the treatment of novel coronavirus pneumonia (COVID-19). http://www.chictr.org.cn/showproj.aspx?proj=49165 [Accessed 14 Feb 2020].

66. Unclear. Glucocorticoid Therapy for Critically Ill Patients With Severe Acute Respiratory Infections Caused by Noval Coronovirus 2019-nCoV: a Prospective, Randomized Controlled Trial. https://clinicaltrials.gov/ct2/show/record/NCT04244591 [Accessed 14 Feb 2020].

67. Lu H. Efficacy and Safety of Darunavir and Cobicistat for Treatment of Pneumonia Caused by 2019-nCoV (DACO-nCoV) . https://clinicaltrials.gov/ct2/show/NCT04252274?cond=nCoV&draw=1&rank=6 [Accessed 14 Feb 2020].

68. Qin N. A Prospective, Randomized Controlled Clinical Study of Interferon Atomization in the 2019-nCoV Pneumonia. https://clinicaltrials.gov/ct2/show/NCT04254874?cond=nCoV&draw=2&rank=3 [Accessed 14 Feb 2020].

69. Qin N. A Prospective,Randomized Controlled Clinical Study of Antiviral Therapy in the 2019-nCoV Pneumonia. https://clinicaltrials.gov/ct2/show/NCT04255017?cond=nCoV&draw=2&rank=2 [Accessed 14 Feb 2020].

70. Cao B. Mild/Moderate 2019-nCoV Remdesivir RCT. https://clinicaltrials.gov/ct2/show/NCT04252664?cond =nCoV&draw=2&rank=1 [Accessed 14 Feb 2020].

71. Cao B. Severe 2019-nCoV Remdesivir RCT. https://clinicaltrials.gov/ct2/show/NCT04257656?cond=nCoV &draw=2&rank=7 [Accessed 14 Feb 2020].

72. Qu J. Clinical Study of Arbidol Hydrochloride Tablets in the Treatment of Pneumonia Caused by Novel Coronavirus. https://clinicaltrials.gov/ct2/show/NCT04260594?cond=nCoV&draw=2&rank=6 [Accessed 14 Feb 2020].

73. Qin N. A Randomized,Open,Controlled Clinical Study to Evaluate the Efficacy of ASC09F and Ritonavir for 2019-nCoV Pneumonia. https://clinicaltrials.gov/ct2/show/NCT04261270?cond=nCoV&draw=2&rank=5 [Accessed 14 Feb 2020].

74. Li T. The Efficacy of Intravenous Immunoglobulin Therapy for Severe 2019-nCoV Infected Pneumonia . https://clinicaltrials.gov/ct2/show/NCT04261426?cond=nCoV&draw=2&rank=2 [Accessed 14 Feb 2020].

75. Lu H. Efficacy and Safety of Hydroxychloroquine for Treatment of Pneumonia Caused by 2019-nCoV (HC-nCoV). https://clinicaltrials.gov/ct2/show/NCT04261517?cond=nCoV&draw=3&rank=13 [Accessed 14 Feb 2020].

76. Zhang Z. Efficacy of therapeutic effects of hydroxycholoroquine in novel coronavirus pneumonia

(COVID-19) patients(randomized open-label control clinical trial).

http://www.chictr.org.cn/showproj.aspx?proj=49317 [Accessed 14 Feb 2020].

77. Xia J. Efficacy of Chloroquine and Lopinavir/ Ritonavir in mild/general novel coronavirus (CoVID-19) infections: a prospective, open-label, multicenter randomized controlled clinical study. http://www.chictr.org.cn/showproj.aspx?proj=49263 [Accessed 14 Feb 2020].

78. Ning Q, Han M. A randomized, parallel controlled trial for the efficacy and safety of Sodium Aescinate Injection in the treatment of patients with pneumonia (COVID-19). http://www.chictr.org.cn/showproj.aspx?proj=49297 [Accessed 14 Feb 2020].

79. Qin N. The Efficacy of Different Hormone Doses in 2019-nCoV Severe Pneumonia. https://clinicaltrials.gov/ct2/show/NCT04263402?id=NCT04263402&draw=2&rank=1 [Accessed 14 Feb 2020].

80. Qiu Y. Evaluating and Comparing the Safety and Efficiency of ASC09/Ritonavir and Lopinavir/Ritonavir for Novel Coronavirus Infection .

https://clinicaltrials.gov/ct2/show/NCT04261907?id=NCT04261907&draw=2&rank

=1 [Accessed 14 Feb 2020].

 Li L. The Efficacy of Lopinavir Plus Ritonavir and Arbidol Against Novel Coronavirus Infection (ELACOI). https://clinicaltrials.gov/ct2/show/NCT04252885?id=NCT04252885&draw=2&rank=1 [Accessed 14 Feb 2020].
 Shi L, Wang F. Patients Infected With 2019 Novel Coronavirus.

https://clinicaltrials.gov/ct2/show/NCT04252118?id=NCT04252118&draw=2&rank=1 [Accessed 14 Feb 2020]. 83. Zhang F. Washed Microbiota Transplantation for Patients With 2019-nCoV Infection. https://clinicaltrials.gov/ct2/show/NCT04251767?cond=%E2%80%9C2019-nCoV+OR+Novel+Coronavirus+OR+ New+Coronavirus+OR+NCP+OR+Novel+Coronavirus+Pneumonia+OR+COVID-19+OR+SARS-CoV-2+OR+ Wuhan+pneumonia%E2%80%9D&draw=2&rank=10 [Accessed 14 Feb 2020].

84. Peng Z. Vitamin C Infusion for the Treatment of Severe 2019-nCoV Infected Pneumonia. https://clinicaltrials.gov/ct2/show/NCT04264533?cond=%E2%80%9C2019-nCoV+OR+Novel+Coronavirus+OR+ New+Coronavirus+OR+NCP+OR+Novel+Coronavirus+Pneumonia+OR+COVID-19+OR+SARS-CoV-2+OR+ Wuhan+pneumonia%E2%80%9D&draw=2&rank=12 [Accessed 14 Feb 2020].

85. Chen X. Treatment of Acute Severe 2019-nCoV Pneumonia With Immunoglobulin From Cured Patients . https://clinicaltrials.gov/ct2/show/NCT04264858?cond=2019-nCoV+OR+Novel+Coronavirus+OR+New+

Coronavirus+OR+NCP+OR+Novel+Coronavirus+Pneumonia+OR+COVID-19+OR+SARS-CoV-2+OR+Wuhan+pneumonia&draw=2&rank=13 [Accessed 14 Feb 2020].

86. Zhang Z. Clinical study of nebulized Xiyanping injection in the treatment of novel coronavirus pneumonia (COVID-19). http://www.chictr.org.cn/showproj.aspx?proj=49222 [Accessed 14 Feb 2020].

87. Liu Z. Convalescent plasma for the treatment of severe novel coronavirus pneumonia (COVID-19): a prospective randomized controlled trial. http://www.chictr.org.cn/showproj.aspx?proj=49081 [Accessed 14 Feb 2020].

88. Kang Y. Cohort Study of Novel Coronavirus Pneumonia (COVID-19) Critical Ill Patients . http://www.chictr.org.cn/showproj.aspx?proj=49295 [Accessed 14 Feb 2020].

89. Hu P. A multicenter, randomized, open label, controlled trial for the efficacy and safety of ASC09/ Ritonavir compound tablets and Lopinavir/ Ritonavir (Kaletra) and Arbidol tablets in the treatm ent of novel coronavirus pneumonia (COVID-19). http://www.chictr.org.cn/showproj.aspx?proj=49352 [Accessed 14 Feb 2020].

90. Mao H. A study for the efficacy of hydroxychloroquine for mild and moderate COVID-19 infectious diseases . http://www.chictr.org.cn/showproj.aspx?proj=49369 [Accessed 14 Feb 2020].

91. Huang W. Clinical study on the safety and effectiveness of Hydroxychloroquine Sulfate tablets in the treatment of patients with novel coronavirus pneumonia (COVID-19). http://www.chictr.org.cn/showproj.aspx?proj=49400 [Accessed 14 Feb 2020].

92. Huang W. Clinical study for the effect and safety of hydroxychloroquine sulfate tablets in the treatment of patients with severe novel coronavirus pneumonia (COVID-19). http://www.chictr.org.cn/showproj.aspx?proj=49404 [Accessed 14 Feb 2020].

93. Xu X. A multicenter, randomized controlled trial for the efficacy and safety of tocilizumab in the treatment of new coronavirus pneumonia (COVID-19). http://www.chictr.org.cn/showproj.aspx?proj=49409 [Accessed 14 Feb 2020].

94. Lin J. A randomized, open, controlled trial for diammonium glycyrrhizinate enteric-coated capsules

combined with vitamin C tablets in the treatment of common novel coronavirus pneumonia (COVID-19) in the basic of clinical standard antiviral treatment to evaluate the safety and efficiency.

http://www.chictr.org.cn/showproj.aspx?proj=49

131 [Accessed 14 Feb 2020].

95. Huang X. A randomized, open-label, blank-controlled, multicenter trial for Polyinosinic-Polycytidylic Acid Injection in the treatment of novel coronavirus pneumonia (COVID-19). http://www.chictr.org.cn/showproj.aspx?proj=49342 [Accessed 14 Feb 2020].

96. Wu W. Clinical Application of ECMO in the Treatment of Patients with Very Serious Respiratory Failure due to novel Coronavirus Pneumonia (COVID-19). http://www.chictr.org.cn/showproj.aspx?proj=49178 [Accessed 14 Feb 2020].

97. Xia J. Immunomodulatory Therapy for Severe Novel Coronavirus Pneumonia (COVID-19). http://www.chictr.org.cn/showproj.aspx?proj=49161 [Accessed 14 Feb 2020].

98. Xu C. Clinical Study for Anti-aging Active Freeze-dried Powder Granules in the Treatment of Acute Novel Coronavirus Pneumonia (COVID-19). http://www.chictr.org.cn/showproj.aspx?proj=49355 [Accessed 14 Feb 2020].

99. Xu C. Clinical Study for Umbilical Cord Blood Mononuclear Cells in the Treatment of Acute Novel Coronavirus Pneumonia (COVID-19) . http://www.chictr.org.cn/showproj.aspx?proj=49374 [Accessed 14 Feb 2020].

100. Xu C. Clinical Study for Cord Blood Mesenchymal Stem Cells in the Treatment of Acute Novel Coronavirus
 Pneumonia (COVID-19) . http://www.chictr.org.cn/showproj.aspx?proj=49389 [Accessed 14 Feb 2020].

 101. Xu C. Clinical Study of Cord Blood NK Cells Combined with Cord Blood Mesenchymal Stem Cells in the

 Treatment
 of
 Acute
 Novel
 Coronavirus
 Pneumonia
 (COVID-19).

 http://www.chictr.org.cn/showproj.aspx?proj=49384 [Accessed 14 Feb 2020].

102. Xie J. Immunoregulatory Therapy for 2019-nCoV. https://clinicaltrials.gov/ct2/show/NCT04268537?cond

= % 222019 - nCoV% 22 + OR + % 22 Novel + Coronavirus% 22 + OR + % 22 New + Coronavirus% 22 + OR + % 22 SARS - CoV + % 22 New + Coronavirus% 22 + OR + % 22 Now + Coronavirus% 22 + OR + % 22 New + Coronavirus% 22 + OR + % 22 New + Coronavirus% 22 + OR + % 22 New + Coronavirus% 22 + OR + % 22 New + Coronavirus% 22 + OR + % 22 New + Coronavirus% 22 + OR + % 22 New + Coronavirus% 22 + OR + % 22 New + Coronavirus% 22 + OR + % 22 New + Coronavirus% 22 + OR + % 22 New + Coronavirus% 22 + OR + % 22 New + Coronavirus% 22 + OR + % 22 New + Coronavirus% 22 + OR + % 22

2%22OR+%22SARI%22OR+%22NCP%22+OR+%22Novel+Coronavirus+Pneumonia%22+OR+%22COVID-19 %22++OR+%22Wuhan+pneumonia%22&draw=2&ra [Accessed 14 Feb 2020].

 103. Peng Z. Umbilical Cord(UC)-Derived Mesenchymal Stem Cells(MSCs) Treatment for the 2019-novel

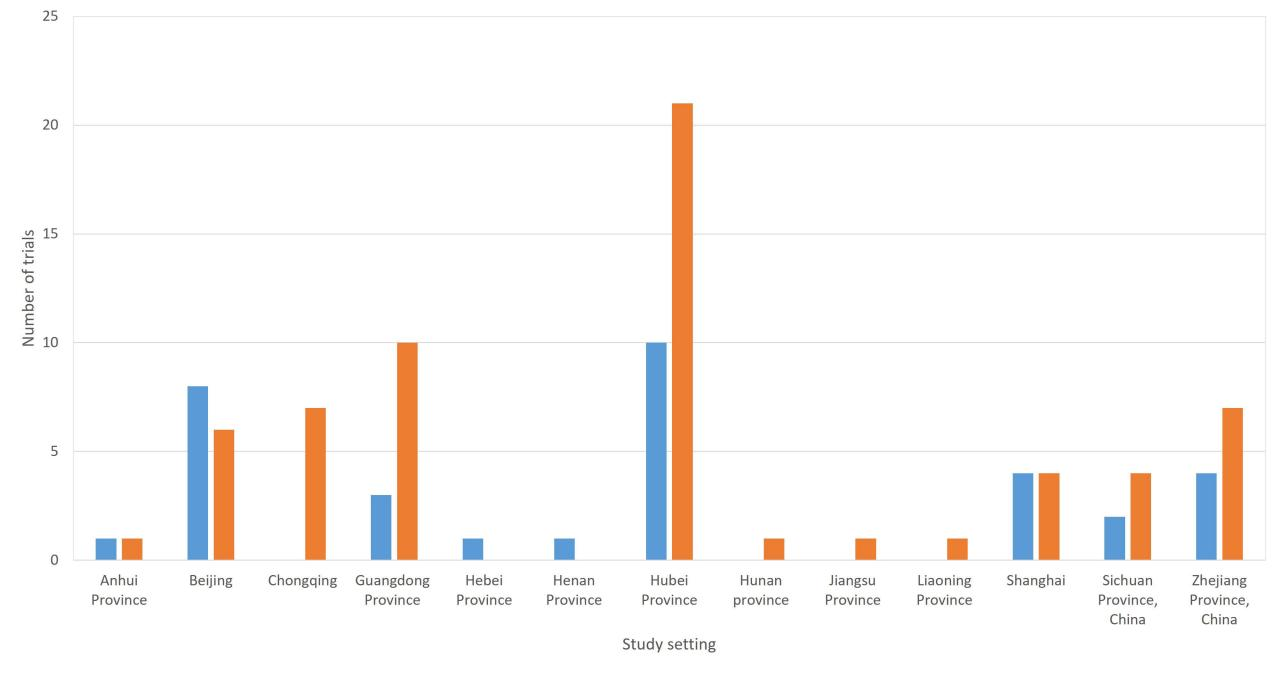
 Coronavirus(nCOV)

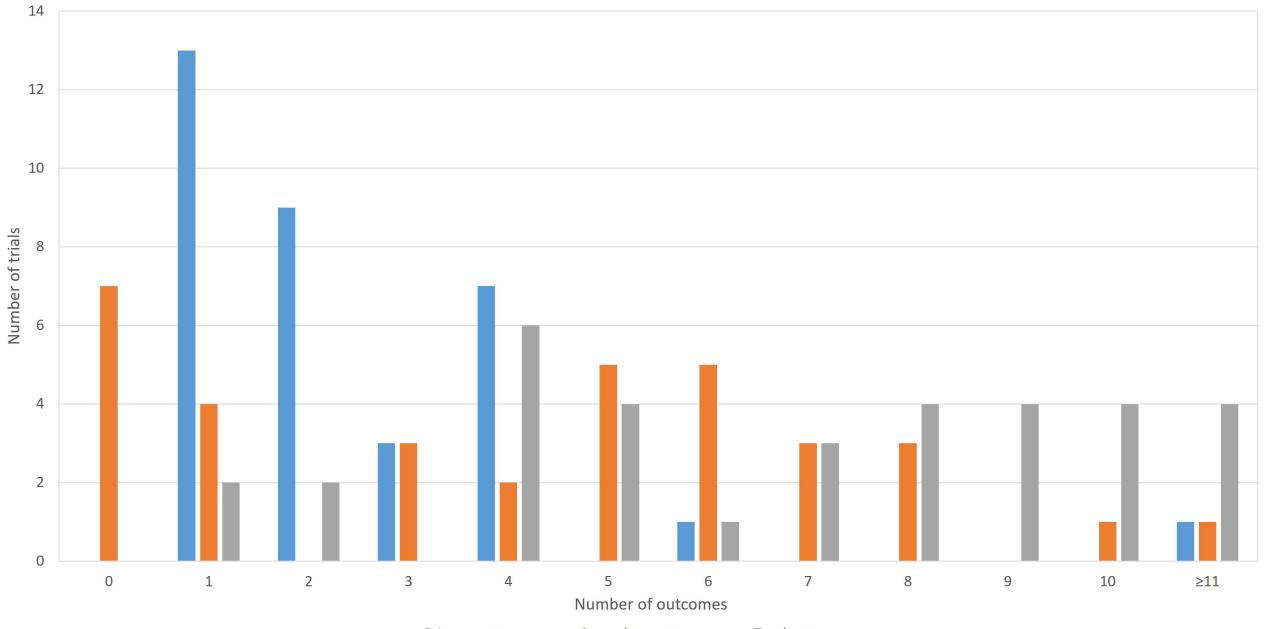
 Pneumonia.

https://clinicaltrials.gov/ct2/show/NCT04269525?cond=%222019-nCoV%22+OR+%22Novel+Coronavirus%22+OR+%22New+Coronavirus%22+OR+%22SARS-CoV-2%22OR+

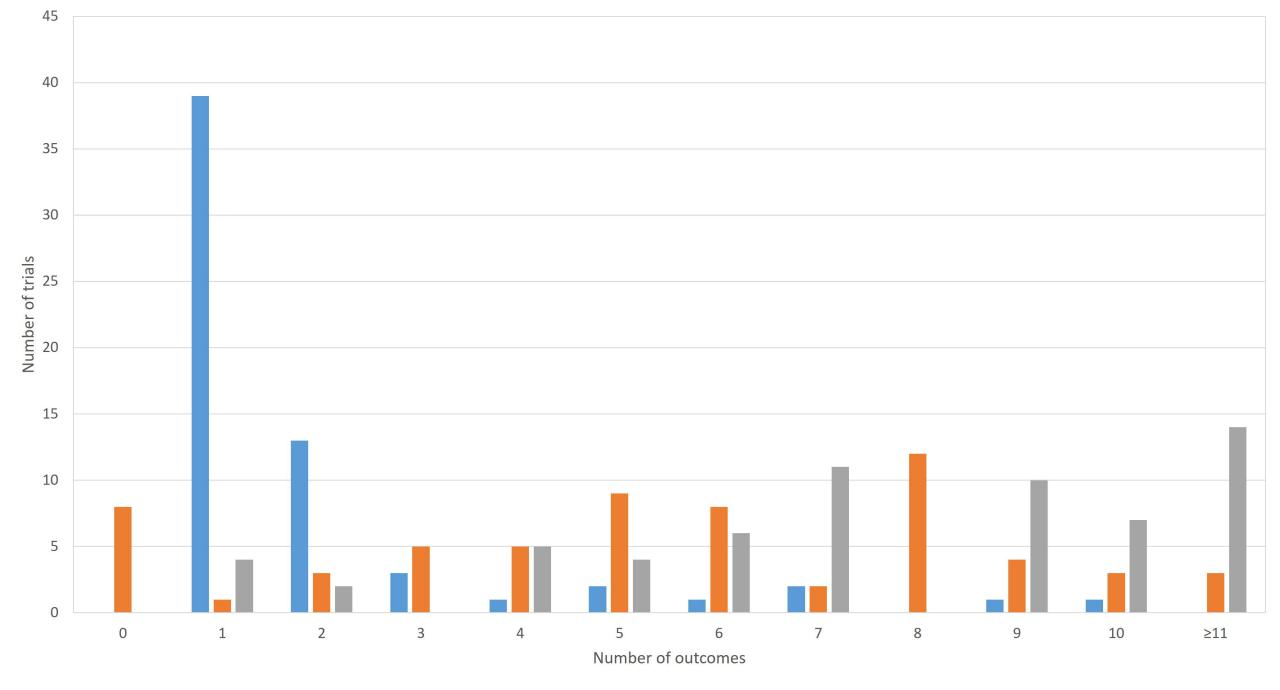
%22SARI%22OR+%22NCP%22+OR+%22Novel+Coronavirus+Pneumonia%22+OR+%22COVID-19%22++OR +%22Wuhan+pneumonia%22&draw=3&ra [Accessed 14 Feb 2020]. Figure 1. The distribution of clinical trials

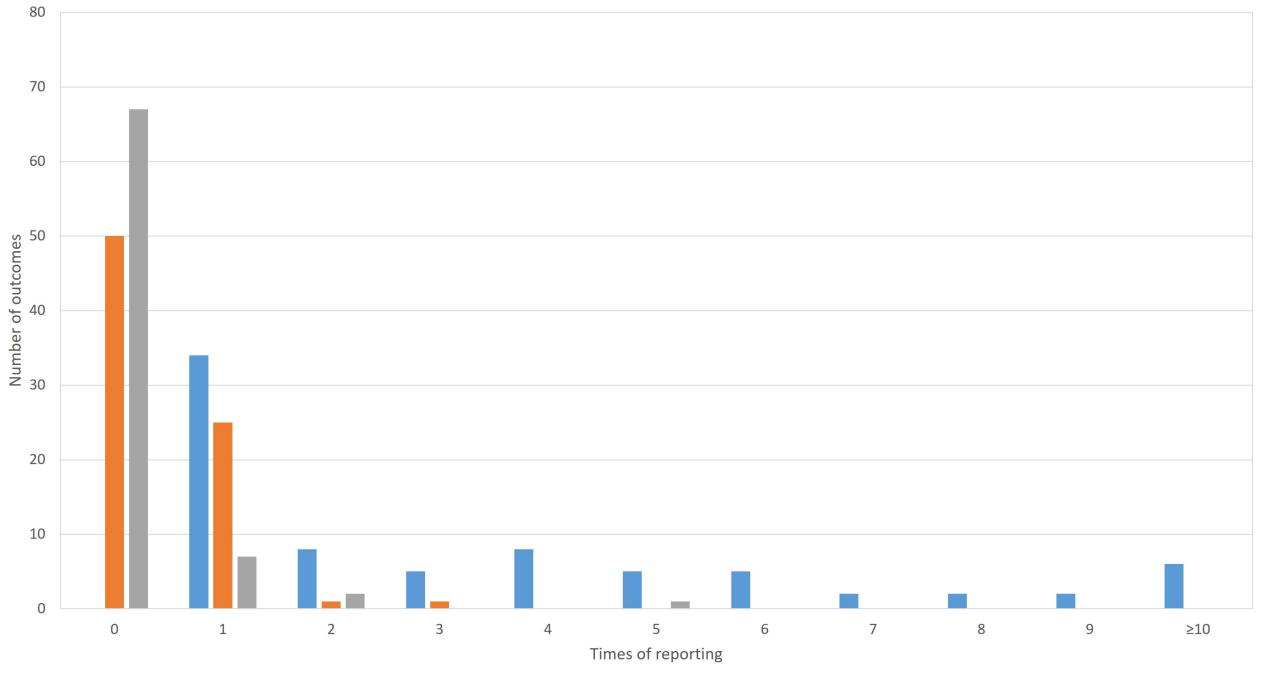
- Figure 2. The number of outcomes in protocols of TCM clinical trials
- Figure 3. The number of outcomes in protocols of western medicine clinical trials
- Figure 4.The summary of outcome reporting for protocols of TCM clinical trials
- Figure 5. The number of outcomes in different outcome domains in protocols of TCM clinical trials
- Figure 6. The summary of outcome reporting for protoclas of western medicine clinical trials
- Figure 7. The number of outcomes in different outcome domains in protocols of western medicine clinical trials

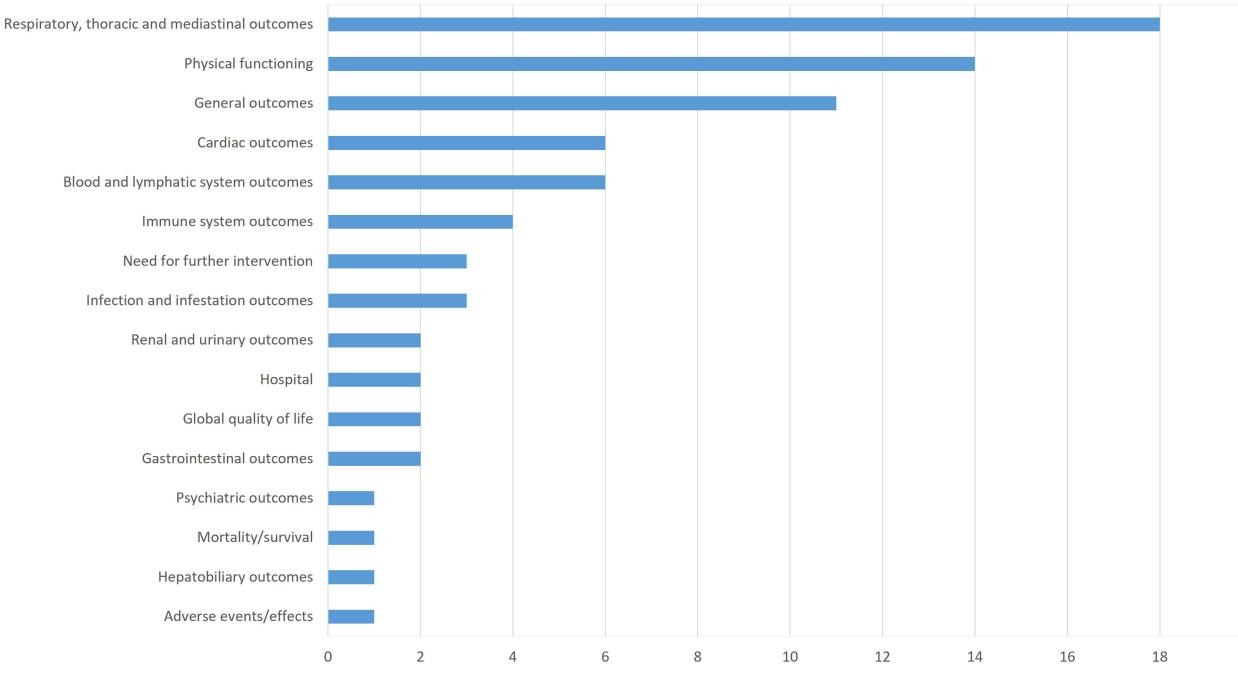




Primary outcomes
Secondary outcomes
Total outcomes

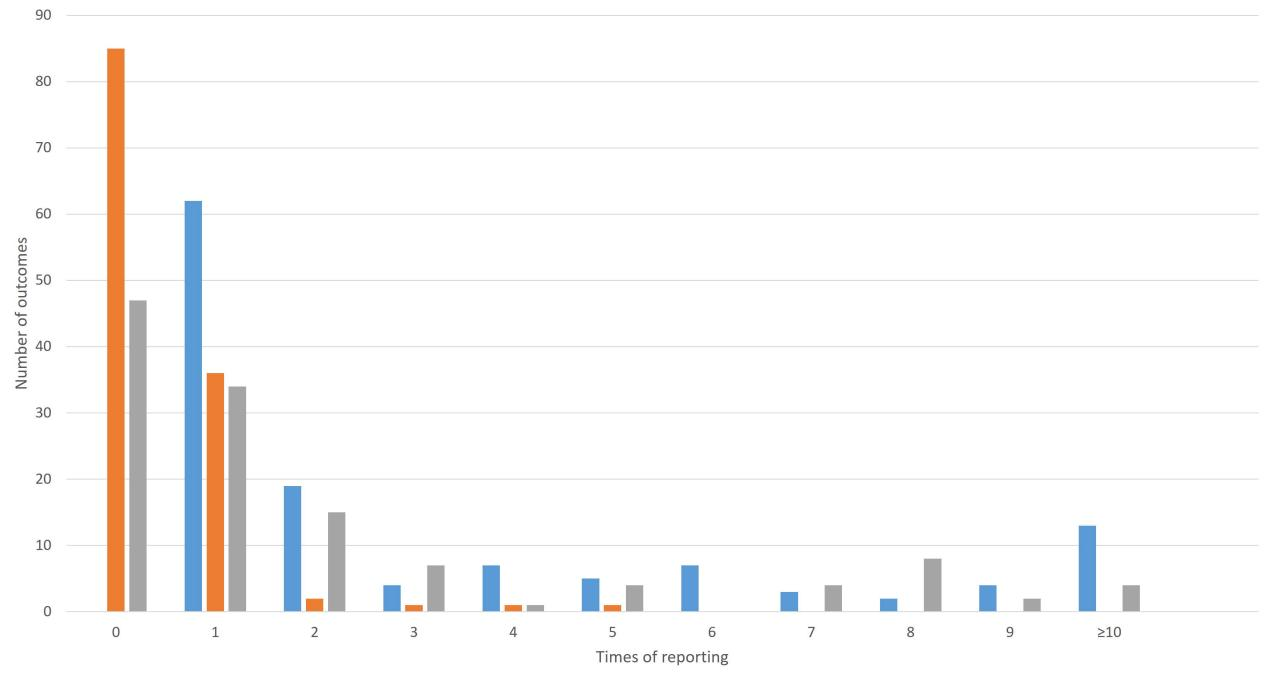




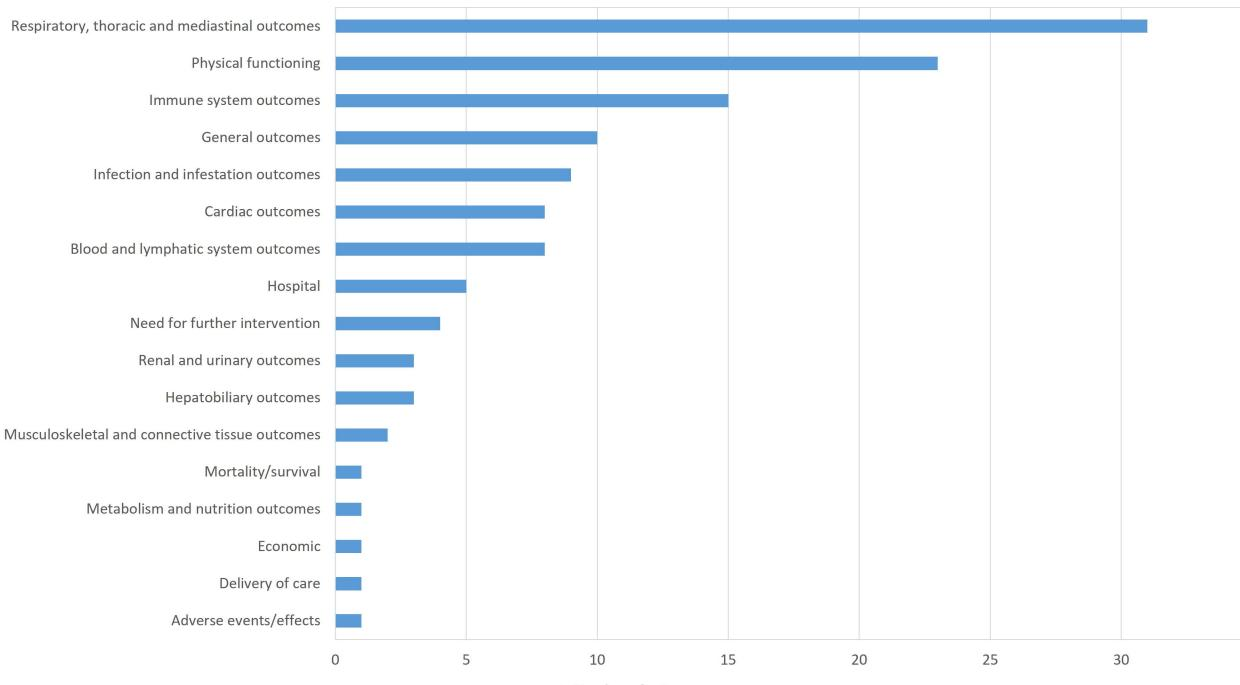


Number of outcomes

20



Number of outcomes reporting
Number of defination/ outcome measurement
Number of measurement time



Number of outcomes