1 Reducing the equity gap in under-5 mortality through an innovative community health program in

2 Ethiopia: An implementation research study

- 3 Laura Drown^{1*}, Alemayehu Amberbir^{2*¥}, Alula M. Teklu³, Meseret Zelalem⁴, Abreham Tariku⁴, Yared
- 4 Tadesse⁴, Solomon Gebeyehu⁴, Yirdachew Semu⁴, Jovial Thomas Ntawukuriryayo², Amelia
- 5 VanderZanden², Agnes Binagwaho², Lisa R. Hirschhorn⁵

6

- 7 *Both authors contributed equally to this paper
- 8 ^{*}Corresponding author: Alemayehu Amberbir, University of Global Health Equity, Institute of Global
- 9 Health Equity Research (IGHER), Kigali, Rwanda. <u>aamberbir@ughe.org/aleamberbir@gmail.com</u>

- ¹Division of Global Health Equity, Brigham and Women's Hospital, Boston, MA, USA
- 12 ² University of Global Health Equity, Kigali, Rwanda
- 13 ³MERQ Consultancy PLC, Arbegnoch Street, Addis Ababa, Ethiopia
- ⁴Minstry of Health, Addis Ababa, Ethiopia
- 15 ⁵Feinberg School of Medicine, Northwestern University, Chicago, IL, USA
- 16
- 17 Email address:
- 18 LD: <u>ldrown@bu.edu</u>
- 19 AA: <u>aleamberbir@gmail.com/aamberbir@ughe.org</u>
- 20 AMT: amteklu@mergconsultancy.com
- 21 MZ: <u>meseret.zelalem@moh.gov.et</u>
- 22 AT: <u>abraham.tariku@moh.gov.et</u>
- 23 YT: <u>yared.tadesse@moh.gov.et</u>
- 24 SG: <u>solomon.gebeyehu@moh.gov.et</u>

- 25 YS: <u>yirdachew.semu@moh.gov.et</u>
- 26 JTN: <u>tntawukuriryayo@ughe.org</u>
- 27 AV: <u>amyvdzd@gmail.com</u>
- 28 AB: <u>abinagwaho@ughe.org</u>
- 29 LRH: Lisa.Hirschhorn@Northwestern.edu
- 30

31 Abstract

- 32 Background
- 33 The Ethiopian government implemented a national community health program, the Health Extension
- 34 Program (HEP), to provide community-based health services to address persisting access-related
- 35 barriers to care using health extension workers (HEWs). We used implementation research to
- 36 understand how Ethiopia leveraged the HEP to widely implement evidence-based interventions (EBIs)
- 37 known to reduce under-5 mortality (U5M) and address health inequities.
- 38
- 39 Methods
- 40 This study was part of a six-country case study series using implementation research to understand how
- 41 countries implemented EBIs between 2000-2015. Our mixed-methods research was informed by a
- 42 hybrid implementation science framework using desk review of published and gray literature, analysis of
- 43 existing data sources, and 11 key informant interviews. We used implementation of pneumococcal
- 44 conjugate vaccine (PCV-10) and integrated community case management (iCCM) to illustrate Ethiopia's
- 45 ability to rapidly integrate interventions into existing systems at a national level through leveraging the
- 46 HEP and other implementation strategies and contextual factors which influenced implementation
- 47 outcomes.
- 48

49 Results

50	Ethiopia implemented numerous EBIs known to address leading causes of U5M, leveraging the HEP as a
51	platform for delivery to successfully introduce and scale new EBIs nationally. By 2014/15, estimated
52	coverage of three doses of PCV-10 was at 76%, with high acceptability (nearly 100%) of vaccines in the
53	community. Between 2000 and 2015, we found evidence of improved care-seeking; coverage of oral
54	rehydration solution for treatment of diarrhea, a service included in iCCM, doubled over this period.
55	HEWs made health services more accessible to rural and pastoralist communities, which account for
56	over 80% of the population, with previously low access, a contextual factor that had been a barrier to
57	high coverage of interventions.
58	
59	Conclusions
60	Leveraging the HEP as a platform for service delivery allowed Ethiopia to successfully introduce and
61	scale existing and new EBIs nationally, improving feasibility and reach of introduction and scale-up of
62	interventions. Additional efforts are required to reduce the equity gap in coverage of EBIs including PCV-
63	10 and iCCM among pastoralist and rural communities. As other countries continue to work towards
64	reducing U5M, Ethiopia's experience provides important lessons in effectively delivering key EBIs in the
65	presence of challenging contextual factors.
66	
67	Keywords: Ethiopia, child mortality, implementation research, health extension program
68	
69	Background
70	With a population of more than 112 million, Ethiopia is currently the second most populous country in
71	Africa. ¹ About 79% of its population resides in rural areas where communities are typically sparsely
72	distributed. ² Health inequities are reflected in notable differences in health outcomes across ethnic-

73	based regions and population groups. Under-5 mortality (U5M), an important area of focus in Ethiopia,
74	decreased from 166 per 1,000 live births in 2000 to 67 in 2016, an impressive decline of about 59%. ³
75	However, subnational U5M rates show that this progress was not uniform across the country's nine
76	regional states and two administrative states. In 2016, U5M rates still ranged widely from 39 per 1,000
77	live births in Addis Ababa to 125 per 1,000 in the largely pastoralist region of Afar. ³ There were also
78	differences between residence types, with U5M reported to be about 41% higher in rural areas of the
79	country compared with urban ones. ³ These inequities mirror differences in coverage of many key health
80	interventions and demonstrate that ensuring equitable access to health services for all is a major
81	challenge in this large and diverse country. ⁴
82	
83	In 1996, the Government of Ethiopia developed a 20-year plan under the Health Sector Development
84	Program (HSDP), which was divided into four series of 5-year plans (HSDP-I – IV). The assessment of
85	HSDP-I revealed that programs were not reaching the grassroots level, and called for mechanisms to
86	improve access. The Ministry of Health (MOH) of Ethiopia invested in expansion and strengthening of its
87	public health system to improve access to primary health care (PHC). ⁵ This health system features three
88	tiers – the primary, secondary, and tertiary levels (Figure 1). In rural areas, the primary level includes the
89	PHC unit, each of which consists of five health posts are under one health center, which report to one
90	primary hospital in each kebele (Ethiopia's lowest administrative level). This differs in rural areas, where
91	the primary level simply consists of one health center per woreda or district. The secondary and tertiary
92	levels consist of general and six specialized hospitals, respectively. ⁶
93	
94	In 2003/2004 the Health Extension Program (HEP) was started to improve coverage and it became part
95	of HSDP-II. ^{7,8} This program was designed to provide community-based health services and address
96	persisting barriers to care in rural areas. ⁷ Under the HEP, Ethiopia introduced a cadre of full-time,

97 salaried, and primarily female health extension workers (HEWs), selected by the communities they 98 serve. HEWs complete a one-year formal training after finishing high school, which prepares them to 99 offer an initial package of 16 services at the community level, both at a new facility type called the 100 health post and in homes.⁷ This broad package of services goes beyond the typical scope of community 101 health workers in many countries to include services such as vaccination. In subsequent years following 102 the HEP's introduction, its scope expanded to improve access to key curative health services, including 103 treatment of diseases like malaria, pneumonia, and diarrhea that represented major causes of death in 104 the country.⁷ By 2009/10, the government had trained and deployed 34,482 HEWs across all regions, 105 with HEW-to-population ratios varying widely by region.⁸ In addition it introduced part-time Health 106 Development Army volunteers in 2011 to support HEWs and assist in health promotion activities.⁹ 107 108 Implementation research includes the study of how strategies are chosen and used to adopt and 109 integrate evidence-based interventions (EBIs) into real-world settings. It further looks at the contextual 110 factors which serve as facilitators or barriers to improve individual outcomes and population health.¹⁰ 111 This methodology is of particular importance in improving and sharing lessons from low- and middle-112 income countries (LMICs) for more effective implementation and improved progress in health 113 outcomes.^{11,12}Existing literature has extensively described the role of the HEP in improving coverage of 114 health services through increased access at the community level. For example a systematic review by 115 Assefa et al.¹³ found that the program helped Ethiopia achieve major improvements in several key areas 116 such as communicable diseases, maternal and child health, sanitation and hygiene, community 117 knowledge, and health care seeking.¹³ Other studies have reported on the contribution of the HEP in 118 increasing access to and utilization of health services, particularly for maternal and child health.¹⁴⁻¹⁶ 119 However, much of the current literature on EBIs is focused on effectiveness and coverage and does not 120 explore what was done, what worked, and implementation strategies utilized.

1	2	1
1	_	т

122	This paper uses data collected as part of a multi-country implementation research case series to
123	understand successes in addressing amenable U5M deaths through implementation of health system-
124	delivered EBIs between 2000 and 2015. We used case study methodology to understand which
125	implementation strategies Ethiopia utilized alongside leveraging the HEP to implement U5M-targeted
126	health system-delivered EBIs and explore contextual factors that affected the success of the strategies in
127	achieving implementation outcomes. We use the implementation and role of the HEP in two EBIs, the
128	pneumococcal conjugate vaccine (PCV) and integrated community case management (iCCM), to provide
129	a deeper understanding of the processes and outcomes. The results provide transferable lessons for
130	other countries working to accelerate their U5M reduction efforts by leveraging community-based care
131	delivery while targeting inequity in EBI coverage.
132	
132 133	Methods
	Methods This study drew from the larger six-country case study series utilizing implementation research methods
133	
133 134	This study drew from the larger six-country case study series utilizing implementation research methods
133 134 135	This study drew from the larger six-country case study series utilizing implementation research methods to understand how countries implemented health-system delivered EBIs known to reduce amenable
133 134 135 136	This study drew from the larger six-country case study series utilizing implementation research methods to understand how countries implemented health-system delivered EBIs known to reduce amenable U5M. Details of the case study methods and our hybrid framework are reported elsewhere. ¹⁷ In brief,
133 134 135 136 137	This study drew from the larger six-country case study series utilizing implementation research methods to understand how countries implemented health-system delivered EBIs known to reduce amenable U5M. Details of the case study methods and our hybrid framework are reported elsewhere. ¹⁷ In brief, this mixed-methods implementation research was informed by a hybrid implementation science
133 134 135 136 137 138	This study drew from the larger six-country case study series utilizing implementation research methods to understand how countries implemented health-system delivered EBIs known to reduce amenable U5M. Details of the case study methods and our hybrid framework are reported elsewhere. ¹⁷ In brief, this mixed-methods implementation research was informed by a hybrid implementation science framework designed for the project to capture strategies, contextual factors, and implementation
133 134 135 136 137 138 139	This study drew from the larger six-country case study series utilizing implementation research methods to understand how countries implemented health-system delivered EBIs known to reduce amenable U5M. Details of the case study methods and our hybrid framework are reported elsewhere. ¹⁷ In brief, this mixed-methods implementation research was informed by a hybrid implementation science framework designed for the project to capture strategies, contextual factors, and implementation outcomes of EBI implementation for reducing U5M in LMICs (Figure 2). This framework included

143 Data Sources

144 Desk Review

145 The study team undertook a review of available sources including peer-reviewed and grey literature and

- program documents focusing on the rates and progress of U5M and implementation of the EBIs known
- to reduce amenable U5M in countries (supplement Table E1). Initial searches were performed through
- 148 MEDLINE (PubMed) and Google Scholar using the search terms "child mortality" or "under-5 mortality"
- and Ethiopia. Further searches included specific EBIs, causes of death, or contextual factors as search
- 150 terms (e.g. "insecticide-treated nets," "malaria," or "community health workers"). Initial desk research
- 151 was completed by the Strategic Analysis, Research, & Training (START) Center at the University of
- 152 Washington and the study team expanded on the review through an iterative process throughout the
- 153 case study as additional data sources or information gaps were identified.

154

155 We extracted existing data from sources including the Ethiopian Demographic and Health Survey (DHS,

156 2001-2016), the World Bank, and WHO/UNICEF to measure changes in EBI coverage, U5M, and trends in

health and development indicators related to U5M at the national and subnational levels between 2000and 2015.

159

160 Key Informant Interviews

161 The study team conducted 11 key informant interviews in Ethiopia reflecting a broad range of

162 experience and viewpoints. Key informants (KIs) were chosen based on the targeted EBIs and areas

163 where additional insight was needed from the desk review. We prioritized KIs who were able to provide

- 164 information on the EPIAS stages during the period of study. Potential KIs were approached by the in-
- 165 country principal investigator (AT) by telephone or email. Key informants included current and former
- 166 MOH employees responsible for high-level strategic direction of the ministry or specific disease or

167 intervention areas, implementing partners, and individuals from multilateral or donor organizations who 168 had managed partner-supported activities during the period of interest (2000-2015). We prioritized 169 individuals active in this work during the study period but were also able to capture some experiences 170 from the periods of 1995-1999 and 2017-2019. The interviews were conducted using a semi-structured 171 interview guide based on the hybrid framework. All interviews were conducted in English and led by the 172 project research associates or the in-country principal investigator, who were trained in gualitative 173 interviewing. Interviews were audio recorded and transcribed prior to analysis. 174 175 Data Analysis 176 We used a mixed-methods Quant-QUAL approach.¹⁸ Descriptive statistics were used for EBI coverage at 177 the national and subnational levels. We applied the framework to understand the implementation 178 strategies, contextual factors serving as facilitators and barriers at the local, national, and global levels, 179 and implementation outcomes from the literature. A priori codes for implementation strategies,

180 outcomes, and contextual factors which were adapted and expanded as emerging codes were identified.

181 The study team used the codes to analyze the transcripts and direct content analysis¹⁹ was used to

identify strategies, contextual factors, and implementation outcomes. Qualitative and quantitative data

183 were triangulated to link the strategies, contextual factors, implementation outcomes, and coverage,

and to emerge transferable lessons for other countries learning from EBI implementation in Ethiopia.

185

186 Results

187 Role of Health Extension Program

We found from the desk review and key informant interviews that for the majority of the targeted EBIs implemented in Ethiopia to reduce U5M the HEP was utilized as an important implementation strategy (Table 1). Ethiopia frequently leveraged the HEP as a platform for delivery of new services, with HEWs

191 playing an important role as key implementers. Service delivery by HEWs increased coverage of many 192 EBIs compared to implementation at health facilities alone. HEWs made health services more accessible 193 to rural and pastoralist communities that previously had low access to health facilities and services, a 194 contextual factor that served as a barrier to high coverage of health services and interventions. This 195 strategy of leveraging the HEP improved feasibility and reach of introduction and enabled scale up of 196 interventions in more resource-limited and rural settings in Ethiopia by using the strong, widespread 197 platform. Utilization of the HEP also helped Ethiopia ensure acceptability of new interventions since 198 service delivery involved HEWs already working in communities. The strategy of embedding new 199 interventions into the HEP additionally improved the sustainability of new interventions by building 200 upon an existing service delivery platform rather than relying on new, vertical ones. 201 202 In addition to direct service provision, HEP activities were designed to increase demand and uptake of 203 maternal and child health services based at health facilities. Strategies included regular household visits, 204 conducting community engagement and health promotion activities including sensitization to promote 205 facility-based delivery, an EBI with very low coverage historically. Nationally, the Women Development Army cadre of volunteers were introduced into the HEP in 2011 to enhance the HEP's ability to reach 206 207 households. They also helped strengthen HEP activities and improve utilization of services through demand generation activities and linking community members and HEWs.⁹ 208 209 210 We identified several other implementation strategies to introduce and scale up EBIs to reduce U5M. 211 The most common implementation strategies Ethiopia utilized (shown in Table 2 as used for PCV and 212 iCCM) included: national policy and development planning, leveraging and coordinating strong donor 213 and partner support, using data for evidence-based decision-making, and integration into or leveraging

214 of existing programs or platforms.

2	1	E
2	L	.5

216	The HEP's role in the implementation of two EBIs, PCV and iCCM, is further described below. These two
217	EBIs were introduced and successfully scaled to a national level during the study period to address major
218	causes of U5M and are discussed to illustrate the role of the HEP in implementation and delivery of
219	vaccines and curative care in Ethiopia.
220	
221	Pneumococcal Conjugate Vaccine
222	The PCV-10 vaccine was introduced in late 2011 to prevent severe forms of pneumococcal disease such
223	as pneumonia and meningitis that were previously estimated to account for up to 28% of all deaths
224	among children under 5 in Ethiopia. ²⁰ The work followed the implementation pathway of the EPIAS
225	framework (Table 2). Exploration was followed by an intensive preparation stage typical of new vaccines
226	in the country that included implementation strategies such as obtaining procurement support from
227	Gavi, the Vaccine Alliance. This was leveraged through a new Pneumococcal Advance Market
228	Commitment initiative (which served as a facilitating contextual factor by improving availability of funds
229	targeting the new vaccine), comprehensive cascade training of health workers, and adoption of training
230	manuals. During the preparation phase, HEWs also aided in implementation of community mobilization
231	and advocacy activities, important implementation strategies to create demand for these vaccines. ²¹ The
232	strategy of leveraging the HEP as a platform for service delivery allowed Ethiopia to successfully
233	implement and scale PCV-10, supported by these other strategies. In addition to mass vaccination
234	campaigns, a catch-up strategy to vaccinate all children under the age of 1 year was used, and the
235	vaccine was provided through routine, free vaccination services at health facilities, including by HEWs at
236	health posts. This provision of routine immunization services at health posts allowed new vaccines such
237	as PCV-10 and others (such as rotavirus and pentavalent vaccines) to quickly achieve widespread
238	implementation at a national scale and reach rural communities.

239

240	PCV was introduced throughout the country simultaneously and with high levels of general acceptability
241	of vaccines in the community, according to interviewees in a 2015 study. ²² By 2014/15, WHO/UNICEF
242	estimated coverage of all three doses of PCV-10 to be 76%. ²³ Despite rollout in all regions and
243	implementation strategies targeting national reach, geographic coverage of the vaccine was not
244	equitable, with large regional differences. ³ According to a key informant, these inequities reflected
245	barrier contextual factors in differences in health system strength and governance between the regions,
246	as well as presence of pastoralist populations in regions such as Afar and Somali. These two largely
247	pastoralist regions had the lowest coverage of three doses of PCV reported by the 2016 DHS – 23.6%
248	and 22.9%, respectively. ³ We found that other contextual factors such as limited vaccine and resource
249	availability were also hindering factors. Conversely, availability of donor resources, government
250	investment in health, ongoing health systems strengthening efforts, and data availability and use were
251	facilitating factors.
252	
252 253	Integrated Community Case Management of Newborn and Childhood Illness
	Integrated Community Case Management of Newborn and Childhood Illness Another important EBI introduced during the study period was community-delivered integrated
253	
253 254	Another important EBI introduced during the study period was community-delivered integrated
253 254 255	Another important EBI introduced during the study period was community-delivered integrated management of childhood illness (IMCI), or integrated community case management (iCCM). Ethiopia
253 254 255 256	Another important EBI introduced during the study period was community-delivered integrated management of childhood illness (IMCI), or integrated community case management (iCCM). Ethiopia previously introduced the facility-based IMCI program to address several leading causes of death in
253 254 255 256 257	Another important EBI introduced during the study period was community-delivered integrated management of childhood illness (IMCI), or integrated community case management (iCCM). Ethiopia previously introduced the facility-based IMCI program to address several leading causes of death in children under 5 in an integrated manner at health centers. However, the government found that access
253 254 255 256 257 258	Another important EBI introduced during the study period was community-delivered integrated management of childhood illness (IMCI), or integrated community case management (iCCM). Ethiopia previously introduced the facility-based IMCI program to address several leading causes of death in children under 5 in an integrated manner at health centers. However, the government found that access to curative child health services remained lower than expected after scale-up. In response, the MOH
253 254 255 256 257 258 259	Another important EBI introduced during the study period was community-delivered integrated management of childhood illness (IMCI), or integrated community case management (iCCM). Ethiopia previously introduced the facility-based IMCI program to address several leading causes of death in children under 5 in an integrated manner at health centers. However, the government found that access to curative child health services remained lower than expected after scale-up. In response, the MOH began adding selected curative services to the scope of existing HEWs for a more community-based

provide community-level management of malaria, diarrhea, pneumonia, malnutrition, and, later,
essential newborn care and management of common neonatal problems including neonatal sepsis at
health posts.

266 Similar to many other EBIs implemented in Ethiopia, the program utilized a strategy of phased 267 introduction after the pilot testing to improve feasibility of expansion given Ethiopia's geography, which 268 was an important barrier contextual factor. ICCM was first implemented at a small scale in two of 269 Ethiopia's nine regions and eventually scaled to the entire country. Four agrarian regions were initially 270 targeted (Amhara, Oromia, Southern Nations, Nationalities, and People's Region (SNNPR), and Tigray) 271 due to their greater population density and strength of HEP implementation compared with other 272 regions. It was later scaled up throughout the country, including in pastoralist regions after development 273 of a contextualized implementation guide for pastoralist areas. By 2014, iCCM was implemented by 274 almost 30,000 HEWs working at 14,500 health posts in eight regions, representing 86% of the country's 275 districts.²⁴ Notably, the program was not rolled out in the country's urban areas or two city

- administrations, Addis Ababa and Dire Dawa.
- 277

278 Though implementation of iCCM had a significant impact on geographic access to curative child health 279 services in rural areas of the country, we identified important challenges to the program that likely 280 limited coverage, and ultimately the program's benefits. One significant barrier contextual factor 281 affecting coverage of services was health-seeking behavior in many areas of the country. Home visits by 282 HEWs as part of iCCM enabled early identification of sick children and improved care-seeking behaviors; 283 care-seeking for children with ARI symptoms and diarrhea increased by 48% and 112% respectively from 284 2000 to 2016. ICCM introduced evidence-based management of common childhood illnesses at the 285 community level. However, uptake remained limited, with fewer than 50% of children under 5 with 286 acute respiratory infection symptoms or diarrhea taken to any health facility, including a health post

287 manned by HEWs, in 2016.³ The 2014 Ethiopia Service Provision Assessment Plus cross-sectional survey 288 identified additional capacity issues at health posts affecting provision of iCCM.²⁵ While availability of 289 curative services for children under 5 was very high at health posts, overall quality of care and 290 adherence to iCCM guidelines was found to be poor. Treatment may have been affected by weak supply 291 chain with low availability of essential medicines required for iCCM services - zinc for treatment of 292 diarrhea and antibiotics were both available in fewer than half of health posts assessed.²⁶ In response to 293 stock outs of essential medicines, the program later adapted its supply chain management to use a 294 "pull" supply chain system, or integration into the Integrated Pharmaceutical Logistic System (IPLS), that 295 improved access to drugs at the health post level. According to a key informant, "this adaptation 296 minimized drug wastage, improved access to drugs at the health post level, and improved equity." 297 298 Despite these challenges, we found evidence of improved care-seeking and coverage and equity of 299 treatment of the conditions by the iCCM program addressed following implementation. While overall 300 coverage increased across groups, some inequities remained. Though these services were offered for 301 free at the health post and health center level, mitigating some financial barriers to care, children in the 302 highest wealth quintile with diarrhea were more likely to be taken to a health facility (61%) than those in 303 the lowest and second quintiles (40%) (Table 3b). Oral rehydration solution (ORS) for treatment of 304 diarrhea, a service included in iCCM, doubled over the same period. A notable increase in coverage of 305 ORS in rural areas (Table 3b) reflected overall improvement in equity. ORS use increased in all regions 306 except Somali, where coverage declined. Despite improvement in most regions, regional differences in 307 coverage persisted, ranging from 23.9% in Oromia to 52.5% in Benishangul-Gumuz in 2016 (Table 3b).³ 308

309 Implementation Strategies and Contextual Factors

310 Ethiopia's successful introduction and national scale-up of key EBIs to reduce U5M utilized various 311 implementation strategies. One commonly used strategy was leveraging existing programs such as the 312 HEP to implement new EBIs, an approach that improved feasibility, reach, and sustainability of new EBIs 313 given the country's limited resources and geography. Alongside this approach, Ethiopia used several 314 other implementation strategies, including using data for evidence-based decision-making, leveraging 315 donor and partner resources, introducing EBIs via a phased approach, and national policy and 316 development planning. Implementation was also impacted by cross-cutting contextual factors that 317 served as facilitators and barriers. In Ethiopia, we found the presence of a strong community health 318 system, other health systems strengthening efforts, data availability and use, and availability of donor 319 and implementing partner resources were contextual factors that facilitated U5M reduction efforts. We 320 found that, meanwhile, other contextual factors such as geography, supply chain issues, and low 321 utilization of health services served as barriers. For many EBIs, pastoralist culture was a hindering factor 322 affecting coverage in regions including Afar, where the majority of the population is pastoralist and U5M 323 rates are some of the highest in the country. 324 325 Discussion 326 We found that most of the EBIs implemented in Ethiopia to reduce U5M between 2000 and 2015 327 leveraged the HEP as an implementation strategy, using the program as a platform for delivery of new 328 services. Ethiopia also used a number of other strategies to successfully implement and scale up many of 329 the existing and new EBIs, although gaps remained in coverage and in fidelity. 330 331 Prior studies have reported on the contribution of the HEP in increasing access and uptake of health services, including maternal and child health.¹³⁻¹⁶ They have also found that the program helped Ethiopia 332

achieve improvements in areas such as maternal and child health, communicable diseases, and

334	sanitation and hygiene. ¹³ The contributions of this paper allow us to better understand some of the
335	mechanisms through which this strategy worked and other implementation strategies that were used
336	alongside the HEP to implement EBIs and contextual factors that affected their success. For example,
337	implementation strategies such as use of data for evidence-based decision-making and leveraging donor
338	and partner resources were beneficial in introducing and scaling up interventions. Implementation of
339	PCV and iCCM were impacted, however, by contextual factors such as geography, supply chain
340	challenges, and care-seeking behavior.
341	
342	Similar to our findings on iCCM, a study on the assessment of success and challenges of HEP in Ethiopia
343	between 2003 to 2018 found readiness and availability of services including staffing, equipment, and
344	adequate supplies at the health post level where the HEP operates and service utilization were key
345	barriers for the successful implementation various EBIs by HEWs. ¹³
346	
347	Literature on CHW programs in other LMICs is abundant. As in Ethiopia, CHW programs in countries
348	including Brazil, Nepal, and Iran have increased access to health services in rural areas and contributed
349	to improved outcomes in these areas. ²⁷⁻³⁰ CHW programs often share the HEP's challenges, such as
350	those related to supply chain in Zambia and Pakistan or community care-seeking preferences in India. ³⁰⁻
351	³² Literature shows comparative strengths of the HEP that have likely contributed to the program's
352	success. For example, Accredited Social Health Activists (ASHAs) in India conduct activities like that of
353	HEWs but are considered part-time volunteers. While HEWs are full time and salaried, ASHAs are
354	reported to be dissatisfied with remuneration as they are only paid for a select few interventions in their

- 355 wide scope.³² CHW training in some countries such as Pakistan and Zimbabwe has been reported to be
- inadequate, though this is a strength in Ethiopia where HEWs receive more than a year of pre-service
- 357 training.^{31,33}

Э	E	ο
Э	Э	ο

359	Ethiopia provides a valuable example for other low-resource settings in its utilization of a community
360	health program to improve access to both preventive and curative EBIs. Some countries have not yet
361	adopted a similar approach of utilizing CHWs to provide very decentralized and comprehensive services
362	at the community level. Ethiopia's implementation strategies demonstrate the importance of building
363	upon existing, widespread programs to introduce new EBIs more feasibly at a large scale or to further
364	expand access and reach of existing ones. It has been well documented that the HEP enabled Ethiopia to
365	improve critical health outcomes in areas of maternal and child health, communicable diseases, hygiene
366	and sanitation, knowledge, and increasing health care-seeking behavior. ¹³
367	
368	The experience of Ethiopia also demonstrates the importance of efforts to adapt strategies or introduce
369	new ones to encourage uptake and ensure equity of coverage of services offered at the community level
370	reflecting subnational variability in geography, culture, and other contextual factors. Establishment and
371	expansion of the HEP was a key strategy to improve access to health services at the community level,
372	particularly in Ethiopia's vast rural and pastoralist areas with historically low access to health facilities.
373	There is also evidence of pro-poor public spending on health in Ethiopia which supported the
374	implementation of EBIs by the HEP. ¹³ The Ethiopian government allocated nearly 60% of health
375	expenditures at health centers which supports the work of the HEP. ³⁴
376	
377	The challenges we identified in implementation were similar to contextual barriers described elsewhere.
378	A systematic review of the HEP similarly highlighted the role of the HEP in improving maternal and child
379	health services at the health center and community levels. ¹³ However, remaining challenges include
380	capacity of health posts related to supplies, variation in performance of HEWs across geography, work

381 overload, and contextual factors related to the wider health system issues.¹³ For facility-based services,

382 HEWs played a role in promoting care-seeking. A similar role was adopted by Health Development Army 383 volunteers in 2011 as an adaptation to the HEP. Since uptake may be related to perceived quality of 384 community-level care, ensuring high quality of care within community health programs should be a 385 priority for countries leveraging them. Ethiopia used a system of supportive supervision during 386 implementation of many EBIs to improve fidelity, a strategy that may be valuable in many settings. 387 However, guality of care remains an area for improvement that became a priority area for the national 388 Health Sector Transformation Plan.³⁵ Coverage of many EBIs, even ones such as ORS with expanded 389 community-level access during the study period, still varies greatly by region, residence type, and wealth 390 quintile in Ethiopia. This is an ongoing challenge that other countries are likely to face and should 391 consider during planning and preparation of implementation. 392 393 Our study must be interpreted in light of its limitations. This case study is limited by the fact that publicly 394 available data, reports, and publications often do not describe the implementation outcomes of interest 395 at a subnational level, and data often are either reported at a national level or for a specific subnational 396 population. This was a retrospective study that relied on recall for critical qualitative components, with 397 the corresponding risk of recall bias. 398 399 Conclusions 400 As LMICs work towards further reducing child mortality, existing community health programs represent 401 a valuable opportunity for introduction and expansion of new EBIs. Ethiopia utilized a strong, 402 widespread community health program, the Health Extension Program, to implement new EBIs, 403 including the pneumococcal vaccine and integrated community case management. Leveraging the HEP 404 as a platform for service delivery allowed Ethiopia to successfully introduce and scale new and existing 405 EBIs nationally. Further effort is required to reduce the equity gap in coverage of EBIs among pastoralist

- 406 and rural communities. Ethiopia's work in utilizing the HEP alongside other implementation strategies to
- 407 effectively deliver key EBIs in the presence of potentially challenging contextual factors provides
- 408 important lessons for other countries aiming to reduce under-5 mortality.
- 409
- 410
- 411 Declarations
- 412 Ethics approval and consent to participate
- 413 The study was reviewed by the Institutional Review Board in Ethiopia (Approval number PM23/281). All
- 414 KIs provided informed consent before interviews were conducted. The overall project was also reviewed
- 415 by the Rwanda National Ethics Committee and Northwestern University and determined to be non-
- 416 human-subjects research.
- 417
- 418 Consent for publication
- 419 Not applicable
- 420
- 421 Data availability
- 422 The datasets used and/or analyzed during the current study are available from the corresponding author
- 423 on reasonable request.
- 424
- 425 *Competing interests*
- 426 The authors declare that they have no competing interests.
- 427
- 428 Funding

- 429 This work was completed as part of a larger case study series funded by the Bill & Melinda Gates
- 430 Foundation and Gates Ventures. These funding bodies were not directly involved in the development of
- 431 this manuscript.
- 432
- 433 Authors' contributions
- 434 LD, AMT, AB, and LRH made substantial contributions to the design of this work.
- 435 LD, AA, JTN, AMT, AB, and LRH contributed to the data analysis.
- 436 LD, AA, AMT, MZ, AT, YT, SG, YS, JTN, AV, AB, and LRH interpreted the results to form the manuscript.
- 437 LD, AA, AMT, MZ, AT, YT, SG, YS, JTN, AV, AB, and LRH contributed to writing and revision of the
- 438 manuscript. All authors have approved the final version.
- 439
- 440 Acknowledgements
- 441 We would like to acknowledge and thank the key informants and other stakeholders in Ethiopia who
- 442 provided essential information, historical perspectives and narratives, and feedback on our findings,
- 443 ensuring we captured accurate reflection possible on Ethiopia's journey to reducing under-5 mortality.
- 444
- 445 **References**
- 446 1. Bank W. Urban population (% of total population) Ethiopia. 2018.
- 447 <u>https://data.worldbank.org/indicator/SP.URB.TOTL.IN.ZS?locations=ET</u>. Accessed 26 Apr 2021.
- 448 2. Bank. W. Rural population (% of total population) Ethiopia.
- 449 <u>https://data.worldbank.org/indicator/SP.RUR.TOTL.ZS?locations=ET</u>. Accessed 26 Apr 2021. 2018.
- 450 3. USAID. STATcompiler. <u>https://www.statcompiler.com/en/</u>. Accessed 24 Mar2021.
- 451 4. Faye CM, Wehrmeister FC, Melesse DY, et al. Large and persistent subnational inequalities in
- reproductive, maternal, newborn and child health intervention coverage in sub-Saharan Africa. *BMJ Global Health*2020; 5(1): e002232.
- Teshome SB, Hoebink P. Aid, ownership, and coordination in the health sector in Ethiopia. *Development Studies Research* 2018; 5(sup1): S40-S55.
- 456 6. Annis E, Ratcliffe H. Ethiopia. Primary Health Care Performance Initiative.
- 457 https://improvingphc.org/ethiopia. Accessed 9 Sept 2022.
- 458 7. Admassu M CN, Hailu L, Jones T, Muther K, Panjabi R, Price M. Community Health Workers in Ethiopia.

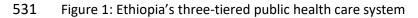
459 Exemplars in Global Health. 2020; Retrieved from https://www.exemplars.health/topics/community-health-
 460 workers/ethiopia.

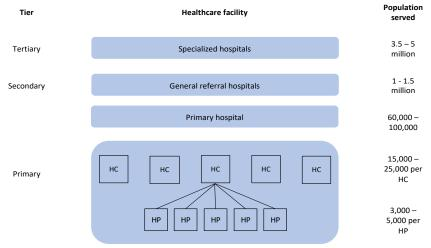
B. Damtew ZA CC, Moges AS. The Health Extension Program of Ethiopia: Strengthening the community
 health system. Harvard Health Policy Review. 2016; Retrieved from

463	http://www.hhpropling.org/orticles/2016/12/17/the health outproion program of athicanic
465	 <u>http://www.hhpronline.org/articles/2016/12/17/the-health-extension-program-of-ethiopia</u>. Wang H, Tesfaye R, Ramana GNV, Chekagn CT. Ethiopia Health Extension Program: An Institutionalized
465	Community Approach for Universal Health Coverage; 2016.
466	10. United States Department of Health and Human Services. Dissemination and Implementation Research in
467	Health (R03) [Internet]. Available from: <u>https://grants.nih.gov/grants/guide/pa-files/par-13-056.html</u>
468	reactin (105) [internet]. Available from: <u>inteps.//grants.inn.gov/grants/guide/pa-incs/pai-15-050.ittin</u>
469	11. Alonge O, Rodriguez DC, Brandes N, Geng E, Reveiz L, Peters DH. How is implementation research applied
470	to advance health in low-income and middle-income countries? <i>BMJ Global Health</i> 2019; 4 (2): e001257.
471	12. Gimbel S, Mwanza M, Nisingizwe MP, Michel C, Hirschhorn L, Collaborative APP. Improving data quality
472	across 3 sub-Saharan African countries using the Consolidated Framework for Implementation Research (CFIR):
473	results from the African Health Initiative. BMC Health Serv Res 2017; 17 (Suppl 3): 828
474	13. Assefa Y, Gelaw YA, Hill PS, Taye BW, Van Damme W. Community health extension program of Ethiopia,
475	2003-2018: successes and challenges toward universal coverage for primary healthcare services. <i>Global Health</i>
476	2019; 15 (1): 24.
477	14. Admassie A, Abebaw D, Woldemichael AD. Impact evaluation of the Ethiopian Health Services Extension
478	Programme. Journal of Development Effectiveness 2009; 1(4): 430-49.
479	15. Yitayal M, Berhane Y, Worku A, Kebede Y. The community-based Health Extension Program significantly
480	improved contraceptive utilization in West Gojjam Zone, Ethiopia. J Multidiscip Healthc 2014; 7: 201-8.
481	16. Medhanyie A, Spigt M, Kifle Y, et al. The role of health extension workers in improving utilization of
482	maternal health services in rural areas in Ethiopia: a cross sectional study. BMC Health Serv Res 2012; 12(1): 352.
483	17. Hirschhorn LR, Frisch M, Ntawukuriryayo JT, et al. Development and application of a hybrid
484	implementation research framework to understand success in reducing under-5 mortality in Rwanda. Gates Open
485	Res 2021; 5 : 72.
486	18. Aarons GA, Hurlburt M, Horwitz SM. Advancing a conceptual model of evidence-based practice
487	implementation in public service sectors. Adm Policy Ment Health 2011; 38 (1): 4-23.
488	19. Hsieh HF, Shannon SE. Three approaches to qualitative content analysis. <i>Qual Health Res</i> 2005; 15 (9):
489 490	1277-88.
490	20. MOH. Introducing pneumococcal conjugate vaccine in Ethiopia. Training Manual for Health Workers. Ministry of Health, Ethiopia. <u>https://www.medbox.org/countries/introducing-pneumococcal-conjugatevaccine-in-</u>
492	ethiopia-training-manual-for-health-workers/preview. 2011; Accessed 29 May 2021.
493	21. GAVI. Proposal for NVS-Pneumo support: Ethiopia. Global Alliance for Vaccines and Immunization.
494	https://www.gavi.org/news/document-library/proposal-nvs-pneumo-support-ethiopia. Accessed 5 Jan 2020.
495	22. Molla M, Burchett H, Mounier-Jack S, Belete H, Kitaw Y. New vaccine adoption and decision making in
496	Ethiopia: Qualitative study of national decision-making processes for the introduction of PCV 10. <i>The Ethiopian</i>
497	Journal of Health Development 2017; 29 (1).
498	23. Ethiopia: WHO and UNICEF estimates of immunization coverage. WHO/UNICEF. 2019.
499	https://www.who.int/immunization/monitoring_surveillance/data/eth.pdf. Accessed 3 Mar 2022.
500	24. Integrated Community Case Management- iCCM/ Story in Ethiopia. In: Evidence Review Symposium.
501	Accra, Ghana; 2014. https://www.childhealthtaskforce.org/sites/default/files/2019-07/iCCM Symposium
502	presentation_iCCM in Ethiopia%28MOH Ethiopia%2C 2014%29.pdf. Accessed 5 Jan 2020.
503	25. EPHI, MOH, ICF International. Ethiopia Service Provision Assessment (SPA) Plus Survey. Addis Ababa,
504	Ethiopia; Rockville, Maryland, USA; 2014. <u>https://www.ephi.gov.et/images/pictures/FINAL</u> draft SPA+REPORT
505	survey tools adjusted – Dec 24 2015.pdf. Accessed 20 Nov 2019.
506	26. Chandani Y, Andersson S, Heaton A, et al. Making products available among community health workers:
507	Evidence for improving community health supply chains from Ethiopia, Malawi, and Rwanda. Journal of global
508	health 2014; 4 (2): 020405
509	27. Rocha R, Soares RR. Evaluating the Impact of Community-Based Health Interventions: Evidence from
510	Brazil's Family Health Program. Health Econ. 2010; doi: 10.1002/hec.1607.
511	28. Pratap N. Technical consultation on the role of community based providers in improving maternal and
512	neonatal health. Community Health Workers Meeting; 2012; Amsterdam, Netherlands.
513	29. Mehryar AH, Aghajanian A, Ahmad-Nia S, Mirzae M, Naghavi M. Primary health care system, narrowing of
514 515	rural-urban gap in health indicators, and rural poverty reduction: the experience of Iran. XXV General Population Conference of the International Union for the Scientific Study of Population; 2005; Tours, France.
712	conference of the international onion for the scientific study of Population, 2003, Tours, Flance.


- 516 30. Worku Y, Shelley KD, Clinton Health Access Initiative. Community Health Assistant Process Evaluation.
- 517 Lusaka, Zambia; 2013.
- 518 31. Global Health Workforce Alliance. Pakistan. 2012. Available at:
- 519 http://www.who.int/workforcealliance/countries/pak/en/index.html. Accessed 18 Aug 2021.

- Paper No. 1. Mumbai, India: Columbia Global Centers, South Asia, Columbia University; 2011.
- 522 Zimbabwe MOHCW. The Zimbabwe Health Sector Investment Case (2010-2012): Accelerating Progress 33. 523 towards the Millennium Development Goals. Harare, Zimbabwe; 2010. Available at:
- 524 http://www.unicef.org/esaro/Health Investment Case Report1.pdf.
- 525 Hailu A, Gebreyes R, Norheim OF. Equity in public health spending in Ethiopia: a benefit incidence 34.
- 526 analysis. *Health Policy and Planning* 2021; **36**(Supplement 1): i4-i13.
- 527 35. Federal Democratic Republic of Ethiopia. Health Sector Transformation Plan 2015/16 – 2019/2020. Addis 528 Ababa: Ministry of Health; 2015.
- 529
- 530





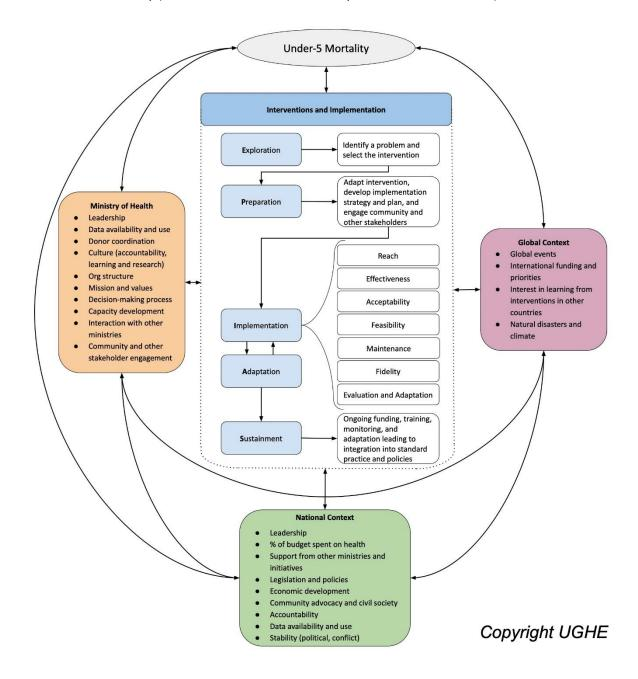
HC = health center, HP = health post



⁵²⁰ 32. Bajpai N, Dholakia RH. Improving the Performance of Accredited Social Health Activists in India: Working 521

539 Figure 2: Implementation research framework for understanding evidence-based interventions to

- 540 reduce under-5 mortality (Hirschhorn, L. R., et al, Gates Open Research, 2021;5,72)
- 541



Area of focus	Evidence-based intervention	Health Extension Program utilized
	Facility-based integrated management of childhood illness (FB-IMCI)	х
	Integrated community case management (iCCM)	х
	Oral rehydration solution (ORS) and zinc	x
Pneumonia	Rotavirus vaccination	X
Diarrhea Malaria	Pneumococcal vaccination	x
Malaria	Haemophilus influenzae type B vaccination	x
	Insecticide-treated nets	x
	Indoor residual spraying	x
	Measles vaccination	х
Other vaccine-preventable diseases	Meningococcal vaccination	х
	Prevention of mother-to-child transmission of HIV	х
Human immunodeficiency virus (HIV)	Early infant diagnosis and treatment of HIV	Х
Nutwitien	Management of severe acute malnutrition	х
Nutrition	Vitamin A supplementation	Х
	Improving access to antenatal care	X
	Management of pregnancy-associated hypertensive disorders	
	Maternal tetanus vaccination	
	Facility-based delivery and skilled birth attendance	х
	Basic and comprehensive obstetric and newborn care	
	Caesarean section	
	Clean delivery practice	х
Neonatal period	Corticosteroids for preterm labor	
	Active management of delivery	
	Neonatal resuscitation	
	Neonatal intensive care units	
	Kangaroo mother care	
	Management of neonatal sepsis	Х
	Post-partum visits	Х

Table 1: List of Evidence-Based Interventions Studied and Use of Health Extension Program

Evidence- based intervention	Contextual factors	Implementation strategies utilized	Role of Health Extension Program (HEP)
Pneumococcal conjugate vaccine	 Donor resources (+) Investment in health (+) Strong community health system (+) Ongoing health systems strengthening efforts (+) Data availability and use (+) Geography and inequity of coverage across regions (-) Limited vaccine and resource availability (-) 	 Data use for decision-making and local data generation Government co-financing Stakeholder engagement Community engagement and social mobilization activities Introduction via phased approach prioritizing high-risk areas Utilization of donor and partner resources Systems assessment and strengthening Adaptation for local context Training and supportive supervision (cascaded) Mass vaccination campaigns with follow-up campaigns every five years Integration into routine vaccine schedule Translation of advocacy, communication, and educational materials into local languages 	 Vaccine provided by HEWs at health posts as part of routine vaccination Implementation of community engagement and social mobilization activities in communities
Integrated community case management (iCCM)	 Effective national leadership and control (+) Donor and implementing partner resources (+) Strong community health system (+) Data availability and use (+) Geography and inequity of coverage across regions (-) Low utilization of health services (-) Supply chain (-) 	 Integration into existing program Leveraging and coordination of donor and partner support Data use for decision-making National policy and development planning Utilization of supportive supervision Adaptive management Monitoring and evaluation Decentralization and standardization of training curriculum within existing HEW training program Quality improvement activities Adaptation to include major causes of death and meet needs of neonatal mortality Initial introduction in four regions 	 iCCM implemented within existing HEP Care delivery by HEWs at health posts iCCM integrated into preservice training for HEWs Use of health development army volunteers to generate demand for iCCM services and link community members with HEWs for care

 Table 2: Selected Contextual Factors, Implementation Strategies, and Role of Health Extension Program

(+) = facilitator, (-) = barrier; HEW = health extension worker

Intervention	Addis Ababa		Afar		Amhara		Ben Gumuz		Dire Dawa		Gambella		Harari		Oromia		Somali		SNP	IPR	PR Tigray		National	
	2000	2016	2000	2016	2000	2016	2000	2016	2000	2016	2000	2016	2000	2016	2000	2016	2000	2016	2000	2016	2000	2016	2000	2016
U5 with ARI symptoms taken to facility (%)	58 .4		21. 9	53. 1	11. 5	28. 1	28. 0		33. 1		41. 3	•	40. 5		16. 6	3 0. 2	49. 4		15. 4	45. 4	12. 3	36. 7	21. 3	31. 6
U5 with diarrhea taken to facility (%)	31 .1	54. 4	15. 4	58. 9	10. 8	41. 0	25. 2	64. 7	25. 9	66. 4	31. 4	65. 4	29. 9	61. 5	12. 5	4 5. 9	42. 3	45. 5	13. 2	50. 5	17. 1	52. 6	21. 1	44. 8
ORS for diarrhea treatment (%)	40 .1	49. 1	23. 6	35. 8	9.0	24. 1	13. 4	52. 5	25. 9	50. 6	32. 6	43. 3	26. 2	44. 3	12. 9	2 3. 9	50. 5	46. 2	13. 0	34. 3	15. 3	43. 5	13. 1	19. 5

Table 3a: Coverage of Integrated Community Case Management (iCCM) Interventions by Region

ARI = acute respiratory infection, ORS = oral rehydration solution, U5 = under-5

Interventi on			S	ex					Resid	ence		Wealth Quintile						
		Male		Female			Urban				Rural			Lowes	t		t	
	2000	2016	% change	2000	2016	% change	2000	2016	% change	2000	2016	% change	2000	2016	% change	2000	2016	% change
U5 with ARI symptoms taken to facility or provider (%)	22.3	34.1.	+54.3	20.2	29.1	+44.1	48.1	64.4	+33.9	19.3	29.2	+51.3	11.5	25.0	+117.4	39.3	44.2	+12.5
U5 with diarrhea taken to facility (%)	23.6	41.5	+75.8	18.4	48.4	+163.0	48.4	60.9	+25.8	18.9	42.9	+127.0	22.1	40.1	+81.4	39.2	61.1	+55.9

ORS for diarrhea treatment	13.3	30.2	+127.1	12.8	28.8	+125.0	47.3	40.5	-14.4	10.3	28.3	+174.8	8.2	26.7	+225.6	33.2	41.4	+24.7
(%)																		

ARI = acute respiratory infection, ORS = oral rehydration solution, U5 = under-5